

S.J.S. ENTERPRISES LIMITED

Our Company was originally incorporated as a partnership firm in the name of "SJS Enterprises" pursuant to a deed of partnership dated June 10, 1987. Subsequently, pursuant to a deed of co-partnery dated March 25, 2005 and a certificate of incorporation dated June 21, 2005 issued by the RoC, SJS Enterprises was registered as a private limited company under the Companies Act, 1956 under Part IX of the Companies Act, 1956 in the name of "SJS. Enterprises Private Limited". Subsequently, our Company was converted into a public limited company, as approved by our Shareholders pursuant to a resolution dated April 28, 2021 and a fresh certificate of incorporation dated June 4, 2021 was issued by the RoC, consequent upon conversion, recording the change in the name of our Company, see "History and Certain Corporate Matters" on page 146.

Registered and Corporate Office: Sy No 28/P16 of Agra Village and Sy No 85/P6 of B.M Kaval Village, Kengeri Hobli, Bangalore 560 082, Kamataka, India Contact Person: Thabraz Hushain W., Company Secretary and Compliance Officer; Tel: +91 80 6194 0777

E-mail: compliance@sjsindia.com; Website: www.sjsindia.com
Corporate Identity Number: U51909KA2005PLC036601

OUR PROMOTERS: EVERGRAPH HOLDINGS PTE, LTD, AND K.A. JOSEPH

INITIAL PUBLIC OFFER OF UP TO [*] EQUITY SHARES OF FACE VALUE OF **(10 EACH, "EQUITY SHARES") OF S.J.S. ENTERPRISES LIMITED ("COMPANY") FOR CASH AT A PRICE OF **(1) PPER EQUITY SHARE THROUGH AN OFFER FOR SALE "OF UP TO [*] EQUITY SHARES AGGREGATING UP TO **(8,000.00 MILLION ("OFFER" OR "OFFER FOR SALE") BY THE SELLING SHAREHOLDERS, COMPRISING OF UP TO [*] EQUITY SHARES AGGREGATING UP TO **(6,880.00 MILLION BY EVERGRAPH HOLDINGS PTE, LTD, AND UP TO [*] EQUITY SHARES AGGREGATING UP TO **(6,880.00 MILLION BY EVERGRAPH HOLDINGS PTE, LTD, AND UP TO [*] EQUITY SHARES AGGREGATING UP TO **(6,880.00 MILLION BY EVERGRAPH HOLDINGS PTE, LTD, AND UP TO [*] EQUITY SHARES AGGREGATING UP TO **(7,800.00 MILLION BY EVERGRAPH HOLDINGS PTE, LTD, AND UP TO [*] EQUITY SHARES AGGREGATING UP TO **(7,800.00 MILLION BY EVERGRAPH HOLDINGS PTE, LTD, AND UP TO [*] EQUITY SHARES AGGREGATING UP TO **(7,800.00 MILLION BY EVERGRAPH HOLDINGS PTE, LTD, AND UP TO [*] EQUITY SHARES AGGREGATING UP TO **(7,800.00 MILLION BY EVERGRAPH HOLDINGS PTE, LTD, AND UP TO [*] EQUITY SHARES AGGREGATING UP TO **(7,800.00 MILLION BY EVERGRAPH HOLDINGS PTE, LTD, AND UP TO [*] EQUITY SHARES AGGREGATING UP TO **(7,800.00 MILLION BY EVERGRAPH HOLDINGS PTE, LTD, AND UP TO [*] EQUITY SHARES AGGREGATING UP TO **(7,800.00 MILLION BY EVERGRAPH HOLDINGS PTE, LTD, AND UP TO [*] EQUITY SHARES AGGREGATING UP TO **(7,800.00 MILLION BY EVERGRAPH HOLDINGS PTE, LTD, AND UP TO [*] EQUITY SHARES AGGREGATING UP TO **(7,800.00 MILLION BY EVERGRAPH HOLDINGS PTE, LTD, AND UP TO [*] EQUITY SHARES AGGREGATING UP TO **(7,800.00 MILLION BY EVERGRAPH HOLDINGS PTE, LTD, AND UP TO [*] EQUITY SHARES AGGREGATING UP TO **(7,800.00 MILLION BY EVERGRAPH HOLDINGS PTE, LTD, AND UP TO [*] EQUITY SHARES AGGREGATING UP TO **(8,800.00 MILLION BY EVERGRAPH HOLDINGS PTE, LTD, AND UP TO [*] EQUITY SHARES AGGREGATING UP TO **(8,800.00 MILLION BY EVERGRAPH HOLDINGS PTE, LTD, AND UP TO [*] EQUITY SHARES AGGREGATING UP TO **(8,800.00 MILLION BY EVER

In case of any revision in the Price Band, the Bid/Offer Period will be extended by at least three additional Working Days after such revision in the Price Band, subject to the Bid/Offer Period not exceeding 10 Working Days. In cases of force majeure, banking strike or similar circumstances, our Company may, in consultation with the BRLMs, for reasons to be recorded in writing, extend the Bid/Offer Period for a minimum of three Working Days, subject to the Bid/Offer Period not exceeding 10 Working Days. Any revision in the Price Band and the revised Bid/Offer Period, if applicable, shall be widely disseminated by notification to the Stock Exchanges, by issuing a public notice, and also by indicating the change on the respective websites of the Book Running Lead Managers and at the terminals of the Syndicate Members and by intimation to the Designated Intermediaries and the Sponsor Bank, as applicable

The Offer is being made through the Book Building Process, in terms of Rule 19(2)(b) of the Securities Contracts (Regulation) Rules, 1957, as amended ("SCRR") read with Regulation 31 of the SEBI ICDR Regulations and in compliance with Regulation 6(1) of the SEBI ICDR Regulations and through the Book Building Process, wherein not more than 50% of the Offer shall be allocated on a proportionate basis to Qualified Institutional Buyers ("QIBs", the "QIB Portion"), provided that our Company and the Selling Shareholders may, in consultation with the Book Running Lead Managers, allocate up to 60% of the QIB Portion to Anchor Investors on a discretionary basis in accordance with the SEBI ICDR Regulations ("Anchor Investor Portion"), of which one-third shall be reserved for domestic Mutual Funds, subject to valid Bids being received from domestic Mutual Funds at or above the Anchor Investor Allocation Price. In the event of under-subscription, or non-allocation in the Anchor Investor Portion, the balance Equity Shares shall be added to the Net QIB Portion shall be available for allocation on a proportionate basis only to Mutual Funds, and the remainder of the Net QIB Portion shall be available for allocation on a proportionate basis to all QIB Bidders, including Mutual Funds is less than 35% of the QIB Portion, the balance Equity Shares shall be available for allocation in the Mutual Fund Portion will be added to the remaining QIB Portion for proportionate allocation to QIBs. Further, not less than 15% of the Offer shall be available for allocation to a proportionate basis to Non-Institutional Bidders ("RIBs") in accordance with the SEBI ICDR Regulations, subject to valid Bids being received from them at or above the Offer Price. All potential Bidders ("RIBs") in accordance with the SEBI ICDR Regulations, as the case may be, to the extent of respective Bid Amounts. Anchor Investors are not permitted to participate in the Offer through the ASBA process. For details, see "Offer Procedure" on page 304.

RISKS IN RELATION TO THE FIRST OFFER

This being the first public issue of Equity Shares of our Company, there has been no formal market for the Equity Shares of our Company. The face value of the Equity Shares is ₹10. The Floor Price, Cap Price and Offer Price as determined and justified by our Company and the Selling Shareholder in consultation with the Book Running Lead Managers, in accordance with the SEBI ICDR Regulations should not be considered to be indicative of the market price of the Equity Shares after the Equity Shares are listed. No assurance can be given regarding an active or sustained trading in the Equity Shares nor regarding the price at which the Equity Shares will be traded after listing

GENERAL RISK

Investments in equity and equity-related securities involve a degree of risk and investors should not invest any funds in the Offer unless they can afford to take the risk of losing their entire investment. Investors are advised to read the risk factors carefully before taking an investment decision in the Offer. For taking an investment decision, investors must rely on their own examination of our Company and the Offer, including the risks involved. The Equity Shares in the Offer have not been recommended or approved by the Securities and Exchange Board of India ("SEBI"), nor does SEBI guarantee the accuracy or adequacy of the contents of this Draft Red Herring Prospectus. Specific attention of the investors is invited to "Risk Factors" on page 14.

Our Company, having made all reasonable inquiries, accepts responsibility for and confirms that this Draft Red Herring Prospectus contains all information with regard to our Company and the Offer, which is material in the context of the Offer, that the information contained in this Draft Red Herring Prospectus is true and correct in all material aspects and is not misleading in any material respect, that the opinions and intentions expressed herein are honestly held and that there are no other facts, the omission or inclusion of which makes this Draft Red Herring Prospectus as a whole or any of such information or the expression of any such opinions or intentions misleading in any material respect. Eurother, each Selling Shareholder in this Draft Red Herring Prospectus solely in relation to itself and the respective portion of the Offered Shares and assumes responsibility that such statements are true and correct in all material respects and not misleading in any material respect. Each of the Selling Shareholders, severally and not jointly, assume no responsibility for any other statements, made by or relating to our Company or its business in this Draft Red Herring Prospectus.

The Equity Shares offered through the Red Herring Prospectus are proposed to be listed on the Stock Exchanges. Our Company has received 'in-principle' approvals from BSE and NSE for the listing of the Equity Shares pursuant to their letters dated [•] and [•], respectively. For the purposes of the Offer, the Designated Stock Exchange shall be [•]. A copy of the Red Herring Prospectus and the Prospectus shall be delivered to the RoC in accordance with Sections 26(4) and 32 of the Companies Act, 2013. For details of the material contracts and documents available for inspection from the date of the Red Herring Prospectus up to the Bid/Offer Closing Date, see "Material" Contracts and Documents for Inspection" on page 324.

AXIS CAPITAL

* Edelweiss
Ideas create, values protect



LINKIntime

Axis Capital Limited
1st floor, Axis House
C-2 Wadia International Centre P.B. Marg, Worli Mumbai 400 025 Maharashtra, India Tel: +91 22 4325 2183 E-mail: sjs.ipo@axiscap.in Website: www.axiscapital.co.in Investor grievance e-mail: complaints@axiscap.in Contact Person: Pratik Pednekar SEBI Registration No.: INM000012029

Edelweiss Financial Services Limited 6th Floor, Edelweiss House Off CST Road, Kalina Mumbai 400 098 Maharashtra, India Tel: + 91 22 4009 4400 E-mail: sjs.ipo@edelweissfin.com Investor grievance e-mail: customerservice.mb@edelweissfin.com Website: www.edelweissfin.com Contact Person: Malay Shah SEBI Registration No.: INM0000010650 IIFL Securities Limited 10th Floor, IIFL Centre Kamala City, Senapati Bapat Marg Lower Parel (West) Mumbai 400 013 Maharashtra, India Tel: +91 22 4646 4600 E-mail: sjs.ipo@iiflcap.com Investor grievance e-mail: ig.ib@iiflcap.com Website: www.iiflcap.com Contact Person: Ujjaval Kumar/ Dhruv Bhagwat

SEBI Registration No.: INM000010940

Link Intime India Private Limited C 101, 247 Park L.B.S. Marg Vikhroli (West) Mumbai 400 083 Maharashtra, India Tel: +91 22 4918 6200 E-mail: sjs.ipo@linkintime.co.in Website: www.linkintime.co.in Investor grievance e-mail: sjs.ipo@linkintime.co.in Contact Person: Shanti Gopalkrishnan

BID/OFFER OPENS ON* BID/OFFER CLOSES ON •] Our Company and the Selling Shareholders in consultation with the Book Running Lead Managers may consider participation by Anchor Investors in accordance with the SEBI ICDR Regulations. The Anchor Investor

- Our Company and the Selling Shareholders in consultation with the Book Running Lead Managers may consider closing the Bid/Offer Period for QIBs one Working Day prior to the Bid/Offer Closing Date in accordance with the SEBI ICDR Regulations.

(This page is intentionally left blank)

TABLE OF CONTENTS

SECTION I: GENERAL	1
DEFINITIONS AND ABBREVIATIONS	1
SUMMARY OF THIS DRAFT RED HERRING PROSPECTUS	14
CERTAIN CONVENTIONS, PRESENTATION OF FINANCIAL, INDUSTRY AND MARKET DATA AND CUF	
OF PRESENTATION	
FORWARD-LOOKING STATEMENTS	
SECTION II: RISK FACTORS	24
SECTION III: INTRODUCTION	56
THE OFFER	
SUMMARY OF THE RESTATED FINANCIAL INFORMATION	
SUMMARY OF PROFORMA CONDENSED CONSOLIDATED FINANCIAL INFORMATION	
GENERAL INFORMATION	
CAPITAL STRUCTURE	
OBJECTS OF THE OFFER	
BASIS FOR OFFER PRICE	
STATEMENT OF POSSIBLE SPECIAL TAX BENEFITS	
SECTION IV: ABOUT OUR COMPANY	
INDUSTRY OVERVIEW	
OUR BUSINESS	
KEY REGULATIONS AND POLICIES	
HISTORY AND CERTAIN CORPORATE MATTERS	
OUR MANAGEMENT	
OUR PROMOTERS AND PROMOTER GROUP OUR GROUP COMPANIES	
DIVIDEND POLICY	
SECTION V: FINANCIAL INFORMATION	
RESTATED FINANCIAL INFORMATION	
OTHER FINANCIAL INFORMATION	
FINANCIAL INDEBTEDNESS	
CAPITALISATION STATEMENT	
MANAGEMENT'S DISCUSSION AND ANALYSIS OF FINANCIAL CONDITION AND RESULTS OF OPER	
SECTION VI: PROFORMA CONDENSED CONSOLIDATED FINANCIAL INFORMATION	
SECTION VII: LEGAL AND OTHER INFORMATION	
OUTSTANDING LITIGATION AND MATERIAL DEVELOPMENTSGOVERNMENT AND OTHER APPROVALS	
OTHER REGULATORY AND STATUTORY DISCLOSURES	
SECTION VIII: OFFER INFORMATION	
TERMS OF THE OFFER	
OFFER STRUCTURE	
OFFER PROCEDURERESTRICTIONS ON FOREIGN OWNERSHIP OF INDIAN SECURITIES	
SECTION IX: DESCRIPTION OF EQUITY SHARES AND TERMS OF ARTICLES OF ASSOCIATION	
SECTION X: OTHER INFORMATION	
MATERIAL CONTRACTS AND DOCUMENTS FOR INSPECTION	324
DECLADATION	226

SECTION I: GENERAL

DEFINITIONS AND ABBREVIATIONS

This Draft Red Herring Prospectus uses certain definitions and abbreviations which, unless the context otherwise indicates or implies, shall have the meaning as provided below. References to any legislation, act, regulation, rules, guidelines or policies shall be to such legislation, act, regulation, rules, guidelines or policies as amended, supplemented or re-enacted from time to time, and any reference to a statutory provision shall include any subordinate legislation made from time to time under that provision.

The words and expressions used in this Draft Red Herring Prospectus but not defined herein shall have, to the extent applicable, the same meaning ascribed to such terms under the SEBI ICDR Regulations, the Companies Act, the SCRA, the Depositories Act and the rules and regulations made thereunder. Further, Offer related terms used but not defined in this Draft Red Herring Prospectus shall have the meaning ascribed to such terms under the General Information Document. Notwithstanding the foregoing, the terms used in "Industry Overview", "Key Regulations and Policies", "Statement of Possible Special Tax Benefits", "Restated Financial Information", "Proforma Condensed Consolidated Financial Information", "Basis for Offer Price", "Outstanding Litigation and Material Developments", "Description of Equity Shares and Terms of Articles of Association" and "Offer Procedure" on pages 90, 140, 86, 174, 270, 84, 279, 320 and 304, respectively, shall have the meaning ascribed to them in the relevant section.

General Terms

Term	Description
1 -	S.J.S. Enterprises Limited, a public limited company incorporated under the Companies Act, 1956 and having its Registered and Corporate Office at Sy No 28/P16 of Agra village and Sy No 85/P6 of B.M Kaval Village, Kengeri Hobli, Bangalore 560 082, Karnataka, India
"we", "us" or "our"	Unless the context otherwise indicates or implies, refers to our Company together with our Subsidiary, on a consolidated basis

Company Related Terms

Term	Description
"Articles of Association" or "AoA"	Articles of association of our Company, as amended from time to time
Audit Committee	Audit Committee of our Board, constituted in accordance with the applicable provisions of the Companies Act, 2013 and the SEBI Listing Regulations, and as described in "Our Management" on page 152
"Auditors" or "Statutory Auditors"	Statutory auditor of our Company, namely, B S R & Co. LLP, Chartered Accountants
"Board" or "Board of Directors"	Board of Directors of our Company or a duly constituted committee thereof, as described in "Our Management" on page 152
Committee(s)	Duly constituted committee(s) of our Board of Directors
"Company Secretary and Compliance Officer" or "Company Secretary" or "Compliance Officer"	The company secretary and compliance officer of our Company, Thabraz Hushain W. For details, see "Our Management" on page 152
Corporate Social Responsibility Committee	Corporate social responsibility committee of our Board, constituted in accordance with the applicable provisions of the Companies Act, 2013, and as described in "Our Management" on page 152
Director(s)	Directors on our Board as described in "Our Management" on page 152
Equity Shares	Equity shares of face value of ₹10 each of our Company
ESOP 2021	SJS Enterprises - Employee Stock Option Plan 2021
Evergraph	Evergraph Holdings Pte. Ltd.
Exotech Acquisition	Acquisition of our Subsidiary by our Company on April 5, 2021 pursuant to the Exotech SPA
Exotech SPA	Share purchase agreement dated March 11, 2021 and as amended on April 1, 2021 entered into among our Company, our Subsidiary, Rajiv Kothari, Umesh Kothari and Exotech Exports and Investments Private Limited
Independent Directors	Independent Directors on our Board, as described in "Our Management" on page 152
IPO Committee	IPO committee of our Board, as described in "Our Management" on page 152
"Key Managerial Personnel" or "KMP"	Key managerial personnel of our Company identified in accordance with Regulation 2(1)(bb) of the SEBI ICDR Regulations and Section 2(51) of the Companies Act, 2013 as described in "Our Management – Key Managerial Personnel" on page 152

Term	Description
Managing Director	Managing Director of our Company, K.A. Joseph. For details, see "Our Management" on page 152
"Memorandum of Association" or "MoA"	Memorandum of association of our Company, as amended from time to time
Nomination and Remuneration Committee	Nomination and Remuneration Committee of our Board, constituted in accordance with the applicable provisions of the Companies Act, 2013 and the SEBI Listing Regulations, and as described in "Our Management" on page 152
Non-Executive Directors	Non-executive Directors on our Board, as described in "Our Management" on page 152
Pledged Shares	19,134,300 Equity Shares representing 62.86% of the pre-Offer paid-up Equity Share capital held by Evergraph, one of our Promoters, pledged with Vistra ITCL (India) Limited pursuant to a loan availed by Evergraph
	The proforma condensed consolidated financial information of our Company as at and for the financial year ended March 31, 2021 for illustrative purposes presented in " <i>Proforma Condensed Consolidated Financial Information</i> " on page 270, which is meant to illustrate the impact of the Exotech Acquisition on our Company's financial position as at March 31, 2021 and our Company's financial performance for the year ended March 31, 2021, as if the acquisition had taken place at an earlier date selected in accordance with the SEBI ICDR Regulations, and which has been prepared in accordance with Ind AS, the Guidance Note and the relevant provisions of the SEBI ICDR Regulations
Promoter Group	Persons and entities constituting the promoter group of our Company in terms of Regulation 2(1)(pp) of the SEBI ICDR Regulations, as disclosed in "Our Promoters and Promoter Group" on page 169
"Promoters" or "Promoter Selling Shareholders"	The promoters of our Company, namely Evergraph Holdings Pte. Ltd. and K.A. Joseph. For details, see "Our Promoters and Promoter Group" on page 169
"Registered and Corporate Office" or "Registered Office"	Sy No 28/P16 of Agra village and Sy No 85/P6 of B.M Kaval Village, Kengeri Hobli, Bangalore 560 082, Karnataka, India
"Registrar of Companies" or "RoC"	Registrar of Companies, Karnataka at Bangalore
Restated Financial Information	Restated financial statements of our Company as at and for the financial years ended March 31, 2021, March 31, 2020, and March 31, 2019 (proforma), comprising: (i) the restated statement of asset and liabilities as at March 31, 2021, March 31, 2020, and March 31, 2019 (proforma), (ii) the restated statement of profit and loss (including other comprehensive income), the restated statement of changes in equity and the restated statement of cash flows for each of the financial years ended March 31, 2021, March 31, 2020, and March 31, 2019 (proforma), and (iii) notes and annexures thereto, each prepared in accordance with Ind AS, the requirements of Section 26 of Part I of Chapter III of the Companies Act, the SEBI ICDR Regulations and the Guidance Note, each as amended from time to time
Risk Management Committee	Risk Management Committee of our Board, constituted in accordance with the applicable provisions of the Companies Act, 2013 and the SEBI Listing Regulations, and as described in "Our Management" on page 152
SCPL or "Sanders Consulting"	Sanders Consulting Private Limited
Selling Shareholders	Evergraph and K.A. Joseph
Shareholders	Holders of Equity Shares of our Company from time to time
S.J.S. Shareholders' Agreement	Shareholders' agreement dated July 2, 2015 executed between our Company, Evergraph and K.A. Joseph, as amended on September 21, 2015 and September 14, 2020
Stakeholders' Relationship Committee	Stakeholders' Relationship Committee of our Board, constituted in accordance with the applicable provisions of the Companies Act, 2013 and the SEBI Listing Regulations, and as described in "Our Management" on page 152
"Subsidiary", "Material Subsidiary" or "Exotech"	Exotech Plastics Private Limited, a private limited company incorporated under the Companies Act, 1956 and having its registered office at Plot No. F-27 C, MIDC Ranjangaon Village Karegaon, Taluka Shirur, Pune 412 220, Maharashtra, India
Waiver and Termination Agreement	Waiver and termination agreement dated July 1, 2021 to the S.J.S. Shareholders' Agreement, executed between our Company, Evergraph and K.A. Joseph

Offer Related Terms

Term	Description
Acknowledgement Slip	The slip or document issued by the relevant Designated Intermediary to a Bidder as proof of registration of the Bid cum Application Form
"Allot" or "Allotment" or "Allotted"	Unless the context otherwise requires, the transfer of the Offered Shares to the successful Bidder pursuant to the Offer

Term	Description
Allotment Advice	A note or advice or intimation of Allotment, sent to the successful Bidders who have been or are to be Allotted the Equity Shares after the Basis of Allotment has been approved by the Designated Stock Exchange
Allottee	A successful Bidder to whom the Equity Shares are Allotted
Anchor Investor	A Qualified Institutional Buyer, applying under the Anchor Investor Portion in accordance with the requirements specified in the SEBI ICDR Regulations and the Red Herring Prospectus and who has Bid for an amount of at least ₹100 million
Anchor Investor Allocation Price	The price at which Equity Shares will be allocated to the Anchor Investors in terms of the Red Herring Prospectus and the Prospectus, which will be decided by our Company and Selling Shareholders in consultation with the Book Running Lead Managers during the Anchor Investor Bid/ Offer Period
Anchor Investor Application Form	The application form used by an Anchor Investor to make a Bid in the Anchor Investor Portion and which will be considered as an application for Allotment in terms of the Red Herring Prospectus and Prospectus
Anchor Investor Bid/Offer Period	One Working Day prior to the Bid/ Offer Opening Date, on which Bids by Anchor Investors shall be submitted and allocation to the Anchor Investors shall be completed
Anchor Investor Offer Price	The final price at which the Equity Shares will be Allotted to the Anchor Investors in terms of the Red Herring Prospectus and the Prospectus, which will be a price equal to or higher than the Offer Price but not higher than the Cap Price.
	The Anchor Investor Offer Price will be decided by our Company and Selling Shareholders in consultation with the Book Running Lead Managers
Anchor Investor Portion	Up to 60% of the QIB Portion which may be allocated by our Company and Selling Shareholders in consultation with the Book Running Lead Managers, to the Anchor Investors on a discretionary basis in accordance with the SEBI ICDR Regulations.
	One-third of the Anchor Investor Portion shall be reserved for domestic Mutual Funds, subject to valid Bids being received from domestic Mutual Funds at or above the Anchor Investor Allocation Price, in accordance with the SEBI ICDR Regulations
"Application Supported by Blocked Amount" or "ASBA"	An application, whether physical or electronic, used by ASBA Bidders to make a Bid and authorizing an SCSB to block the Bid Amount in the ASBA Account and will include applications made by RIBs using the UPI Mechanism where the Bid Amount will be blocked upon acceptance of UPI Mandate Request by RIBs using the UPI Mechanism
ASBA Account	A bank account maintained with an SCSB by an ASBA Bidder, as specified in the ASBA Form submitted by ASBA Bidders for blocking the Bid Amount mentioned in the relevant ASBA Form and includes the account of an RIB which is blocked upon acceptance of a UPI Mandate Request made by the RIBs using the UPI Mechanism
ASBA Bid	A Bid made by an ASBA Bidder
ASBA Bidders	All Bidders except Anchor Investors
ASBA Form	An application form, whether physical or electronic, used by ASBA Bidders to submit Bids, which will be considered as the application for Allotment in terms of the Red Herring Prospectus and the Prospectus
Axis	Axis Capital Limited
Banker(s) to the Offer	Collectively, Escrow Collection Bank(s), Public Offer Bank(s), Sponsor Bank and Refund Bank(s), as the case may be
Basis of Allotment	Basis on which Equity Shares will be Allotted to successful Bidders under the Offer and which is described in "Offer Procedure" on page 304
"Bid" or "Bidding"	An indication to make an offer during the Bid/ Offer Period by an ASBA Bidder pursuant to submission of the ASBA Form, or during the Anchor Investor Bid/ Offer Period by an Anchor Investor, pursuant to submission of the Anchor Investor Application Form, to purchase the Equity Shares at a price within the Price Band, including all revisions and modifications thereto as permitted under the SEBI ICDR Regulations and in terms of the Red Herring Prospectus and the Bid cum Application Form. The term "Bidding" shall be construed accordingly
Bid Amount	The highest value of optional Bids indicated in the Bid cum Application Form and, in the case of RIBs Bidding at the Cut off Price, the Cap Price multiplied by the number of Equity Shares Bid for by such RIBs and mentioned in the Bid cum Application Form and payable by the Bidder or blocked in the ASBA Account of the ASBA Bidder, as the case may be, upon submission of the Bid.
Bid cum Application Form	Anchor Investor Application Form or the ASBA Form, as the context requires
Bid Lot	[●] Equity Shares and in multiples of [●] Equity Shares thereafter
Bid/Offer Closing Date	Except in relation to any Bids received from the Anchor Investors, the date after which the Designated Intermediaries will not accept any Bids, which shall be published in $[\bullet]$ editions of $[\bullet]$, an English national daily newspaper, $[\bullet]$ editions of $[\bullet]$, a Hindi national daily newspaper and regional edition of $[\bullet]$, a Kannada newspaper, Kannada being the regional language of Karnataka, where our Registered and Corporate Office is located, each with wide circulation.

Term	Description
	Our Company and the Selling Shareholders, in consultation with the Book Running Lead Managers may, consider closing the Bid/Offer Period for QIBs one Working Day prior to the Bid/Offer Closing Date in accordance with the SEBI ICDR Regulations. In case of any revision, the extended Bid/Offer Closing Date shall also be notified on the websites of the Book Running Lead Managers and at the terminals of the Syndicate Members and communicated to the Designated Intermediaries and the Sponsor Bank, which shall also be notified in an advertisement in the same newspapers in which the Bid/ Offer Opening Date was published, as required under the SEBI ICDR Regulations
Bid/ Offer Opening Date	Except in relation to any Bids received from the Anchor Investors, the date on which the Designated Intermediaries shall start accepting Bids, which shall be published in $[\bullet]$ editions of $[\bullet]$, an English national daily newspaper, $[\bullet]$ editions of $[\bullet]$, a Hindi national daily newspaper and regional edition of $[\bullet]$, a Kannada newspaper, Kannada being the regional language of Karnataka, where our Registered and Corporate Office is located, each with wide circulation
Bid/ Offer Period	Except in relation to Anchor Investors, the period between the Bid/ Offer Opening Date and the Bid/ Offer Closing Date, inclusive of both days, during which prospective Bidders can submit their Bids, including any revisions thereof, in accordance with the SEBI ICDR Regulations and the terms of the Red Herring Prospectus. Provided however, that the Bidding shall be kept open for a minimum of three Working Days for all categories of Bidders, other than Anchor Investors
Bidder	Any prospective investor who makes a Bid pursuant to the terms of the Red Herring Prospectus and the Bid cum Application Form and unless otherwise stated or implied, includes an Anchor Investor
Bidding Centres	The centres at which the Designated Intermediaries shall accept the Bid cum Application Forms, i.e., Designated Branches for SCSBs, Specified Locations for the Syndicate, Broker Centres for Registered Brokers, Designated RTA Locations for RTAs and Designated CDP Locations for CDPs
Book Building Process	Book building process, as provided in Part A of Schedule XIII of the SEBI ICDR Regulations, in terms of which the Offer is being made
"Book Running Lead Managers" or "BRLMs"	The book running lead managers to the Offer, namely, Axis Capital Limited, Edelweiss Financial Services Limited and IIFL Securities Limited
Broker Centres	The broker centres notified by the Stock Exchanges where Bidders can submit the ASBA Forms to a Registered Broker provided that Retail Individual Bidders may only submit ASBA Forms at such broker
	centres if they are Bidding using the UPI Mechanism.
	The details of such Broker Centres, along with the names and the contact details of the Registered Brokers are available on the respective websites of the Stock Exchanges (www.bseindia.com and www.nseindia.com)
"CAN" or "Confirmation of Allocation Note"	Notice or intimation of allocation of the Equity Shares sent to Anchor Investors, who have been allocated the Equity Shares, on or after the Anchor Investor Bid/ Offer Period
Cap Price	The higher end of the Price Band, subject to any revisions thereto, above which the Offer Price and the Anchor Investor Offer Price will not be finalised and above which no Bids will be accepted
Cash Escrow and Sponsor Bank Agreement	Agreement to be entered amongst our Company, the Selling Shareholders, the Book Running Lead Managers, Syndicate Members, the Bankers to the Offer and Registrar to the Offer, <i>inter alia</i> , for the appointment of the Sponsor Bank in accordance with the UPI Circulars, for collection of the Bid Amounts from Anchor Investors, transfer of funds to the Public Offer Account and where applicable, remitting refunds of the amounts collected from Anchor Investors, on the terms and conditions thereof
Client ID	The client identification number maintained with one of the Depositories in relation to the demat account
"Collecting Depository Participant" or "CDP"	A depository participant as defined under the Depositories Act registered with SEBI and who is eligible to procure Bids from relevant Bidders at the Designated CDP Locations in terms of the SEBI circular number CIR/CFD/POLICYCELL/11/2015 dated November 10, 2015 issued by SEBI as per the list available on the websites of BSE and NSE, as updated from time to time
CRIS	CRISIL's Ratings Division / CRISIL Risk and Infrastructure Solutions Limited
CRISIL	CRISIL Limited
CRISIL Report	A report issued in June 2021, titled "Assessment of Select Aesthetic Components" that has been prepared by CRISIL Research
CRISIL Research	A division of CRISIL
Cut-off Price	The Offer Price, finalised by our Company and the Selling Shareholders in consultation with the Book Running Lead Managers, which shall be any price within the Price Band.
	Only Retail Individual Bidders Bidding in the Retail Portion are entitled to Bid at the Cut-off Price. QIBs and Non-Institutional Bidders are not entitled to Bid at the Cut-off Price
Demographic Details	Details of the Bidders including the Bidders' address, name of the Bidders' father/husband, investor status, occupation, bank account details and UPI ID, wherever applicable

Term	Description
Designated Branches	Such branches of the SCSBs which shall collect the ASBA Forms, a list of which is available on the website of SEBI at https://www.sebi.gov.in/sebiweb/other/OtherAction.do?doRecognised=yes or at such other website as may be prescribed by SEBI from time to time
Designated CDP Locations	Such locations of the CDPs where Bidders can submit the ASBA Forms.
	The details of such Designated CDP Locations, along with names and contact details of the CDPs eligible to accept ASBA Forms are available on the respective websites of the Stock Exchanges (www.bseindia.com and www.nseindia.com), as updated from time to time
Designated Date	The date on which the Escrow Collection Bank transfers funds from the Escrow Account to the Public Offer Account or the Refund Account, as the case may be, and the instructions are issued to the SCSBs (in case of RIBs using UPI Mechanism, instruction issued through the Sponsor Bank) for the transfer of amounts blocked by the SCSBs in the ASBA Accounts to the Public Offer Account, as the case may be, in terms of the Red Herring Prospectus and the Prospectus following which Equity Shares will be Allotted in the Offer after finalization of the Basis of Allotment in consultation with the Designated Stock Exchange
Designated Intermediary(ies)	In relation to ASBA Forms submitted by RIBs by authorising an SCSB to block the Bid Amount in the ASBA Account, Designated Intermediaries shall mean SCSBs.
	In relation to ASBA Forms submitted by RIBs where the Bid Amount will be blocked upon acceptance of UPI Mandate Request by such RIB using the UPI Mechanism, Designated Intermediaries shall mean Syndicate, sub-syndicate/agents, Registered Brokers, CDPs, SCSBs and RTAs.
	In relation to ASBA Forms submitted by QIBs and non-institutional Bidders, Designated Intermediaries shall mean Syndicate, Sub-Syndicate/ agents, SCSBs, Registered Brokers, the CDPs and RTAs
Designated RTA Locations	Such locations of the RTAs where Bidders can submit the ASBA Forms to RTAs. The details of such Designated RTA Locations, along with names and contact details of the RTAs eligible to accept ASBA Forms are available on the respective websites of the Stock Exchanges (www.bseindia.com and www.nseindia.com), as updated from time to time
Designated Stock Exchange	[•]
"Draft Red Herring Prospectus" or "DRHP"	This draft red herring prospectus dated July 27, 2021 issued in accordance with the SEBI ICDR Regulations, which does not contain complete particulars of the price at which the Equity Shares will be Allotted and the size of the Offer and includes any addenda or corrigenda thereto
Edelweiss	Edelweiss Financial Services Limited
Eligible NRI(s)	NRI(s) from jurisdictions outside India where it is not unlawful to make an offer or invitation under the Offer and in relation to whom the ASBA Form and the Red Herring Prospectus will constitute an invitation to subscribe to or to purchase the Equity Shares
Escrow Account(s)	The account(s) to be opened with the Escrow Collection Bank and in whose favour the Anchor Investors will transfer money through NACH/direct credit/NEFT/RTGS in respect of the Bid Amount when submitting a Bid
Escrow Collection Bank	Bank which is a clearing member and registered with SEBI as a banker to an issue under the SEBI BTI Regulations and with whom the Escrow Accounts will be opened, in this case being [●]
First Bidder or Sole Bidder	Bidder whose name shall be mentioned in the Bid cum Application Form or the Revision Form and in case of joint Bids, whose name shall also appear as the first holder of the beneficiary account held in joint names
Floor Price	The lower end of the Price Band, subject to any revision(s) thereto, not being less than the face value of Equity Shares, at or above which the Offer Price and the Anchor Investor Offer Price will be finalised and below which no Bids will be accepted
Fugitive Economic Offender	An individual who is declared a fugitive economic offender under Section 12 of the Fugitive Economic Offenders Act, 2018
"General Information Document" or "GID"	The General Information Document for investing in public issues prepared and issued in accordance with the SEBI circular no. SEBI/HO/CFD/DIL1/CIR/P/2020/37 dated March 17, 2020 and the UPI Circulars, as amended from time to time. The General Information Document shall be available on the websites of the Stock Exchanges and the Book Running Lead Managers
IIFL	IIFL Securities Limited
Mutual Fund Portion	5% of the Net QIB Portion, or [●] Equity Shares which shall be available for allocation to Mutual Funds only on a proportionate basis, subject to valid Bids being received at or above the Offer Price
Net QIB Portion	QIB Portion less the number of Equity Shares Allotted to the Anchor Investors
Non-Institutional Bidders	All Bidders that are not QIBs or Retail Individual Bidders and who have Bid for Equity Shares for an amount of more than ₹200,000 (but not including NRIs other than Eligible NRIs)
Non-Institutional Portion	The portion of the Offer being not less than 15% of the Offer consisting of [●] Equity Shares which shall be available for allocation on a proportionate basis to Non-Institutional Bidders, subject to valid Bids being received at or above the Offer Price
Non-Resident	Person resident outside India, as defined under FEMA and includes non-resident Indians, FVCIs and FPIs

Term	Description
"Offer" or "Offer for Sale"	Initial public offer of up to [●] Equity Shares of face value of ₹10 each aggregating up to ₹8,000.00 million of our Company for cash at a price of ₹[●] per Equity Share through an offer for sale of up to [●] Equity Shares offered for sale, comprising of up to [●] Equity Shares by Evergraph aggregating up to ₹6,880.00 million and up to [●] Equity Shares by K.A. Joseph aggregating up to ₹1,120.00 million
Offer Agreement	Agreement dated July 27, 2021 entered amongst our Company, Selling Shareholders and the Book Running Lead Managers, pursuant to which certain arrangements have been agreed to in relation to the Offer
Offer Price	The final price at which Equity Shares will be Allotted to ASBA Bidders in terms of the Red Herring Prospectus and the Prospectus. Equity Shares will be Allotted to Anchor Investors at the Anchor Investor Offer Price, which will be decided by our Company and the Selling Shareholders, in consultation with the Book Running Lead Managers, in terms of the Red Herring Prospectus and the Prospectus. The Offer Price will be decided by our Company and the Selling Shareholders in consultation with the Book Running Lead Managers, on the Pricing Date in accordance with the Book Building Process and the Red Herring Prospectus.
Offer Proceeds	The proceeds of the Offer. For further information about use of the Offer Proceeds, see "Objects of the Offer" on page 82
Offered Shares	Up to [•] Equity Shares aggregating to ₹8,000 million offered by the Selling Shareholders in the Offer for Sale
Price Band	The price band of a minimum price of ₹ [•] per Equity Share (Floor Price) and the maximum price of ₹[•] per Equity Share (Cap Price) including any revisions thereof.
	The Price Band and the minimum Bid Lot size for the Offer will be decided by our Company and the Selling Shareholders in consultation with the Book Running Lead Managers, and will be advertised, at least two Working Days prior to the Bid/ Offer Opening Date, in [●] editions of [●], an English national daily newspaper, [●] editions of [●], a Hindi national daily newspaper and regional edition of [●], a Kannada newspaper, Kannada being the regional language of Bangalore, where our Registered and Corporate Office is located, each with wide circulation and shall be made available to the Stock Exchanges for the purpose of uploading on their respective websites
Pricing Date	The date on which our Company and the Selling Shareholders, in consultation with the Book Running Lead Managers, will finalise the Offer Price
Prospectus	The prospectus to be filed with the RoC on or after the Pricing Date in accordance with Section 26 of the Companies Act, 2013 and the SEBI ICDR Regulations containing, <i>inter alia</i> , the Offer Price that is determined at the end of the Book Building Process, the size of the Offer and certain other information, including any addenda or corrigenda thereto
Public Offer Account	Bank account to be opened with the Public Offer Bank, under Section 40(3) of the Companies Act, 2013 to receive monies from the Escrow Account and ASBA Accounts on the Designated Date
Public Offer Bank	Bank which is a clearing member and registered with SEBI as a banker to an issue and with which the Public Offer Account will be opened, in this case being [●]
QIB Portion	The portion of the Offer (including the Anchor Investor Portion) being not more than 50% of the Offer comprising [●] Equity Shares which shall be allocated to QIBs (including Anchor Investors), subject to valid Bids being received at or above the Offer Price or Anchor Investor Offer Price (for Anchor Investors).
	Our Company and the Selling Shareholders, in consultation with the Book Running Lead Managers may allocate up to 60% of the QIB portion to Anchor Investors on a discretionary basis
"Qualified Institutional Buyers", "QIBs" or "QIB Bidders"	Qualified institutional buyers as defined under Regulation 2(1)(ss) of the SEBI ICDR Regulations
"Red Herring Prospectus" or "RHP"	The red herring prospectus to be issued by our Company in accordance with Section 32 of the Companies Act, 2013 and the provisions of the SEBI ICDR Regulations, which will not have complete particulars of the Offer Price and the size of the Offer, including any addenda or corrigenda thereto. The Red Herring Prospectus will be filed with the RoC at least three Working Days before the Bid/ Offer Opening Date and will become the Prospectus upon filing with the RoC after the Pricing Date
Refund Account	Account to be opened with the Refund Bank, from which refunds, if any, of the whole or part of the Bid Amount to the Bidders shall be made
Refund Bank	Bank which is a clearing member and registered with SEBI as a banker to an issue under the SEBI BTI Regulations and with whom the Refund Account will be opened, in this case being [●]
Registered Brokers	Stock brokers registered under the Securities and Exchange Board of India (Stock Brokers) Regulations, 1992, as amended with SEBI and the stock exchanges having nationwide terminals, other than the members of the Syndicate and eligible to procure Bids in terms of the SEBI circular number CIR/CFD/14/2012 dated October 4, 2012 issued by SEBI
Registrar Agreement	Agreement dated July 23, 2021 entered by and amongst our Company, Selling Shareholders and the Registrar to the Offer, in relation to the responsibilities and obligations of the Registrar to the Offer pertaining to the Offer

Term	Description
"Registrar and Share Transfer Agents" or "RTAs"	Registrar and share transfer agents registered with SEBI and eligible to procure Bids from relevant Bidders at the Designated RTA Locations as per the list available on the websites of BSE and NSE, and the UPI Circulars
"Registrar to the Offer" or "Registrar"	Link Intime India Private Limited
"Retail Individual Bidder(s)" or "RIB(s)"	Individual Bidders, who have Bid for the Equity Shares for an amount not more than ₹200,000 in any of the bidding options in the Offer (including HUFs applying through their Karta and Eligible NRIs)
Retail Portion	Portion of the Offer being not less than 35% of the Offer consisting of [●] Equity Shares which shall be available for allocation to Retail Individual Bidders (subject to valid Bids being received at or above the Offer Price), which shall not be less than the minimum Bid Lot subject to availability in the Retail Portion, and the remaining Equity Shares to be Allotted on a proportionate basis
Revision Form	Form used by the Bidders to modify the quantity of the Equity Shares or the Bid Amount in any of their Bid cum Application Forms or any previous Revision Form(s), as applicable.
	QIB Bidders and Non-Institutional Bidders are not allowed to withdraw or lower their Bids (in terms of quantity of Equity Shares or the Bid Amount) at any stage. Retail Individual Bidders can revise their Bids during the Bid/Offer Period and withdraw their Bids until Bid/Offer Closing Date
"Self-Certified Syndicate Bank(s)" or "SCSB(s)"	The banks registered with SEBI, which offer the facility of ASBA services, (i) in relation to ASBA, where the Bid Amount will be blocked by authorising an SCSB, a list of which is available on the website of SEBI at www.sebi.gov.in/sebiweb/other/OtherAction.do?doRecognisedFpi=yes&intmId=34 and updated from time to time and at such other websites as may be prescribed by SEBI from time to time, (ii) in relation to RIBs using the UPI Mechanism, a list of which is available on the website of SEBI at https://sebi.gov.in/sebiweb/other/OtherAction.do?doRecognisedFpi=yes&intmId=40 or such other website as may be prescribed by SEBI and updated from time to time.
	Applications through UPI in the Offer can be made only through the SCSBs mobile applications whose name appears on the SEBI website. A list of SCSBs and mobile application, which, are live for applying in public issues using UPI mechanism is provided as Annexure 'A' to the SEBI circular number SEBI/HO/CFD/DIL2/CIR/P/2019/85 dated July 26, 2019. The said list is available on the website of SEBI at https://www.sebi.gov.in/sebiweb/other/OtherAction.do?doRecognisedFpi=yes&intmId=43, as updated from time to time
Share Escrow Agent	The share escrow agent to be appointed pursuant to the Share Escrow Agreement, namely, [●]
Share Escrow Agreement	Share escrow agreement dated [•] between our Company, Selling Shareholders and the Share Escrow Agent, in connection with the transfer of the Offered Shares by the Selling Shareholders and credit of such Equity Shares to the demat account of the Allottees in accordance with the Basis of Allotment
Specified Locations	Bidding Centres where the Syndicate shall accept Bid cum Application Forms
Sponsor Bank	[•], being a Banker to the Offer, appointed by our Company to act as a conduit between the Stock Exchanges and NPCI in order to push the mandate collect requests and / or payment instructions of the RIBs using the UPI Mechanism and carry out other responsibilities, in terms of the UPI Circulars
"Syndicate" or "Members of the Syndicate"	Collectively, the Book Running Lead Managers and the Syndicate Members
Syndicate Agreement	Agreement to be entered amongst our Company, Selling Shareholders, the Book Running Lead Managers, the Registrar and the Syndicate Members, in relation to collection of Bids by the Syndicate
Syndicate Members	Intermediaries registered with SEBI who are permitted to carry out activities as an underwriter, namely, [●]
Underwriters	[•]
Underwriting Agreement	Agreement to be entered amongst our Company and the Underwriters to be entered into on or after the Pricing Date but prior to filing of the Prospectus with the RoC
UPI	Unified payments interface which is an instant payment mechanism, developed by NPCI
UPI PIN	Password to authenticate UPI transaction
UPI Circulars	SEBI circular number SEBI/HO/CFD/DIL2/CIR/P/2018/138 dated November 1, 2018, SEBI circular number SEBI/HO/CFD/DIL2/CIR/P/2019/50 dated April 3, 2019, SEBI circular number SEBI/HO/CFD/DIL2/CIR/P/2019/76 dated June 28, 2019, SEBI circular number SEBI/HO/CFD/DIL2/CIR/P/2019/85 dated July 26, 2019, SEBI circular number SEBI/HO/CFD/DCR2/CIR/P/2019/133 dated November 8, 2019, SEBI circular number SEBI/HO/CFD/DIL2/CIR/P/2020 dated March 30, 2020, SEBI circular number SEBI/HO/CFD/DIL2/CIR/P/2021/2480/1/M dated March 16, 2021, SEBI circular no. SEBI/HO/CFD/DIL1/CIR/P/2021/47 dated March 31, 2021, SEBI circular no. SEBI/HO/CFD/DIL2/P/CIR/2021/570 dated June 2, 2021 and any subsequent circulars or notifications issued by SEBI in this regard
UPI ID	ID created on the UPI for single-window mobile payment system developed by the NPCI

Term	Description
UPI Mandate Request	A request (intimating the RIB by way of a notification on the UPI linked mobile application as disclosed by SCSBs on the website of SEBI and by way of an SMS on directing the RIB to such UPI linked mobile application) to the RIB initiated by the Sponsor Bank to authorise blocking of funds on the UPI application equivalent to Bid Amount and subsequent debit of funds in case of Allotment
UPI Mechanism	The bidding mechanism that may be used by an RIB in accordance with the UPI Circulars to make an ASBA Bid in the Offer
Wilful Defaulter	A company or person, as the case may be, categorised as a wilful defaulter by any bank or financial institution or consortium thereof, in accordance with the guidelines on wilful defaulters issued by the RBI and includes any company whose director or promoter is categorised as such
Working Day(s)	All days on which commercial banks in Mumbai are open for business provided however, with reference to (a) announcement of Price Band and (b) Bid/Offer Period, the term Working Day shall mean all days, excluding Saturdays, Sundays and public holidays, on which commercial banks in Mumbai are open for business and (c) the time period between the Bid/ Offer Closing Date and the listing of the Equity Shares on the Stock Exchanges, "Working Day" shall mean all trading days of the Stock Exchanges, excluding Sundays and bank holidays in India, as per circulars issued by SEBI, including the UPI Circulars

Technical/Industry Related Terms or Abbreviations

Term	Description
2D	Two-dimensional
3D	Three-dimensional
ACMA	Automotive Component Manufacturers Association of India
ASEAN	Association of Southeast Asian Nations
B&M	Brick and mortar
Bajaj Auto	Bajaj Auto Limited
BS	Bharat stage
CAD	Computer-aided design
CAGR	Compound annual growth rate
Capital Employed	Capital employed is calculated as total assets less current liabilities, cash and cash equivalents, bank balances other than cash and cash equivalents and investments.
CTV	Color televisions
EBITDA	Earnings before interest, taxes, depreciation and amortization. For a brief explanation on the calculation of EBITDA, see "Management's Discussion and Analysis of Financial Conditional and Results of Operations—Non-GAAP Measures—EBIT, EBITDA and EBITDA Margin" on page 239. Also see "Certain Conventions, Presentation of Financial, Industry and Market Data and Currency of Presentation—Non-GAAP Financial Measures" on page 18
EBITDA Margin	Calculated by dividing our EBITDA during a given period by total operating revenue during that period, and is expressed as a percentage. For a brief explanation on the calculation of EBITDA Margin, see "Management's Discussion and Analysis of Financial Conditional and Results of Operations—Non-GAAP Measures—EBIT, EBITDA and EBITDA Margin" on page 239. Also see "Certain Conventions, Presentation of Financial, Industry and Market Data and Currency of Presentation—Non-GAAP Financial Measures" on page 18
EBIT	Earnings before interest and taxes. For a brief explanation on the calculation of EBIT, see "Management's Discussion and Analysis of Financial Conditional and Results of Operations—Non-GAAP Measures—EBIT, EBITDA and EBITDA Margin" on page 239. Also see "Certain Conventions, Presentation of Financial, Industry and Market Data and Currency of Presentation—Non-GAAP Financial Measures" on page 18
EMEA	Europe, Middle East, and Africa
ERP	Enterprise resource planning
Eicher	VE Commercial Vehicles, a Volvo Group and Eicher Motors joint venture
Eureka Forbes	Eureka Forbes Limited
EV	Electric vehicle
FCFF	Free cash flow to the firm. For a brief explanation on the calculation of FCFF, see "Management's Discussion and Analysis of Financial Conditional and Results of Operations—Non-GAAP Measures—FCFF" on page 239
FMCG	Fast moving consumer goods
Geberit	Geberit India Manufacturing Private Limited

Term	Description
Godrej	Godrej & Boyce Manufacturing Company Limited
Honda Motorcycle	Honda Motorcycle and Scooter India Private Limited
HUD	Heads-up display
IATF	International Automotive Task Force
IME	In-mold electronics
IML/IMD	In-mold label or in-mold decorations
ISO	International Organisation for Standardisation
John Deere	John Deere India Private Limited
LED	Light emitting diodes
LEED	Leadership in Energy and Environment Design
Liebherr	Liebherr Appliances India Private Limited
Mahindra & Mahindra	Mahindra & Mahindra Limited
Marelli	Marelli UM Electronic Systems Private Limited
Mindarika	Mindarika Private Limited, a part of the Uno Minda Group
NPD	New product development
NSO	National Statistics Office
OECD	Organization for Economic Cooperation and Development
OEM	Original equipment manufacturers
Panasonic	Panasonic India Private Limited
Passenger vehicles	Four-wheeler vehicles, but does not include commercial vehicles
PAT	Profit for the year, as mentioned in the Restated Financial Information
PAT Margin	Calculated by dividing our PAT during a given period by revenue from operations during that period, and is expressed as a percentage. For a brief explanation on the calculation of PAT Margin, see "Management's Discussion and Analysis of Financial Conditional and Results of Operations—Non-GAAP Measures—EBIT, EBITDA and EBITDA Margin" on page 239
PC	Polycarbonate
PCBA	Printed circuit board assembly
PET	Polyethylene therephalete
PFCE	Private final consumption expenditure
PLI	Production-linked incentive
PU	Polyurethane
PVC	Polyvinyl chloride
PV	Passenger vehicles
QCFI	Quality Circle Forum of India
R&D	Research and development
RAC	Room air conditioners
Revolt Motors	Revolt Intellicorp Private Limited
RFQs	Request-for-quotes
RoCE	Calculated by dividing our EBIT by Capital Employed. For a brief explanation on the calculation of RoCE, see "Management's Discussion and Analysis of Financial Conditional and Results of Operations—Non-GAAP Measures—RoCE" on page 240
RoE	Equal to profit for the year divided by the equity during that period, and is expressed as a percentage. For a brief explanation on the calculation of RoE, see "Management's Discussion and Analysis of Financial Conditional and Results of Operations—Non-GAAP Measures—RoE" on page 240
Royal Enfield	Royal Enfield, a unit of Eicher Motors Limited
RPM	Revolutions-per-minute
Samsung	Samsung India Electronics Private Limited
SCADA	Supervisory control and data acquisition
Sensa Core	Sensa Core Medical Instrumentation Private Limited
SKUs	Stock keeping units

Term	Description
Suzuki	Suzuki Motorcycle India Private Limited
TFT	Thin-film transistor
Tier-1	A company that supplies components directly to an OEM
TVS Motors	TVS Motor Company Limited
UV	Ultraviolet
Visteon India	Visteon Electronics India Private Limited
Visteon	Subsidiaries and group companies of Visteon Corporation including, Visteon Electronics India Private Limited, Visteon Amazonas LTDA, Visteon Planta Chihuahua, Visteon Portugesa Limited, Visteon Systems LLC, Visteon Electronics Rus LLC, Visteon Electronics Slovakia, Visteon Automotive Electronics Thailand Limited, Visteon Electronics Tunisia and Astra Visteon Vietnam Company Limited
Volkswagen	Skoda Auto Volkswagen India Private Limited
WEO	World economic outlook
Whirlpool India	Whirlpool of India Limited
Whirlpool	Certain entities controlled by Whirlpool Corporation located outside India
WM	Washing machines

Conventional and General Terms or Abbreviations

Term	Description		
"₹" or "Rs." or "Rupees" "INR"	Indian Rupees		
AIFs	Alternative Investment Funds, as defined in, and registered under the SEBI AIF Regulations		
Air Act	Air (Prevention and Control of Pollution) Act, 1981		
AGM	Annual general meeting		
AS or Accounting Standards	Accounting standards issued by the ICAI		
BSE	BSE Limited		
Calendar Year	Unless stated otherwise, the period of 12 months ending December 31 of that particular year		
Category I AIF	AIFs who are registered as "Category I Alternative Investment Funds" under the SEBI AIF Regulations		
Category II AIF	AIFs who are registered as "Category II Alternative Investment Funds" under the SEBI AIF Regulations		
Category I FPIs	FPIs who are registered as "Category I Foreign Portfolio Investors" under the SEBI FPI Regulations		
Category III AIF	AIFs who are registered as "Category III Alternative Investment Funds" under the SEBI AIF Regulations		
Category II FPIs	FPIs who are registered as "Category II foreign portfolio investors" under the SEBI FPI Regulations		
CDSL	Central Depository Services (India) Limited		
CIN	Corporate Identity Number		
CODM	Chief Operating Decision Maker		
"Companies Act" or "Companies Act, 2013"	Companies Act, 2013, along with the relevant rules made thereunder		
Companies Act, 1956	Companies Act, 1956, along with the relevant rules made thereunder		
COVID-19	A novel strain of coronavirus disease, recognized by the World Health Organization as a public health emergency of international concern on January 30, 2020, and as a pandemic on March 11, 2020		
Depositories	NSDL and CDSL		
Depositories Act	Depositories Act, 1996		
DIN	Director Identification Number		
"DP" or "Depository Participant"	A depository participant as defined under the Depositories Act		
DP ID	Depository Participant's Identification		
DPIIT	Department for Promotion of Industry and Internal Trade, Ministry of Commerce and Industry, Government of India (formerly known as the Department of Industrial Policy and Promotion)		
DP ID	Depository Participant Identification		
"DP" or "Depository Participant"	Depository participant as defined under the Depositories Act		
EBLR	Eternal Benchmark based Lending Rate		

Term	Description
EGM	Extraordinary general meeting
EIA 2020	Draft Environment Impact Assessment 2020
EPS	Earnings Per Share. For a brief explanation on the calculation of EPS, see "Other Financial Information" on page 232. Also see "Certain Conventions, Presentation of Financial, Industry and Market Data and Currency of Presentation—Non-GAAP Financial Measures" on page 239
ESG	Environmental, Social and Governance
FCFF	Free cash flow to the firm
FDI	Foreign direct investment
FDI Policy	Consolidated Foreign Direct Investment Policy notified by the DPIIT by way of circular bearing number DPIIT file number 5(2)/2020-FDI Policy dated October 15, 2020 effective from October 15, 2020
FEMA	The Foreign Exchange Management Act, 1999, read with rules and regulations thereunder
FEMA Non-debt Instruments Rules	Foreign Exchange Management (Non-debt Instruments) Rules, 2019
FEMA Regulations	The Foreign Exchange Management (Non Debt Instruments) Rules, 2019, the Foreign Exchange Management (Mode of Payment and Reporting of Non Debt Instruments) Regulations, 2019 and the Foreign Exchange Management (Debt Instruments) Regulations, 2019, as applicable
"Financial Year" or "Fiscal' or "Fiscal Year" or "FY"	Unless stated otherwise, the period of 12 months ending March 31 of that particular year
FPI(s)	Foreign Portfolio Investors as defined under the SEBI FPI Regulations
FVCI(s)	Foreign venture capital investors as defined and registered under the SEBI FVCI Regulations
FVTPL	Fair value through profit or loss
GDP	Gross Domestic Product
"GoI" or "Government or Central Government"	Government of India
GST	Goods and Services Tax
Guidance Note	Guidance Note on "Reports in Company Prospectuses (Revised 2019)" issued by the ICAI
Hazardous Waste Rules	Hazardous and Other Wastes (Management and Transboundary Movement) Rules, 2016
IBC	The Insolvency and Bankruptcy Code, 2016
ICAI	The Institute of Chartered Accountants of India
ICSI	The Institute of Company Secretaries of India
HUF	Hindu Undivided Family
IFRS	International Financial Reporting Standards
IFSC	Indian Financial System Code
IMF	International Monetary Fund
IMPS	Immediate Payment Service
"Ind AS" or "Indian Accounting Standards"	Indian Accounting Standards notified under Section 133 of the Companies Act, 2013 read with the Companies (Indian Accounting Standards) Rules, 2015
Ind AS 101	Ind AS 101 – First time adoption of Indian Accounting Standards
India	Republic of India
"Indian GAAP" or "IGAAP"	Generally Accepted Accounting Principles in India notified under section 133 of the Companies Act and read together with paragraph 7 of the Companies (Accounts) Rules, 2014 and Companies (Accounting Standards) Amendment Rules, 2016
IPO	Initial public offering
IRDAI	Insurance Regulatory and Development Authority of India
IST	Indian Standard Time
IT	Information Technology
IT Act	The Income Tax Act, 1961
KIADB	Karnataka Industrial Area Development Board
KYC	Know your customer
MAT	Minimum alternative tax
MCA	Ministry of Corporate Affairs
L	

Term	Description
MCLR	Marginal Cost of Funds Based Landing Rate
MEIS	Merchandise Exports from India Scheme
MSMEs	Micro, Small, and Medium Enterprises
Mutual Funds	Mutual funds registered under the Securities and Exchange Board of India (Mutual Funds) Regulations, 1996
N/A	Not applicable
NACH	National Automated Clearing House
NAV	Net asset value per equity share represents total equity as at the end of the fiscal year, as restated, divided by the number of Equity Shares outstanding at the end of the year. For a brief explanation on the calculation of NAV, see "Other Financial Information" on page 232. Also, see "Certain Conventions, Presentation of Financial, Industry and Market Data and Currency of Presentation—Non-GAAP Financial Measures" on page 239
NBFC	Non-Banking Financial Company
NEFT	National Electronic Funds Transfer
Net Worth	Net Worth as defined under Regulation 2(1)(hh) of the SEBI ICDR Regulations, i.e., the aggregate value of the paid-up share capital and all reserves created out of the profits and securities premium account and debit or credit balance of profit and loss account, after deducting the aggregate value of the accumulated losses, deferred expenditure and miscellaneous expenditure not written off, but does not include reserves created out of revaluation of assets, write-back of depreciation and amalgamation. Also see "Certain Conventions, Presentation of Financial, Industry and Market Data and Currency of Presentation—Non-GAAP Financial Measures" on page 239
NPCI	National Payments Corporation of India
NRI	Person resident outside India, who is a citizen of India or a person of Indian origin, and shall have the meaning ascribed to such term in the Foreign Exchange Management (Deposit) Regulations, 2016 or an overseas citizen of India cardholder within the meaning of Section 7(A) of the Citizenship Act, 1955
NSDL	National Securities Depository Limited
NSE	National Stock Exchange of India Limited
"OCB" or "Overseas Corporate Body"	A company, partnership, society or other corporate body owned directly or indirectly to the extent of at least 60% by NRIs including overseas trusts, in which not less than 60% of beneficial interest is irrevocably held by NRIs directly or indirectly and which was in existence on October 3, 2003 and immediately before such date had taken benefits under the general permission granted to OCBs under FEMA. OCBs are not allowed to invest in the Offer
p.a.	Per annum
P/E Ratio	Price to Earnings ratio
PAN	Permanent Account Number
RBI	The Reserve Bank of India
RBI Act	The Reserve Bank of India Act, 1934
Regulation S	Regulation S under the U.S. Securities Act
RoU	Right-of-use
"RoNW" or "Return on Net Worth"	Profit after tax attributable to equity shareholders of our Company divided by Net Worth (total equity) of our Company for the year. For a brief explanation on the calculation of RoNW, see "Other Financial Information" on page 232. Also see "Certain Conventions, Presentation of Financial, Industry and Market Data and Currency of Presentation—Non-GAAP Financial Measures" on page 239
RTGS	Real Time Gross Settlement
SCRA	Securities Contracts (Regulation) Act, 1956
SCRR	Securities Contracts (Regulation) Rules, 1957
SCORES	SEBI Complaints Redress System
SEBI	Securities and Exchange Board of India constituted under the SEBI Act
SEBI Act	Securities and Exchange Board of India Act, 1992
SEBI AIF Regulations	Securities and Exchange Board of India (Alternative Investment Funds) Regulations, 2012
SEBI BTI Regulations	Securities and Exchange Board of India (Bankers to an Issue) Regulations, 1994
SEBI FPI Regulations	Securities and Exchange Board of India (Foreign Portfolio Investors) Regulations, 2019
SEBI FVCI Regulations	Securities and Exchange Board of India (Foreign Venture Capital Investors) Regulations, 2000
SEBI ICDR Regulations	Securities and Exchange Board of India (Issue of Capital and Disclosure Requirements) Regulations, 2018

Term	Description
SEBI Listing Regulations	Securities and Exchange Board of India (Listing Obligations and Disclosure Requirements) Regulations, 2015
SEBI Merchant Bankers Regulations	Securities and Exchange Board of India (Merchant Bankers) Regulations, 1992
SEBI SBEB Regulations	Securities and Exchange Board of India (Share Based Employee Benefits) Regulations, 2014
SEBI VCF Regulations	Securities and Exchange Board of India (Venture Capital Fund) Regulations, 1996 as repealed pursuant to the SEBI AIF Regulations
SME	Small and Medium Enterprises
State Government	The government of a state in India
Stock Exchanges	BSE and NSE
STT	Securities Transaction Tax
Systemically Important NBFC	Systemically important non-banking financial company as defined under Regulation 2(1)(iii) of the SEBI ICDR Regulations
Takeover Regulations	Securities and Exchange Board of India (Substantial Acquisition of Shares and Takeovers) Regulations, 2011
TAN	Tax deduction account number
U.S. GAAP	Generally Accepted Accounting Principles (as adopted by the U.S. Securities and Exchange Commission)
U.S. Securities Act	United States Securities Act of 1933, as amended
"U.S.' or "US" or "USA" or "United States"	United States of America
"USD" or "US\$" or "U.S.\$" or "\$"	United States Dollars
VCFs	Venture Capital Funds as defined in and registered with SEBI under the SEBI VCF Regulations
Water Act	Water (Prevention and Control of Pollution) Act, 1974

SUMMARY OF THIS DRAFT RED HERRING PROSPECTUS

The following is a general summary of the terms of the Offer and is neither exhaustive, nor purports to contain a summary of all the disclosures in this Draft Red Herring Prospectus, or all details relevant to prospective investors. This summary should be read in conjunction with, and is qualified in its entirety by, the more detailed information appearing elsewhere in this Draft Red Herring Prospectus, including "Risk Factors", "Objects of the Offer", "Our Business", "Industry Overview", "Outstanding Litigation and Material Developments", "Description of Equity Shares and Terms of Articles of Association" and "Offer Procedure" on pages 24, 82, 114, 90, 279, 320 and 304 respectively.

Primary business of our Company

Our Company is one of the leading players in the Indian decorative aesthetics industry in terms of revenue in Fiscal 2020 and as at March 31, 2021, offered the widest range of aesthetics products in India, according to the CRISIL Report. We are a "design-to-delivery" aesthetics solutions provider with the ability to design, develop and manufacture a diverse product portfolio. We cater to the requirements of the two-wheeler, passenger vehicle, commercial vehicle, consumer appliance, medical devices, farm equipment and sanitary ware industries. We differentiate ourselves on the basis of the wide range of our product portfolio, quality of our product offerings, our product design and development capabilities and the strength of our relationships with customers located across various industries globally.

Industry in which our Company operates

The Indian aesthetics products industry generated ₹19.90 billion in revenue in Fiscal 2021. The aesthetics products industry is expected to benefit from the increasing use by consumers of premium, aesthetically superior and technologically advanced products. Advances in technology has increased realizations for aesthetic product manufacturers. The growth of the Indian decorative aesthetics market in value terms is expected to surpass volume growth in demand for two-wheeler, passenger vehicle and consumer durables over the Fiscal 2021 to Fiscal 2026 period. and is expected to grow at a CAGR of approximately 20.00% over the same period to reach approximately ₹49.20 billion by Fiscal 2026. The global aesthetics industry is expected to follow a similar trend. (Source: CRISIL Report.)

Names of our Promoters

Our Promoters are Evergraph Holdings Pte. Ltd. and K.A. Joseph.

Offer size

Offer of Equity Shares by way of Offer for Sale by	Up to [•] Equity Shares aggregating up to ₹8,000 million
the Selling Shareholders ⁽¹⁾⁽²⁾	

- (1) The Offer has been authorized by a resolution of our Board of Directors at their meeting held on June 30, 2021. Further, our Board has taken on record the approval for the Offer for Sale by the Selling Shareholders pursuant to its resolution dated July 12, 2021. For details on the authorisations of the Selling Shareholders in relation to the Offer for Sale, see "The Offer" on page 56.
- (2) Each of the Selling Shareholders, severally and not jointly, confirm that the Equity Shares being offered by such Selling Shareholder have been held for a period of at least one year immediately preceding the date of filing this Draft Red Herring Prospectus with the SEBI, and are otherwise eligible for being offered for sale pursuant to the Offer in terms of the SEBI ICDR Regulations. The Selling Shareholders, severally and not jointly, confirm that they have authorised and consented to participate in the Offer for Sale, and to offer their respective portion of the Offered Shares, in the manner disclosed in "The Offer" on page 56.

The Offer shall constitute [•]% of the post Offer paid up Equity Share capital of our Company.

Objects of the Offer

The objects of the Offer are to achieve the benefits of listing the Equity Shares on the Stock Exchanges and to carry out the Offer for Sale of up to [●] Equity Shares aggregating up to ₹8,000.00 million by the Selling Shareholders. For further details, see "Objects of the Offer" on page 82.

Aggregate pre-Offer shareholding of Promoters, Promoter Group and Selling Shareholders

The aggregate pre-Offer shareholding of our Promoters, Promoter Group and Selling Shareholders as a percentage of the pre-Offer paid-up Equity Share capital of our Company is set out below:

Sr. No.	Name of the Shareholder	No. of Equity Shares held	Percentage of the pre-Offer paid up Equity Share capital (%)	
Promoters/	Selling Shareholders			
1.	Evergraph	23,700,000	77.86	
2.	K.A. Joseph	6,311,760	20.74	
	Total (A)	30,011,760	98.60	
Promoter Group				

Sr. No.	Name of the Shareholder	No. of Equity Shares held	Percentage of the pre-Offer paid up Equity Share capital (%)
1.	Daisy Joseph	80,000	0.26
2.	Kevin K. Joseph	100	Negligible
3.	Nikita Joseph	100	Negligible
	Total (B)	80,200	0.26
	Total (A+B)	30,091,960	98.86

For further details, see "Capital Structure" on page 72.

Summary of Restated Financial Information

A summary of the financial information of our Company as per the Restated Financial Information is as follows:

(in ₹ million)

Particulars	As at and for the Fiscal ended		
	March 31, 2021	March 31, 2020	March 31, 2019 (proforma)
Equity share capital	304.38	304.38	304.38
Net worth ⁽¹⁾	3,152.16	2,796.50	2,385.57
Revenue from operations	2,516.16	2,161.73	2,372.52
Profit for the year	477.65	412.85	376.01
Earnings per share (₹ / share) (basic and diluted)	15.69	13.56	12.35
Net asset value per share ⁽²⁾ (₹)	103.55	91.87	78.37
Total borrowings (current and non-current	92.07	61.70	232.89
borrowings as per balance sheet)			

⁽¹⁾ Net Worth means aggregate of equity share capital and other equity.

For details of key non-GAAP financial measures and performance indicators presented in this Draft Red Herring Prospectus, along with a brief explanation of their calculation, see "Management's Discussion and Analysis of Financial Conditional and Results of Operations—Non-GAAP Measures", "Certain Conventions, Presentation of Financial, Industry and Market Data and Currency of Presentation—Non-GAAP Financial Measures" and "Definitions and Abbreviations" on pages 238, 18 and 1, respectively.

Summary of Proforma Condensed Consolidated Financial Information

A summary of the financial information of our Company as per the Proforma Condensed Consolidated Financial Information is as follows:

(in ₹ million)

Particulars	As at and for the fiscal year ended	
	March 31, 2021	
Equity share capital	304.38	
Net worth	3,152.16	
Revenue from operations	3,201.42	
Profit for the year	519.81	
Earnings per share (₹ / share)		
- Basic	17.08	
- Diluted	17.08	
Net asset value per share (₹)	103.55	
Total borrowings (current and non-current borrowings as per balance sheet)	131.00	

For details of key non-GAAP financial measures and performance indicators presented in this Draft Red Herring Prospectus, along with a brief explanation of their calculation, see "Management's Discussion and Analysis of Financial Conditional and Results of Operations—Non-GAAP Measures", "Certain Conventions, Presentation of Financial, Industry and Market Data and Currency of Presentation—Non-GAAP Financial Measures" and "Definitions and Abbreviations" on pages 238, 18 and 1, respectively.

Qualifications by the Statutory Auditors which have not been given effect to in the Restated Financial Information

There are no qualifications by the Statutory Auditors which have not been given effect to in the Restated Financial Information. For details in relation to non-adjusting items in relation to the Companies (Auditor's Report) Order, 2016, please refer to "Restated Financial Information – Annexure VI – Part A: Restatement adjustment to audited financial statement – Non-adjusting items" on page 196.

⁽²⁾ NAV per equity share represents total equity as at the end of the fiscal year, as restated, divided by the number of Equity Shares outstanding at the end of the year.

Summary of outstanding litigations

A summary of outstanding litigation proceedings involving our Company, Subsidiary, Promoters and Directors as at the date of this Draft Red Herring Prospectus is provided below. Please note that litigation for Group Companies has not been disclosed since our Company does not have any Group Companies.

Type of proceedings	Number of cases	Amount (in ₹ million)*		
Litigation against our Company				
Material civil litigation	1#	12.33		
Tax matters	5	19.75		
Litigation by our Company				
Material civil litigation	3#	27.33		
Litigation against our Subsidiary				
Tax matters	12	0.95		
Litigation against our Promoters				
Material civil litigation	1#	Not quantifiable		
Litigation by our Promoters				
Material civil litigation	2#	12.33		
Litigation against our Directors				
Material civil litigation	1#	Not quantifiable		
Litigation by our Directors				
Material civil litigation	2#	12.33		

To the extent quantifiable, excluding interest and penalty thereon.

For further details, see "Outstanding Litigation and Material Developments" on page 279.

Risk factors

Investors should see "Risk Factors" on page 24 to have an informed view before making an investment decision.

Summary of contingent liabilities

The following is a summary table of our contingent liabilities as at March 31, 2021 as per Ind AS 37 – Provision, Contingent Liabilities and Contingent:

(₹ in million)

Particulars	As of March 31, 2021
i) Capital Commitments	
Estimated amounts of contracts remaining to be executed on capital account and not provided for	4.03
ii) Contingent liabilities	
Guarantee deposits with banks	0.10
Claim towards freehold land	20.40

For further details of our contingent liabilities as per Ind AS 37 – Provision, Contingent Liabilities and Contingent Assets, see "Restated Financial Information – Annexure VII – Note 39 – Commitments and Contingent Liabilities" on page 221.

Summary of related party transactions

The details of related party transactions of our Company for the fiscal years ended March 31, 2021, 2020 and 2019, as per Ind AS 24 – Related Party Disclosures, read with the SEBI ICDR Regulations, as per the Restated Financial Information are set forth below:

Summary of significant transactions with related parties by our Company:

(₹ in million)

Particulars	Type of transaction	For the year ended March 31, 2021	For the year ended March 31, 2020	For the year ended March 31, 2019 (proforma)
Kazi Arif Uz Zaman	Professional fees	3.50	-	_
Evergraph	Interim dividend paid*	94.80	-	_
K.A. Joseph	Interim dividend paid*	25.25	-	_
Daisy Joseph	Interim dividend paid*	0.32	-	_
SCPL	Interim dividend paid*	1.39	-	-
Total		125.26	-	_

[#] Each of these legal proceedings and two of the material civil litigations by our Company relate to the disputes regarding our Company's vacant freehold land located at survey no. 5/11 (old survey no. 5/1), Thalaghattapura Village, Uttarahalli Hobli, Bangalore South Taluk.

Compensation of Key Management Personnel*:

(₹ in million)

Particulars	For the year ended March 31, 2021	For the year ended March 31, 2020	For the year ended March 31, 2019 (proforma)
K.A. Joseph	24.12	24.12	22.97
Sanjay Thapar	24.12	24.12	21.78
	48.24	48.24	44.75

As the liability for gratuity and compensated leave absences is provided on an actuarial basis for our Company as a whole, the amount pertaining to the directors are not included above. Entire amount pertains to short term employee benefits in the nature of salary paid.

For further details, see "Restated Financial Information – Annexure VII – Note 37: Related Party Disclosure" on page 220.

Financing Arrangements

There have been no financing arrangements whereby the Promoters, members of our Promoter Group, directors of our Promoters, our Directors, and their relatives have financed the purchase by any other person of securities of our Company during a period of six months immediately preceding the date of filing of this Draft Red Herring Prospectus.

Weighted average price at which the Equity Shares were acquired by the Promoters and the Selling Shareholders in the last one year preceding the date of this Draft Red Herring Prospectus

None of our Promoters (which includes the Selling Shareholders) have acquired any Equity Shares in the one year preceding the date of this Draft Red Herring Prospectus.

Average cost of acquisition of Equity Shares by our Promoters and Selling Shareholders

The average cost of acquisition of Equity Shares held by our Promoters (which includes the Selling Shareholders), as on date of this Draft Red Herring Prospectus, is set forth in the table below:

Name	Number of Equity Shares held as on date	Average cost of acquisition per Equity Share (in ₹)#	
Promoters (which includes the Selling Shareholders)			
Evergraph Holdings Pte. Ltd.	23,700,000	88.15	
K.A. Joseph	6,311,760	9.95	

[#] As certified by Ramanand & Associates, Chartered Accountants, by way of their certificate dated July 27, 2021.

Details of pre-IPO Placement

Our Company does not contemplate any pre-IPO placement from the date of this Draft Red Herring Prospectus until the listing of the Equity Shares.

Issue of Equity Shares for consideration other than cash in the last one year

Our Company has not issued any Equity Shares for consideration other than cash in the one year preceding the date of this Draft Red Herring Prospectus.

Split or Consolidation of Equity Shares in the last one year

Our Company has not undertaken a split or consolidation of the Equity Shares in the one year preceding the date of this Draft Red Herring Prospectus.

CERTAIN CONVENTIONS, PRESENTATION OF FINANCIAL, INDUSTRY AND MARKET DATA AND CURRENCY OF PRESENTATION

Certain Conventions

All references in this Draft Red Herring Prospectus to "India" are to the Republic of India and all references herein to the "Government", "Indian Government", "GoI", "Central Government" or the "State Government" are to the Government of India, central or state, as applicable. All references to the "US", "U.S.", "USA" or the "United States" are to the United States of America and its territories and possessions, including any state of the United States of America, Puerto Rico, the U.S. Virgin Islands, Guam, American Samoa, Wake Island and the Northern Mariana Islands and the District of Columbia.

Unless otherwise specified, any time mentioned in this Draft Red Herring Prospectus is in Indian Standard Time. Unless indicated otherwise, all references to a year in this Draft Red Herring Prospectus are to a calendar year. Further, unless stated otherwise, all references to page numbers in this Draft Red Herring Prospectus are to the page numbers of this Draft Red Herring Prospectus.

Financial Data

Unless stated otherwise or the context otherwise requires, the financial data in this Draft Red Herring Prospectus is derived from the Restated Financial Information of our Company as at and for the financial years ended March 31, 2021, March 31, 2020, and March 31, 2019 (proforma), comprising (i) the restated statement of asset and liabilities as at March 31, 2021, March 31, 2020, and March 31, 2019 (proforma), (ii) the restated statement of profit and loss (including other comprehensive income), the restated statement of changes in equity and the restated statement of cash flows for each of the financial years ended March 31, 2021, March 31, 2020, and March 31, 2019 (proforma), and (iii) notes and annexures thereto, each prepared in accordance with Ind AS, the requirements of Section 26 of Part I of Chapter III of the Companies Act, the SEBI ICDR Regulations and the Guidance Note on Reports in Company Prospectuses (Revised 2019) issued by the ICAI (the "Guidance Note"), each as amended from time to time.

We transitioned to the Ind AS with a transition date of April 1, 2019. Our financial statements as at and for the financial year ended March 31, 2021 are the first that we have prepared in accordance with Ind AS. Our Restated Financial Information includes the financial statements of our Company as at and for the financial years end March 31, 2019, prepared on a proforma basis in accordance with the SEBI Circular SEBI/HO/CFD/DIL/CIR/P/2016/47 dated March 31, 2016. For further information on our Company's financial information, see "Financial Information" on page 174.

There are significant differences between Ind AS, Indian GAAP, U.S. GAAP and IFRS. Our Company does not provide reconciliation of its financial information to IFRS or U.S. GAAP. Our Company has not attempted to explain those differences or quantify their impact on the financial information included in this Draft Red Herring Prospectus and it is urged that you consult your own advisors regarding such differences and their impact on our Company's financial information. For details in connection with risks involving differences between Ind AS, U.S. GAAP and IFRS, see "Risk Factors – 56. Significant differences exist between Ind AS used to prepare our financial information and other accounting principles, such as IFRS and U.S. GAAP, with which investors may be more familiar". The degree to which the financial information included in this Draft Red Herring Prospectus will provide meaningful information is entirely dependent on the reader's level of familiarity with Indian accounting policies and practices, the Companies Act and the SEBI ICDR Regulations. Any reliance by persons not familiar with Indian accounting policies and practices on the financial disclosures presented in this Draft Red Herring Prospectus should accordingly be limited.

Our Company acquired a subsidiary, i.e., Exotech (such acquisition, the "Exotech Acquisition"), on April 5, 2021. Accordingly, we have included in this Draft Red Herring Prospectus the proforma condensed consolidated financial information of our Company (to be read in conjunction with "Management's Discussion and Analysis of Financial Conditional and Results of Operations—Exotech Acquisition and Basis of Preparation of the Proforma Condensed Consolidated Financial Information" on page 238) as at and for the financial year ended March 31, 2021, to illustrate the impact of the Exotech Acquisition on our Company's financial position as at March 31, 2021 and our Company's financial performance for the year ended March 31, 2021, as if the acquisition had taken place at an earlier date selected in accordance with the SEBI ICDR Regulations (the "Proforma Condensed Consolidated Financial Information"). The Proforma Condensed Consolidated Financial Information has been prepared in accordance with Ind AS, the Guidance Note and the relevant provisions of the SEBI ICDR Regulations. References in this Draft Red Herring Prospectus to "Proforma Fiscal 2021" are to financial information extracted or derived from the Proforma Condensed Consolidated Financial Information.

For further details, see "—Proforma Condensed Consolidated Financial Information" on page 270; "History and Certain Corporate Matters — Material acquisitions or divestments of business or undertakings, mergers, amalgamations or revaluation of assets in the last 10 years" on page 149; and "Risk Factors — 35. The Proforma Condensed Consolidated Financial Information included in this DRHP to reflect the impact of the Exotech Acquisition is not indicative of our future financial condition or financial performance." on page 43.

Certain financial information with respect to our Subsidiary included in this Draft Red Herring Prospectus has been extracted or derived from our Subsidiary's audited financial statements.

Unless the context otherwise indicates, any percentage or amounts, with respect to financial information of our Company in this Draft Red Herring Prospectus have been derived from the Restated Financial Information.

Our Company's Financial Year commences on April 1 and ends on March 31 of the next year. Accordingly, all references to a particular Financial Year, unless stated otherwise, are to the 12 month period ended on March 31 of that year.

In this Draft Red Herring Prospectus, any discrepancies in any table between the total and the sums of the amounts listed are due to rounding off. All figures in decimals have been rounded off to the second decimal and all the percentage figures have been rounded off to two decimal places. Further, any figures sourced from third-party industry sources may be rounded off to other than two decimal points to conform to their respective sources. In certain instances, (i) the sum or percentage change of such numbers may not conform exactly to the total figure given; and (ii) the sum of the numbers in a column or row in certain tables may not conform exactly to the total figure given for that column or row.

Non-GAAP Financial Measures

We use certain supplemental non-GAAP measures to review and analyze our financial and operating performance from period to period, and to evaluate our business. Although these non-GAAP measures are not a measure of performance calculated in accordance with applicable accounting standards, our Company's management believes that they are useful to an investor in evaluating us because they are widely used measures to evaluate a company's operating and financial performance.

Presentation of these non-GAAP financial measures and key performance indicators should not be considered in isolation from, or as a substitute for, analysis of our historical financial performance, as reported and presented in our Restated Financial Information or the Proforma Condensed Consolidated Financial Information set out in this Draft Red Herring Prospectus.

These non-GAAP financial measures are not defined under Ind AS, are not presented in accordance with Ind AS and have limitations as analytical tools which indicate, among other things, that they do not reflect our cash expenditures or future requirements for capital expenditure or contractual commitments; changes in, or cash requirements for, our working capital needs; and the finance cost, or the cash requirements necessary to service our debt. These non-GAAP financial measures may differ from similar titled information used by other companies, including peer companies, who may calculate such information differently and hence their comparability with those used by us may be limited. Therefore, these non-GAAP financial measures should not be viewed as substitutes for performance or profitability measures under Ind AS or as indicators of our operating performance, cash flows, liquidity or profitability.

The key non-GAAP financial measures presented in this Draft Red Herring Prospectus include FCFF, EBIT, EBITDA, EBITDA Margin, PAT Margin, RoE, RoCE, NAV, Net Worth, Capital Employed and RoNW. For their definitions and a brief explanation of their calculation, see "Definitions and Abbreviations", "Other Financial Information" and "Management's Discussion and Analysis of Financial Conditional and Results of Operations—Non-GAAP Measures" on pages 1, 232 and 238, respectively.

Currency and Units of Presentation

All references to:

- "Rupees" or "₹" or "INR" or "Rs." are to Indian Rupee, the official currency of the Republic of India;
- "USD" or "U.S.\$" or "US\$" or "\$" are to United States Dollar, the official currency of the United States of America;

Except otherwise specified, our Company has presented certain numerical information in this Draft Red Herring Prospectus in "million" and "billion" units or in whole numbers where the numbers have been too small to represent in such units. One million represents 1,000,000 and one billion represents 1,000,000,000.

Figures sourced from third-party industry sources may be expressed in denominations other than millions or may be rounded off to other than two decimal points in the respective sources, and such figures have been expressed in this Draft Red Herring Prospectus in such denominations or rounded-off to such number of decimal points as provided in such respective sources.

Exchange Rates

This Draft Red Herring Prospectus contains conversion of certain other currency amounts into Rupees that have been presented solely to comply with the SEBI ICDR Regulations. These conversions should not be construed as a representation that these currency amounts could have been, or can be converted into Indian Rupees, at any particular rate or at all.

The following table sets forth, for the periods indicated, information with respect to the exchange rate between the Rupee and other currencies:

Currency	As at*		
	March 31, 2021	March 31, 2020	March 31, 2019
1 USD	73.50	75.39	69.17

Source: RBI reference rate and Financial Benchmarks India Private Limited reference rate

Industry and Market Data

Unless stated otherwise, industry and market data used in this Draft Red Herring Prospectus has been obtained or derived from the report titled "Assessment of Select Aesthetic Components" issued in June 2021, prepared by CRISIL (the "CRISIL Report"), which was commissioned on February 26, 2021 and paid for by our Company for the purposes of confirming our understanding of the aesthetics industry exclusively in connection with the Offer. For risks in relation to commissioned reports, see "Risk Factors – 46. This Draft Red Herring Prospectus contains information from industry sources including the industry report commissioned from CRISIL. Investors are advised not to place undue reliance on such information" on page 47.

Industry publications generally state that the information contained in such publications has been obtained from publicly available documents from various sources believed to be reliable but their accuracy, completeness and underlying assumptions are not certain and their reliability cannot be assured. Although we believe the industry and market data used in this Draft Red Herring Prospectus is reliable, it has not been independently verified by us, the Selling Shareholders, the Book Running Lead Managers, or any of their respective affiliates or advisors. The data used in these sources may have been re-classified by us for the purposes of presentation. Data from these sources may also not be comparable.

In accordance with the SEBI ICDR Regulations, "Basis for Offer Price" on page 84 includes information relating to our peer group companies. Such information has been derived from publicly available sources, and neither we, nor the Book Running Lead Managers or any of their affiliates have independently verified such information. Accordingly, no investment decision should be made solely on the basis of such information.

The extent to which the market and industry data used in this Draft Red Herring Prospectus is meaningful depends on the reader's familiarity with and understanding of the methodologies used in compiling such data. There are no standard data gathering methodologies in the industry in which business of our Company is conducted, and methodologies and assumptions may vary widely among different industry sources.

Such data involves risks, uncertainties and numerous assumptions and is subject to change based on various factors, including those discussed in "Risk Factors" on page 24. Accordingly, investment decisions should not be based solely on such information.

Disclaimer of CRISIL

This Draft Red Herring Prospectus contains data and statistics from the CRISIL Report issued in June 2021, which is subject to the following disclaimer:

"CRISIL Research, a division of CRISIL Limited ("CRISIL") has taken due care and caution in preparing the CRISIL Report based on the information obtained by CRISIL from sources which it considers reliable ("Data"). CRISIL does not guarantee the accuracy, adequacy or completeness of the Data or the CRISIL Report and is not responsible for any errors or omissions or for the results obtained from the use of the Data or the CRISIL Report. The CRISIL Report is not a recommendation to invest or disinvest in any entity covered in the CRISIL Report and no part of the CRISIL Report should be construed as an expert advice or investment advice or any form of investment banking within the meaning of any law or regulation. CRISIL especially states that it has no liability whatsoever to the subscribers / users / transmitters/ distributors of the CRISIL Report. Without limiting the generality of the foregoing, nothing in the CRISIL Report is to be construed as CRISIL providing or intending to provide any services in jurisdictions where CRISIL does not have the necessary permission and/or registration to carry out its business activities in this regard. Our Company will be responsible for ensuring compliances and consequences of noncompliances for use of the CRISIL Report or part thereof outside India. CRISIL Research operates independently of, and does not have access to information obtained by CRISIL Ratings Limited or CRISIL Risk and Infrastructure Solutions Ltd ("CRIS"), which may, in their regular operations, obtain information of a confidential nature. The views expressed in this Report are that of CRISIL Research and not of CRISIL Ratings Limited or CRIS. No part of the CRISIL Report may be published/reproduced in any form without CRISIL's prior written approval."

Notice to Prospective Investors

The Equity Shares have not been recommended by any U.S. federal or state securities commission or regulatory authority. Furthermore, the foregoing authorities have not confirmed the accuracy or determined the adequacy of this Draft Red Herring Prospectus or approved or disapproved the Equity Shares. Any representation to the contrary is a criminal offence in the United States. In making an investment decision, investors must rely on their own examination of our Company and the terms of this Offer, including the merits and risks involved. The Equity Shares offered in the Offer have not been and will not be registered

^{*} In case last day of any of the respective years/periods is a public holiday, the previous working day, not being a public holiday, has been considered.

under the U.S. Securities Act of 1933, as amended ("U.S. Securities Act") or any state securities laws in the United States, and unless so registered, may not be offered or sold within the United States, except pursuant to an exemption from, or in a transaction not subject to, the registration requirements of the U.S. Securities Act and in accordance with any applicable U.S. state securities laws. Accordingly, the Equity Shares are being offered and sold outside the United States in 'offshore transactions' in compliance with Regulation S under the U.S. Securities Act and the applicable laws of the jurisdictions where such offers and sales are made.

FORWARD-LOOKING STATEMENTS

This Draft Red Herring Prospectus contains certain "forward-looking statements". All statements contained in this Draft Red Herring Prospectus that are not statements of historical fact constitute "forward looking statements". All statements regarding our expected financial condition and results of operations, business, plans and prospects are "forward-looking statements". These forward-looking statements generally can be identified by words or phrases such as "aim", "anticipate", "believe", "expect", "estimate", "intend", "likely to", "seek to", "shall", "objective", "plan", "propose", "project", "will", "will continue", "will pursue" or other words or phrases of similar import. Similarly, statements that describe our strategies, objectives, plans or goals are also forward-looking statements. All forward-looking statements are subject to risks, uncertainties, expectations and assumptions about us that could cause actual results to differ materially from those contemplated by the relevant forward-looking statement.

Actual results may differ materially from those suggested by forward-looking statements due to risks or uncertainties associated with expectations relating to and including, regulatory changes pertaining to the industries in India in which we operate and our ability to respond to them, our ability to successfully implement our strategy, our growth and expansion, technological changes, our exposure to market risks, general economic and political conditions in India which have an impact on its business activities or investments, the monetary and fiscal policies of India, inflation, deflation, unanticipated turbulence in interest rates, foreign exchange rates, equity prices or other rates or prices, the performance of the financial markets in India and globally, changes in domestic laws, regulations and taxes and changes in competition in the industries in which we operate.

Certain important factors that could cause actual results to differ materially from our expectations include, but are not limited to, the following:

- The coronavirus disease (COVID-19) pandemic, or a similar public health threat, and the measures taken by the government to curb its spread;
- Loss of any of our key customers or significant reduction in production and sales of, or demand for our products from, our significant customers;
- A decline in performance, in India or globally, of the automotive industry and consumer appliance industry and cyclical and seasonal nature of automotive sales and production;
- Failure to anticipate, identify, understand and respond timely to evolving technological and market trends and preferences and to adapt to major changes and shifts in the aesthetics industry;
- Increased competition, lack of firm long term commitment agreements with our customers or suppliers, counterparty credit risk, volatility in the price of raw materials and pricing pressure from customers;
- Loss of or the inability to attract and retain any of senior management and other key personnel with technical expertise;
- Failure to successfully integrate and manage Exotech or other strategic alliances or acquisitions;
- Compliance with, and changes in labor, workplace safety, health and environmental laws and regulations;
- Failure to comply with quality standards may lead to cancellation of existing and future orders, product recalls, product liability, warranty claims and other disputes and claims;
- Failure to successfully integrate and manage Exotech or other strategic alliances or acquisitions;
- Operating risks related to, and shutdown of, manufacturing and warehousing facilities; and
- Political, economic or other factors that are beyond our control, deterioration in the global economy or any slowdown
 in the Indian economy, increase in interest rates, high rates of inflation, fluctuations in foreign currency exchange
 rates, change in the trade policies, civil unrest, acts of violence, terrorist attacks, regional conflicts or situations or war.

For details regarding factors that could cause actual results to differ from expectations, see "Risk Factors", "Our Business" and "Management's Discussion and Analysis of Financial Condition and Results of Operations" on pages 24, 114 and 236, respectively. By their nature, certain market risk disclosures are only estimates and could be materially different from what actually occurs in the future. As a result, actual future gains or losses could materially differ from those that have been estimated and are not a guarantee of future performance.

There can be no assurance to Bidders that the expectations reflected in these forward-looking statements will prove to be correct. Given these uncertainties, Bidders are cautioned not to place undue reliance on such forward-looking statements and not to regard such statements to be a guarantee of our future performance.

Forward-looking statements reflect current views as on the date of this Draft Red Herring Prospectus and are not a guarantee of future performance. These statements are based on our management's beliefs and assumptions, which in turn are based on currently available information. Although we believe the assumptions upon which these forward-looking statements are based are reasonable, any of these assumptions could prove to be inaccurate, and the forward-looking statements based on these assumptions could be incorrect. Given these uncertainties, investors are cautioned not to place undue reliance on such forward-looking statements and not to regard such statements as a guarantee of future performance. Neither our Company, the Selling Shareholders, our Directors, the Book Running Lead Managers nor any of their respective affiliates have any obligation to update or otherwise revise any statements reflecting circumstances arising after the date hereof or to reflect the occurrence of underlying events, even if the underlying assumptions do not come to fruition. In accordance with the SEBI ICDR Regulations, our Company will ensure that the Bidders in India are informed of material developments until the time of the grant of listing and trading permission by the Stock Exchanges for the Offer.

SECTION II: RISK FACTORS

An investment in Equity Shares involves a high degree of risk. Potential Investors should carefully consider all the information in this Draft Red Herring Prospectus, including the risks and uncertainties described in this section, before making an investment in the Equity Shares. In addition, we have described the risks and uncertainties that our management believes are material to us, the Equity Shares or the aesthetics industry, but such risks and uncertainties are not exhaustive, and additional risks and uncertainties not presently known to us, or which we currently deem to be immaterial, may arise or may become material in the future. If one, or a combination of any of such risks occurs, our business, financial condition, results of operations and prospects could suffer, the trading price of the Equity Shares could decline, and you may lose all or a part of your investment. Unless specified in the relevant risk factors below, we are not in a position to quantify the financial or other implication of any of the risks mentioned in this section. In making an investment decision, investors must rely on their own examination of us and the terms of the Offer including the merits and the risks involved. To obtain a complete understanding of our business, see "Our Business", "Industry Overview", "Financial Information" and "Management's Discussion and Analysis of Financial Condition and Result of Operations" beginning on pages 114, 90, 174 and 236, respectively. Any potential purchaser of the Equity Shares should pay attention to the fact that we are incorporated under the laws of India, and are governed by a legal and regulatory environment which may differ in certain respects from that of other countries.

Our Company completed the Exotech Acquisition on April 5, 2021. Accordingly, the Proforma Condensed Consolidated Financial Information has been included in this Draft Red Herring Prospectus to show the impact of the Exotech Acquisition on our Company, its financial performance and financial condition. For further information, see "Proforma Condensed Consolidated Financial Information" on page 270. In this Draft Red Herring Prospectus, unless specified otherwise, any reference to the "the Company" or "our Company" refers to S.J.S. Enterprises Limited, on a standalone basis, and a reference to "we", "us" or "our": (1) for any period prior to April 1, 2021 is a reference to our Company on a standalone basis, and (2) for any period after April 1, 2021 is a reference to our Company together with our Subsidiary, on a consolidated basis, reflecting the effects of the Exotech Acquisition.

This Draft Red Herring Prospectus also contains forward-looking statements that involve risks and uncertainties. Our results could differ materially from those anticipated in these forward-looking statements as a result of certain factors, including the considerations described below and elsewhere in this Draft Red Herring Prospectus. For details, see "Forward-Looking Statements" on page 22.

The industry related information contained in this section is derived or extracted from the CRISIL Report which has been commissioned, and paid for, by our Company for the purposes of confirming our understanding of the aesthetics industry exclusively in connection with the Offer. Neither we nor the BRLMs nor any other person connected with the Offer has independently verified this information. Also see "Industry Overview" and "—46. This Draft Red Herring Prospectus contains information from industry sources including the industry report commissioned from CRISIL. Investors are advised not to place undue reliance on such information." on page 90 and 47, respectively.

Risks relating to our Company, our business and industry

1. The coronavirus disease (COVID-19) and the measures taken by the government to curb its spread could materially and adversely affect our business, financial condition and results of operations. The extent to which the COVID-19 pandemic will impact our business, operations and financial performance is uncertain and cannot be predicted.

In response to the outbreak of a novel strain of coronavirus (COVID-19), the governments of many countries, including India, have taken preventive or protective actions, such as prohibiting people from assembling in heavily populated areas, instituting quarantines, issuing advisories and imposing country or state wide lockdowns, including restrictions on travel and temporary closure of business operations, restricting the types of businesses that may continue to operate, 'stay-at-home' orders, and enforcing increased remote working protocols. India imposed a nationwide lockdown beginning on March 25, 2020, which has been subject to successive extensions. Most state governments in India have also announced state level lockdowns from time to time to curb the spread of COVID-19. While there have been multiple relaxations and calibrated easing of lockdown measures by the government, lockdowns and other similar restrictions have been reintroduced by most state governments in India from time to time. We cannot predict if stricter lockdowns or other restrictions will not be re-introduced or extended in the future to curb the further spread of COVID-19.

The outbreak of COVID-19 and the measures adopted by governments in various countries to curb its spread have significantly and adversely impacted, and will likely continue to impact, economic activity. The severe disruptions caused by them have contributed to significant volatility in global financial markets and have led to an effective shutdown of large segments of the global economy. A number of governments and organizations have revised GDP growth forecasts for 2021 downwards in response to the economic slowdown caused by the spread of COVID-19, and it is possible that the COVID-19 pandemic will result in a prolonged global economic crisis, stagnation, recession or depression, despite monetary and fiscal interventions by governments and central banks globally. As at the date of this Draft Red Herring Prospectus, the COVID-19 pandemic continues to impact the global economy and accordingly, our business, financial condition and operations continue to be adversely affected.

During Fiscal 2021, on account of the government restrictions in India due to COVID-19 pandemic, our Registered and Corporate Office and operations at our Company's manufacturing facility in Bengaluru were closed for a period of two weeks pursuant to the directives from the central/local authorities. On easing of restrictions imposed pursuant

to the initial lockdown and upon classification of our Company under the essential services category prescribed by the Karnataka state government, it resumed operations in a phased manner as per the Government of India and the Karnataka state government's directives after making arrangements to meet the government's requirements on sanitization, people movement and social distancing.

The effects of the COVID-19 pandemic caused us to modify some of our business practices, including implementation of a work from home regime for certain executives, to the extent possible, and cancellation of physical participation in certain meetings, events and conferences, or substitution with virtual participation. During various lockdowns, we continued paying salaries/wages to all employees and outsourced manpower. The COVID-19 pandemic resulted in a slowdown in the automotive and consumer appliance industries as well as minor disruptions in the supply of raw materials from our domestic and international suppliers. Such disruptions in operations impacted our business performance during the first quarter of Fiscal 2021. While our Company was able to grow its overall business and operations, with a growth of 16.40% in revenue from operations to ₹2,516.16 million in Fiscal 2021 from ₹2,161.73 million in Fiscal 2020, our Subsidiary was adversely impacted by the COVID-19 pandemic in Fiscal 2021. For more details, see "Our Business—Impact of the COVID-19 pandemic" on page 138.

There has been a second wave of COVID-19 in India since April 2021, leading to certain restrictions by the governments in various states of India, including those by the states of Karnataka and Maharashtra where our Company and our Subsidiary operate, respectively. As a result, our business and operations, as well as the business and operations of our customers and suppliers, have been temporarily affected during this period. The ongoing impact of the COVID-19 pandemic and resulting government actions on our business and operations, includes, but is not limited to, the following:

- a complete or partial closure of our operations, or disruptions or restrictions on our ability to conduct our business and our operations;
- our inability to source key raw materials as a result of the temporary or permanent closure of the facilities of suppliers of our key raw materials;
- implementation of staggered or altered work shifts and other social distancing efforts at our manufacturing
 facilities and labour shortages, including because of travel or government restrictions such as stay-at-home
 orders in connection with COVID-19, which could result in decreased productivity and a slowdown in our
 operations;
- impact on our ability to travel and pursue other business opportunities, maintain existing customer relationships and acquire new customer accounts;
- delays in order or in delivery or shipment of our products, which may negatively impact our cash conversion cycle and ability to convert our backlog into cash;
- inability to collect full or partial payments from customers due to deterioration in customer liquidity, including customer bankruptcies or payments to suppliers due to delay in collections or liquidity concerns; and
- extension on credit terms offered to certain customers.

The COVID-19 pandemic may cause additional disruptions to our or our customers' operations if our or their workforce become affected by the pandemic, or quarantined, unable to attend in-person meetings with customers or suppliers in other jurisdictions or are otherwise limited in their ability to travel or work. The potential negative impact on the health of our employees, particularly if a significant number of them or their family members are afflicted by COVID-19, is uncertain, which could result in a deterioration in our ability to ensure business continuity during this disruption.

Our existing insurance coverage may not provide protection for all costs that may arise from all such possible events. We may require additional working capital to fund our operations and future growth, which may or may not be available to us on commercially favourable terms, or at all. The effects of the COVID-19 pandemic may also adversely impact our ability to access debt and equity capital on favourable terms, or at all, and any decline in our future cash flows could adversely impact our ability to comply with the covenants in our credit facilities and other financing agreements and could result in events of default and the acceleration of our indebtedness.

The scale of the COVID-19 pandemic and the speed at which the local and global community has been impacted, may affect our annual revenue growth rates, resulting in certain differences from our historical rates, and we cannot assure you that our future operating results will not fall below expectations if effects of the COVID-19 pandemic continue or intensify further. It is early to assess whether our current business plan will continue to be adequate to address all the evolving challenges arising from the impact of this pandemic to our financial condition and results of operations in future operating periods.

The extent to which the COVID-19 pandemic will impact our business, operations and financial performance will depend on future developments and cannot be predicted. Events beyond our control may unfold in the future, which makes it difficult for us to predict the impact that COVID-19 will have on us, our customers or suppliers in the future and this may affect the underlying assumptions and estimates with respect to demand for our products and services in the future or our ability to meet demands of our customers and may increase our costs of production, which could materially and adversely affect us and our financial performance. There have been instances of resurgence of the COVID-19 pandemic around the world, which has brought about fresh lockdowns and caused further disruptions to economies. Resurgence of the COVID-19 pandemic, or occurrences of other severely communicable diseases, and the actions taken globally to contain them or treat their impact, may adversely affect our business and operations and our ability to achieve our business plans.

2. Loss of any of our key customers or significant reduction in production and sales of, or demand for our products from, our significant customers may materially and adversely affect our business and financial performance.

Out of customers accounting for more than 10% of the revenue from operations in Fiscal 2021, sales to our Company's top customer accounted for 21.49%, 23.99% and 33.59% of its revenue from operations in Fiscals 2021, 2020 and 2019, respectively. Sales to our Company's top five customers (based on revenue in Fiscal 2021) represented 62.66%, 59.73% and 65.90% of its revenue from operations in Fiscals 2021, 2020 and 2019, respectively, and sales to our Company's top 10 customers (based on revenue in Fiscal 2021) represented 87.33%, 86.40% and 85.66% of its revenue from operations in Fiscals 2021, 2020 and 2019, respectively. Our key customers operate primarily in the two-wheeler, passenger vehicle and consumer appliance industries.

Since we are dependent on certain key customers for a significant portion of our sales, the loss of any of such customers or a reduction in demand from such customers, for any reason, including due to loss of contracts, delay in fulfilling existing orders, failure to negotiate acceptable terms in negotiations, disputes or a loss of market share or a downturn in such customers' business, if not suitably replaced with another customer, could adversely affect our business, financial condition and results of operations.

Furthermore, the volume of our business with these customers may vary from period to period. Our business, operations, revenues and profitability may be adversely affected if these customers demand price reductions, set-off any payment obligations or if there is an adverse change in any of our customers' aesthetics procurement strategies, including one that involves moving more work in-house. Our revenues and profitability may also be adversely affected if there's a reduction in our customers' production volumes or if there is a significant reduction in the volume of our business with such customers, or if our customers prefer our competitors over us, and we may not remain the exclusive aesthetics products and solutions provider for certain of our customers.

Our growth depends, among other factors, on the growth of our key customers and we are also exposed to fluctuations in the performance of the industries in which our key customers operate, i.e., automotive and consumer appliances. A decline in our customers' business performance may also lead to a corresponding decrease in demand for our products and services. The volume and timing of sales to our customers may vary due to variation in demand for our customers' products, their attempts to manage their inventory, design changes, changes in their product mix, manufacturing and growth strategy, and macroeconomic factors affecting the economy in general, and our customers in particular. A sustained decline in the demand for products produced by our key customers could prompt them to cut their production volumes, directly affecting the demand from customers for our aesthetics products and services. Unfavourable industry conditions can also result in an increase in commercial disputes and other risks of supply disruption. It is difficult to forecast the success or sustainability of any strategies undertaken by any of our key customers in response to the current economic or industry environment.

Insufficient demand for new products launched by our customers may also prevent growth in demand for our products and services. Similarly, if our key customers do not successfully enter into and retain market share in high-growth segments, we may be prevented from capitalizing on new growth opportunities.

Additionally, as orders for certain of our products catering to the automotive industry are linked to specific models of vehicles and may not generally be interchangeable, the discontinuation of, loss of business with respect to or a lack of commercial success of, a particular vehicle model for which we are a significant supplier could lead to cancellation of orders or loss of business and consequently reduce our sales and affect our estimates of anticipated sales, which could materially and adversely affect our business, financial condition and results of operations. Further, our future growth is also linked to the addition of new customers and failure to do so could materially and adversely affect our business, financial condition and results of operations.

3. We depend significantly on customers in the automotive industry and consumer appliance industry and a decline in their performance, in India or globally, could adversely affect our business and profitability.

We depend significantly on customers in the automotive industry and the consumer appliance industry. In Fiscals 2021, 2020 and 2019, sales of products and services to two-wheeler OEMs and Tier-1 suppliers for contributed

58.01%, 61.29% and 69.99% and sales of products and services to passenger vehicle OEMs and Tier-1 suppliers contributed 16.63%, 14.73% and 10.22%, to our Company's revenue from operations, respectively. During those periods, sales of products and services to consumer appliance manufacturers contributed 25.00%, 23.61% and 19.64% to our Company's revenue from operations, respectively. Any loss of business from, or any significant reduction in the volume of business with, customers operating in the automotive industry and consumer appliance industry, if not replaced, could materially and adversely affect our business, financial condition and results of operations.

As a result of our dependence on customers in these industries, we are exposed to fluctuations in the performance of the automotive and consumer appliance industries globally, and in India. These industries tends to be affected directly by changes in general economic conditions and other factors. Any disruption that changes the way these industries operate could adversely affect certain of our customers if they are unable to anticipate and act upon these changes. For example, heightened uncertainty and higher unemployment rates on account of the COVID-19 pandemic have driven lower household disposable incomes. These factors and a rise in inflation may result in a reduced consumer demand for two-wheelers, passenger vehicles, consumer appliances and other related products that our customers manufacture or assemble, which may adversely affect their production plans. Any significant reduction in sales and production by our customers could adversely affect the demand for our products and services. We cannot assure you that the demand for our products will grow in the future.

According to the CRISIL Report, the decorative aesthetics demand in Fiscal 2021 in India declined due to a drop in underlying demand from two-wheeler, passenger vehicle and large consumer durables industries, which experienced decreased production volume in India by around 13.00%, 10.00% and 19.00%, respectively, in that period. The global decorative aesthetics demand also declined in similar trend. We are affected by adverse developments that affect the sale of two-wheelers, passenger vehicles and consumer appliances in India and outside India. The Indian automotive and consumer appliance industries have, in recent periods, been adversely affected by factors such as demonetization and the banking and credit crises followed by events such as the transition to Bharat Stage VI emission standard for all categories of vehicles and the impact of the COVID-19 pandemic. Although an increase was witnessed in market demand for vehicles and consumer appliances as the COVID-19 lockdown measures were gradually lifted in the interim, there is no assurance that sales of passenger automobiles and consumer appliances will rebound to prepandemic levels.

The sales, volumes and prices for our products are also influenced by the cyclicality of automotive production and seasonality of demand for automobiles. Also see "—19. The cyclical and seasonal nature of automotive sales and production could adversely affect our business".

If one or a combination of the foregoing factors were to arise, our business, financial condition, results of operations and prospects could be materially and adversely affected.

4. Our failure to anticipate, identify, understand and respond timely to evolving technological and market trends and preferences to develop new products to meet our customers' demands and to adapt to major changes and shifts in the aesthetics industry may adversely affect our business.

The aesthetics markets in which we operate are undergoing significant changes, with increasing focus on new products such as capacitive and food grade quality overlays, "In-mould" electronics ("IME(s)"), lens mask assemblies, digital dials and electronically configurable instrument clusters and driver information and display systems which involve the use of new and evolving technologies such as injection moulding, electronic integration of multi-function displays, 3D printing, laser cutting, surface finishing and coatings and trivalent chrome plating.

We expect to continue to dedicate significant financial and other resources to our product development efforts in order to maintain our competitive position. Investing in product development, including developing new products and enhancing existing products, is expensive and time consuming, and there is no assurance that such activities will result in significant new marketable products or enhancements to our products, design improvements, cost savings, revenues or other expected benefits. If we spend significant time and effort on innovation, design and development, and are unable to generate an adequate return on such investments, our business and results of operations may be materially and adversely affected. In the past, as part of our growth and expansion plan, we have diversified into new product lines. Any inability to do such diversification in the future to expand our business could adversely affect our business.

Our ability to anticipate changes in technology and industry trends and to successfully develop and introduce new, enhanced and commercially-viable products on a timely basis is a significant factor in our ability to remain competitive. Further, changes in consumer preferences or industry requirements or in competitive technologies may render certain of our products obsolete or less attractive. For example, certain customers may consider replacing premium 3D lux parts with lower priced plastic chrome plated, hot foiled or painted parts. Moreover, proliferation of heads-up display (HUD) may impact the demand for appliques in the long term. However, we cannot assure you that we will be able to develop or secure the necessary technology and equipment that will allow us to remain competitive or expand our product portfolio in a timely manner, or at all, which could adversely affect our business and operating margins.

Unexpected advances in a given technology in the market or difficulties encountered in developing a new technology internally, could prevent us from seizing opportunities relating to technological breakthroughs and as a result could impact our competitive positioning, growth and profitability. We are also subject to the risks generally associated with new product introductions and applications, including lack of market acceptance, delays in product development and failure of products to operate properly. Also see "—21. If our design and development efforts do not succeed, the introduction of new products may be hindered and changes in technology may render our current technologies obsolete or require us to make substantial capital investments. Start-up costs and inefficiencies related to new products or programs can adversely affect our operating results and such costs may not be fully recoverable if new programs are cancelled."

If we are unable to maintain our competitive advantage through innovation and development of new and compelling products in response to our customers' preferences or if we do not sustain our ability to meet our customers' technology requirements, our business, financial condition and results of operations could be materially and adversely affected.

5. We operate in a highly competitive industry and increased competition may lead to a reduction in our revenues, reduced profit margins or a loss of market share.

The aesthetics products industry is highly competitive, involving a few players with diversified product portfolios having presence across most OEMs; however, there are several other enterprises which manufacture of one or a limited range of aesthetics and are direct suppliers to OEMs and Tier-1 suppliers, evidencing the fragmented nature of the aesthetics industry, according to the CRISIL Report. According to that report, certain segments within the aesthetics industry, particularly decals, graphics and logos, are highly commoditized and have low barriers to entry or exit, leading to a market with a certain degree of fragmentation. Increased competition from other organized and unorganized aesthetic product and solution providers may lead to a reduction in our revenues, reduced profit margins or a loss of market share.

Our success depends on our ability to anticipate, understand and address the preferences of our existing and prospective customers as well as to understand evolving industry trends and our failure to adequately do so could adversely affect our business. Further, if the quality of our products or the level of our services deteriorates, or if we are unable to provide high-precision aesthetic products in a timely, reliable and secure manner, our reputation and business may suffer. Our competitors may successfully attract our customers by matching or exceeding what we offer. In respect of products or solutions where we are a new entrant, some of our competitors may have more experience than us.

Among other things, our competitors may:

- have presence, or expand their presence, in higher number of geographic markets than we are present in;
- reduce, or offer discounts on, their prices for similar products as ours; while we may respond by matching
 their prices, by offering comparable or more attractive commercial terms or by increasing our advertising and
 promotions in order to retain or attract customers, it may increase our costs and limit our ability to maintain
 our operating margins or growth rate;
- target the same products or applications as us or develop different products that compete with our current solutions;
- attract or retain a key managerial or sales personnel with relationships with a key customer or confidential information regarding our future product pipeline and growth plans;
- be able to source raw materials at more competitive prices;
- harness better process technology or improved process yield and respond more quickly and effectively than
 we do to new or changing opportunities, applications, technologies, standards, or customer requirements;
- benefit from a wider range of products and services and a broader customer base needed to bring competitive solutions to the market;
- possess greater economies of scale if they are larger than us and operating efficiencies such as higher production capacities; or
- possess greater financial resources than we do, and may be able to devote greater resources to pricing and promotional programs.

If any or a combination of the foregoing factors occur, we may not be able to maintain our growth rate and our revenues and operating margins may decline. We cannot assure you that we will continue to effectively compete with our competitors in the future, and our inability to compete effectively could affect our ability to retain our existing customers or attract new customers, which may in turn materially and adversely affect our business, financial condition, results of operations and prospects. Also, see "Our Business—Competition" on page 135.

6. We depend on the skills and experience of our senior management and other key personnel with technical expertise and the loss of any of those personnel or the inability to attract and retain qualified personnel could materially and adversely affect our business and operations.

Our success depends to a large extent upon the continued efforts and services of our senior management team as well as other key personnel with technical expertise, and we rely significantly on their experience. For details of our senior management and Key Managerial Personnel, see "Our Business—Competitive Strengths—Experienced and qualified management team" and "Management—Key Managerial Personnel" on pages 115 and 167, respectively. We could be adversely affected by the loss of any of our senior management or such other key personnel. In an event of their retirement or departure, we cannot assure you that we will be able to find suitable replacements with similar experience and skills. The market for such qualified professionals is competitive and we may not continue to be successful in our efforts to attract and retain qualified people. Our success also depends, in part, on key customer relationships forged by members of our senior management. If we were to lose these members of our senior management, we cannot assure you that we will be able to continue to maintain key customer relationships or renew them. Loss of such personnel may also impair our level of technical expertise. If we are unable to retain these members of our senior management, our business, financial condition, results of operations and prospects may be adversely affected.

We are a technology driven company with significant focus on our in-house design and development capabilities. Our future success and our ability to provide high-quality products and services and to manage the complexity of our business depends, in part, on our ability to attract, hire and retain semi-skilled and skilled and qualified personnel with experience, know-how and skills at all levels of our business and operations in the areas of management, product engineering, design, manufacture, servicing, sales, marketing, information technology and finance who can adapt to a dynamic, competitive and challenging business environment.

Higher attrition rates lead to an increase in our training and recruitment costs. Our Company's average attrition rate in the last three Fiscals was 13.29% with respect to its total workforce. Competition for such personnel is intense and the cost of retaining or replacing such personnel may affect our profitability. If we lose the services of any member of our skilled personnel, we cannot assure you that we will be able to locate suitable or qualified replacements, which may adversely affect our growth objectives and, in turn, our business, financial condition, results of operations and prospects.

7. We do not have firm long term commitment agreements with all our customers. We may not realize all of the revenue expected from our existing or new programs and may not be able to accurately forecast demand for our products and plan production schedules in advance.

The amount of our sales to the customers, including the realization of future sales from awarded business or obtaining new business or customers, is inherently subject to a number of risks and uncertainties, including the accuracy of customer estimates relating to volumes of vehicles or consumer appliances to be produced and sold and the timing of such production.

We typically participate in a rigorous vendor selection processes with our customers for securing business. We are generally required to submit a detailed technical proposal and may be required to develop and supply concept prototypes based on the initial design plans. Once our prototype is confirmed, we are awarded the program. We typically execute standard terms and conditions or master purchase agreements with our customers followed by program-specific statement of work and open purchase orders, which is consistent with market practice in our industry.

However, there is no assurance in relation to the sales volumes and revenue that the program will eventually generate for us. Further, our customers may delay or cancel a development program that has been awarded to us due to various reasons. For example, as a result of impact of the COVID-19 pandemic, our customers may delay their product development programs. Since we do not have firm commitment or long-term supply agreements with all our customers, and instead rely on purchase orders, statements of work and customer schedules to govern the volume, price and other terms of the development program and sales, which may be amended or cancelled prior to finalization, we may not have any recourse in the event of an unexpected delay or cancellation of a development program.

We base our growth estimates, in part, on volumes promised by our customers. Under the statement of work, our customers provide us only with forecast volume for the program and there is no commitment on the part of the customer to purchase the quantities specified in the volume projections. Our purchase orders with customers are generally openended in terms of period and quantity to be supplied. Pursuant to the purchase order, our customers provide program-specific delivery schedules at short intervals throughout the period of the program and are based on a number of economic and business factors such as our customers' demand and supply situation, and other variables and assumptions, some or all of which may change or may not be accurate and, accordingly, our growth estimates may not accurately indicate our actual sales and revenues for any future period or date.

The purchase orders are valid as long as our customers require the specific aesthetic products from us. Although our customers provide us with forecasts of annual business volumes, the actual orders are only placed by way of ongoing

purchase orders and our customers typically make no long-term commitments and as a result, our sales from period to period may fluctuate significantly as a result of changes in our customers' vendor preferences or the discontinuation of, loss of business with respect to, or a lack of commercial success of, a particular vehicle model or consumer appliance. If there are significant cuts in production schedules announced by customers with little advance notice, we may be unable to respond with corresponding production and inventory reductions. As a result, it is difficult for us to forecast revenue, production or sales and plan our inventory in advance. Our inability to forecast the level of customer demand for our products and our inability to accurately schedule our raw material purchases and production and manage our inventory may adversely affect our business and cash flows from operations.

Any failure to meet our customers' expectations could result in the cancellation of orders. Our customers may terminate their arrangements with us for cause or otherwise for, among others, a change of control of our Company and our non-compliance with contractual obligations such as standards for product quality and quantity as well as delivery schedules, and in certain cases have no liability to pay for or reimburse lost profits, unabsorbed overheads, capital investments made by us, product development and engineering costs, facilities and equipment rental and other related costs such as penalties or administrative charges incurred directly or indirectly by us in connection with cancelled orders. Even after such termination, we will continue to be bound by some of our obligations, including non-disclosure of confidential information and continuing indemnity obligations.

In addition, we do not have exclusive contracts with any of our large customers, which entitles them to replace us with another supplier under certain circumstances. Accordingly, we may not in fact realize all of the future sales represented by our awarded business, which could materially and adversely affect our business, cash flows, financial condition and results of operations.

Also see "—22. Our business agreements include certain onerous and restrictive terms, failure to comply with which may lead to termination of such agreements, which may adversely affect our business and operations" on page 38.

8. We do not have long term contracts or exclusive arrangements with any of our suppliers; any major disruption to the timely and adequate supplies of our raw materials may adversely affect the pricing and supply of our products.

We use a variety of raw materials to manufacture our aesthetic products. The principal raw materials and components we use include plastics, copper, nickel, aluminium, paints, inks, chemicals, adhesives, plastic polymers such as polyvinyl chloride ("PVC"), metallized polyester, polyethylene terephthalate("PET"), polycarbonate ("PC") in the form of films, sheets and resins.

We do not currently have long term contracts or exclusive supply arrangements with any of our suppliers and we purchase the raw materials on spot order basis. Although we have not encountered any significant disruptions in the sourcing and/or supply of our raw materials, we cannot assure you that such disruptions will not occur and/or we shall continue to be able to source raw materials in a cost effective manner.

We select suppliers based on total value (including total price, quality, delivery and technology), taking into consideration their production capacities and financial condition and expect that they will deliver in accordance with our quality standards and comply with their contractual obligations with us. We are dependent on a limited set of third party suppliers, some of whom are our competitors, for our raw materials. We cannot assure you that strong demand, capacity limitations, industry shortages, work stoppages, labour or social unrest, transport bottlenecks and risks, weather emergencies, commercial disputes, government actions, riots, wars, sabotage, cyber-attacks, non-conforming materials, acts of terrorism, "acts of God", financial or operational instability of suppliers or other problems that our suppliers experience will not result in occasional shortages or delays in their supply of materials to us. The COVID-19 pandemic resulted in some disruptions in operations during the first quarter of Fiscal 2021.

The failure of our suppliers to deliver raw material in the necessary quantities or as per the required delivery schedule, or specifications in relation to quality, standard or performance, may adversely affect our production schedule and processes, thereby preventing us from delivering to our customers and in turn giving rise to contractual penalties or liabilities, loss of customers or reputation, any of which could adversely affect our business, financial condition and results of operations. Additionally, a material shortage in supply of raw material could result in the failure to meet our contractual obligations, which may in turn result in a loss of revenue and cash flows. We cannot assure you that if we experience a significant or prolonged shortage of raw materials from any of our suppliers, we will be able to source materials of comparable quality from other sources on similar commercial terms and at comparable costs, within a reasonable timeframe to meet our production schedules and to deliver our products to our customers in timely fashion and we could miss customer delivery expectations.

Some of our raw material imports are regulated by the Manufacture, Storage and Import of Hazardous Chemical Rules, 1989 that, among other things, allows the concerned authority to take any action if it deems that the chemicals proposed to be imported may cause major accidents or stop an import of chemicals based on safety and environmental considerations. We cannot assure you that such regulations would not be made more stringent which would consequently restrict our ability to import raw materials from other jurisdictions. We also cannot assure you that, under

such circumstances, we will be successful in identifying alternate suppliers for raw materials or we will be able to source the raw materials at favourable terms in a timely manner.

If any of the foregoing risks occur, our customer relations, reputation, business, financial condition and results of operations could be materially and adversely affected.

9. Our manufacturing and warehousing facilities are subject to various operating risks and their shutdown could restrict and adversely affect our business and operations. Any slowdown in the states where our manufacturing facilities are located could also adversely impact our business, results of operations and financial condition.

We manufacture our aesthetic products from manufacturing facilities located in Bengaluru and Pune in India. As at the date of this Draft Red Herring Prospectus, in addition to our manufacturing facilities in Bengaluru and Pune, our distribution channel comprised seven warehouses located in Gurugram in Haryana, Rudrapur in Uttarakhand, Aurangabad and Pune in Maharashtra, Kanchipuram and Hosur in Tamil Nadu and Mysuru in Karnataka in India. Due to their geographic location in certain select states in India, our manufacturing and warehousing facilities are susceptible to local and regional factors at these locations such as system failures, weather conditions, accidents, natural disasters, regional conflicts, civil unrest and other adverse social, economic and political events.

Our manufacturing and warehousing facilities are subject to various operating risks and we may encounter manufacturing problems or experience difficulties or delays as a result of occurrence of the following events:

- forced or voluntary closure, including as a result of natural or man-made disasters, pandemic or regulatory inspections;
- failure or bottlenecks in production processes, breakdown or failure of equipment, power supply or processes;
- unanticipated or adverse events connected with integration of our Pune facility with our operations;
- performance below expected levels of efficiency, obsolescence of our equipment and production facilities;
- problems with supply chain continuity at either of our facilities or at a suppliers or vendors' facility;
- industrial accidents and compliance with the directives of relevant government authorities;
- contravention of any condition of our regulatory approvals such as any norms prescribed by pollution control authorities; and
- labour disputes, strikes, lock-outs that may result in temporary shutdowns or manufacturing disruptions.

Any such events or any other events beyond our control may cause an unplanned shutdown or temporary or sustained slowdown in our production, or may require us to incur significant compliance or remediation costs. We may not be able to sufficiently pass on such costs to our customers or recover through insurance in all events. For instance, our Registered and Corporate Office and operations at our Company's manufacturing facility in Bengaluru were temporarily closed on account of the government restrictions in India due to the COVID-19 pandemic. Further, the assembly lines of our customers rely significantly on the timely delivery of our products and our ability to provide an uninterrupted supply of our products is critical to our business. Stoppage in critical operations or interruption of assembly lines may cause certain of our customers to terminate their relationships with us, impose penalties, or initiate legal proceedings against us for damages.

If any of the above-mentioned risks were to occur, our business, results of operations and financial condition could be adversely affected.

10. We may be unable to successfully integrate and manage Exotech or other strategic alliances or acquisitions that we may undertake in the future, which may expose us to business and financial risk.

We completed the Exotech Acquisition on April 5, 2021 pursuant to the Exotech SPA entered into by our Company with our Subsidiary's former shareholders (the "Exotech Former Shareholders") and our Subsidiary. We believe that the Exotech Acquisition will enhance our product portfolio, manufacturing capabilities and customer base and will help us enhance our cross-selling opportunities. We have undertaken certain steps towards, and intend to continue to complete, the integration of our Subsidiary's business, manufacturing facilities and personnel with that of our Company. For further details, see "Our Business—Our Business Strategy—Integrate our Subsidiary and enhance opportunities" on page 121.

However, we cannot assure you that we will be able to successfully integrate our Subsidiary into our business and operations, or the Exotech Acquisition will bring us the anticipated benefits. For instance, there can be no assurance that we will be able to claim any tax benefits arising from goodwill created pursuant to the Exotech Acquisition. Further, our Subsidiary focuses on manufacturing painted, printed and chrome-plated plastics. Certain customers may prefer other technologies or processes over chrome-plating on account of their environment friendliness.

The acquisition of our Subsidiary could also expose us to unanticipated business uncertainties, unknown or undisclosed liabilities or prior non-compliances. Pursuant to the Exotech SPA, we have assumed existing liabilities of our Subsidiary which, if realized, may affect our financial condition and our profitability. Although we have conduced due diligence on our Subsidiary with the objective of identifying any material existing liabilities, we may not have been able to identify all such liabilities prior to the completion of the Exotech Acquisition. The terms of the Exotech SPA contain limited representations and warranties, some of which are qualified by certain disclosures as well as by the knowledge of the Exotech Former Shareholders. The Exotech SPA provides for indemnities from the Exotech Former Shareholders, however, these are limited by monetary ceilings and time, among others, and may limit our recourse under the Exotech SPA. Any losses or liabilities suffered by us in relation to our Subsidiary for which we are unable to recover under the Exotech SPA may materially adversely affect our cash flows, financial condition and results of operations.

We intend to continue to evaluate, and selectively pursue, inorganic opportunities where products, resources, capabilities, operations and strategies are complementary and that will diversify our product portfolio, provide us access to a wider customer base, help us expand into new geographies and consolidate our market position as a leading aesthetics solution provider. These opportunities could be by way of strategic alliances, acquisitions, joint ventures, technological collaborations, partner tie-ups and asset purchases. We cannot assure you that we will identify suitable acquisition or investment opportunities or that if we do identify suitable opportunities, that we will complete those transactions on terms commercially acceptable to us or at all, which may adversely affect our competitiveness and growth prospects. Any new inorganic growth opportunities may require us to incur additional capital expenditure or assume new debt or expose us to future funding obligations or integration risks and we cannot assure you that such alliances or acquisitions will contribute to our profitability. If we complete such an acquisition, we could encounter difficulties and risks in integrating the acquired operations such as:

- difficulty in assimilating the operations and personnel of the acquired businesses and maintaining uniform standards, controls, procedures and policies;
- inability of our management to focus on our routine business operations or to realize the projected operational and financial benefits from the acquisition; and
- impairment of relationships with employees and customers as a result of any integration of new management personnel.

We cannot assure you that we will be able to achieve the strategic purpose of such acquisition or operational integration or our targeted return on investment. If we fail to efficiently or completely integrate an acquired business with us, our business, financial condition and results of operations could be adversely affected.

11. We are exposed to counterparty credit risk and any delay in, or non-receipt of, payments may adversely affect our cash flows and results of operations.

We are exposed to counterparty credit risk in the usual course of our business due to the nature of, and the inherent risks involved in, dealings, agreements and arrangements with our counterparties who may delay or fail to make payments or perform their other contractual obligations.

Our operations involve extending credit to our customers in respect of sale of our products and consequently, we face the risk of the uncertainty regarding the receipt of these outstanding amounts. As at March 31, 2021, 2020 and 2019, our Company's outstanding trade receivables were ₹597.30 million, ₹448.26 million and ₹457.66 million, respectively, and constituted 23.74%, 20.74% and 19.29%, respectively, of our Company's revenue from operations. We also provide advances to our suppliers and ₹32.00 million of such advances provided by our Company remained outstanding as at March 31, 2021.

The financial condition of our customers, business partners, suppliers and other counterparties may be affected by the performance of their business which may be impacted by several factors including general economic conditions which may be beyond our control. An event such as the outbreak of the COVID-19 pandemic that results in a slowdown in the general economy or a potential credit crisis could cause our customers, business partners or suppliers to suffer disruptions in their businesses or experience financial distress, their access to the credit markets could be limited, and they could file for insolvency or bankruptcy protection and we cannot assure you of the continued viability of our counterparties or that we will accurately assess their creditworthiness.

Such conditions could cause our customers to delay payment, request modifications of their payment terms, or default on their payment obligations to us, all of which could increase our receivables. We cannot assure you that we will be able to collect the whole or any part of any overdue payments. A significant delay in, or non-receipt of, large payments or non-performance by our customers, business partners, suppliers or other counterparties could adversely affect our cash flows and results of operations. Timely collection of dues from customers also depends on our ability to complete our contractual commitments and subsequently bill for and collect from our customers. If we are unable to meet our

contractual obligations, we may experience delays in the collection of, or be unable to collect, our customer balances, which could adversely affect our cash flows and results of operations.

The credit period offered by our business partners and suppliers is generally lesser than what we generally grant our customers, which typically ranges between 30 and 120 days for our Company. The longer credit period granted to our customers compared to that offered by our suppliers may potentially result in certain cash flow mismatches. We cannot assure you that we will not experience any significant cash flow mismatches in the future or that our cash flow management measures will function properly, or at all. If we fail to properly manage the possible cash flow mismatches, our cash flows, financial condition and results of operations could be materially and adversely affected.

12. We may face difficulties in executing our expansion plans and other growth strategies.

Our business and growth strategies include continuing expansion of the size and scope of our business by developing and introducing new technologies and efficient processes, diversifying our product portfolio with focus on premium products, capitalizing on industry trends and focusing on premium products, increasing our share of business with existing customers and adding new customers and expanding our geographical presence by expanding exports and global product offerings. See "Our Business—Our Business Strategy" on page 119, for details on our business and growth strategies. Even if we have successfully executed our business strategies in the past, we cannot assure you that any of our growth strategies will be successful in a timely manner, or at all.

According to the CRISIL Report, the demand for aesthetics is expected to grow at a CAGR of approximately 20.00% over the Fiscal 2021 to Fiscal 2026 period to reach approximately ₹49.20 billion by Fiscal 2026 and we expect the global aesthetics industry to follow a similar trend. The demand for aesthetic products is expected to recover and grow by approximately 17.00% in Fiscal 2022. A key part of our strategy is to take advantage of these favourable trends. However, we cannot assure you that these trends will materialize as expected or that our future performance will be consistent with, or exceed, our past performance.

The success of our growth strategies will depend, among other things, on our ability to implement our plans correctly, timely develop and commercialize new products and technologies such as IMLs/IMDs, IMEs and capacitive overlays, operate in markets or geographies where we have limited or no experience, overcome entry barriers and qualify in a rigorous selection processes to become an approved vendor for key customers operating in the passenger vehicle and consumer appliance industries, diversify and differentiate our product offering and pricing to compete effectively. Further, as we scale-up and diversify our operations, we will need to manage relationships with a larger number of customers and suppliers. We may not be able to execute our operations efficiently resulting in delays, increased costs and product defects. We cannot assure you that our current policies and systems will adequately address these challenges, or that new risks will not arise as a result of our growth which we have not anticipated.

We expect our strategies to place significant demands on our management and other resources and require us to continue developing and improving our operational, financial and other internal controls. We may not be successful in controlling our input costs, effectively managing our internal supply chain and manufacturing processes. Additionally, we may be subject to business and competitive uncertainties and other factors beyond our control such as shift in customer preferences or a slowdown in the global economic and market conditions resulting in decline in demand for our or our customers' products. For example, some of our customers with established global platforms may already have an established supply chain and they may not be able to integrate us without undue cost or disruption to their operations. In addition, we could face challenges from global competitors and incumbent local aesthetics suppliers who may have stronger and more established operations and may have advantages over us in terms of pricing, costs and local knowledge, among other factors.

Our strategies may not generate the expected returns or be profitable and we may not be able to fully implement our strategies, which could materially and adversely affect our business, cash flows, financial condition, results of operations and growth prospects.

13. We are subject to strict quality requirements and any failure by us or our suppliers to comply with quality standards may lead to cancellation of existing and future orders, product recalls, product liability, warranty claims and other disputes and claims.

Under the terms of our agreements or arrangements with our customers, we and our manufacturing processes are subject to strict quality standards imposed by them. Failure by us or any of our business partners or suppliers to achieve or maintain compliance with these requirements or quality standards may adversely affect our ability to supply products to our customers. Our customers may reject our products, terminate their contracts with us or choose our competitors over us if we fail to perform our contractual obligations or meet the quality or performance standards set out in our agreements or arrangements with our customers, which may in-turn harm our reputation. Failure by us or any of our business partners or suppliers to comply with applicable quality standards could also result in our products failing to perform as expected, or alleged to result in property damage if our products are defective or are used

incorrectly by our customers (or by their customers or end-users). The occurrence of any such events could expose us to product warranty, product recall or product liability claims.

Under the product warranties provide by us to certain key customers, we may be required to bear costs and expenses for the repair or replacement of these defective products. The provision for warranty and rejection is done based on past experiences, product lifecycle maturity, reprocessing or repair cost. The provisions for expected cost of warranty obligations are recognized based on our management's best estimate of the expenditure required to settle the obligation, which takes into account the empirical data on the nature frequency and average cost of warranty claims and regarding possible future incidences. For details, see "Financial Information" on page 174. Such warranties may be enforced against us even in cases where the underlying sales contract has expired.

We are also required to maintain general liability insurance covering our products. We may also be required to indemnify customers against losses occurring as a result of defective products and reimburse our customers for administrative, labour, material and other such costs, which may survive after termination of our agreements or arrangements with our customers. We may also become subject to legal proceedings and commercial or contractual disputes. Potential product recalls could cause disruption to our business and result in reputational harm and the costs and expenses associated with warranties, product recalls and product liability claims could adversely affect our results of operations and financial condition. If we incur significant liabilities for which there is no or insufficient insurance coverage our business, financial condition and results of operations could be adversely affected.

Also see "—22. Our business agreements include certain onerous and restrictive terms, failure to comply with which may lead to termination of such agreements, which may adversely affect our business and operations" on page 38.

14. Pricing pressure from customers may affect our gross margin, profitability and ability to increase our prices.

Our customers negotiate for larger discounts in price of our products and services as the volume of their orders increase. In addition, estimating amounts of such price reductions is subject to risk and uncertainties, as any price reduction is the result of negotiations and other factors. Accordingly, suppliers must be able to reduce their operating costs in order to maintain profitability. We seek price reductions from our suppliers and improved processes to increase manufacturing efficiency and reduce costs.

Pursuing cost-cutting measures while maintaining rigorous quality standards may adversely affect our sales and profit margins. To maintain our profit margins, we focus on developing new processes and alternate raw materials and regularly evaluate value engineering proposals, the benefits of which support stable or increased prices. If we are unable to offset customer price reductions in the future through continued technology improvements, improved operational efficiencies, new manufacturing processes, cost-effective sourcing alternatives, cost reductions or other productivity initiatives, our business, financial condition and results of operations may be materially adversely affected. In addition, costs incurred by us to customize certain of our equipment and processes to meet specific customer requirements may or may not be fully recovered from our customers. We cannot assure you that we will be able to avoid future customer price reductions or offset the impact of any such price reductions, which may adversely affect our business, financial condition and results of operations.

15. Any increase or volatility in the price of raw materials could adversely affect our profit margins.

Raw material pricing can be volatile due to a number of factors beyond our control, including global demand and supply, general economic and political conditions, higher transportation and labour costs, labour unrest, natural disasters, the spread of communicable diseases, the COVID-19 pandemic, competition, import duties, tariffs and currency exchange rates, and there are uncertainties inherent in estimating such variables, regardless of the methodologies and assumptions that we may use. This volatility in commodity prices can affect our raw material costs. Further, volatility in fuel prices can also affect commodity prices worldwide which may increase our raw material costs.

Our Company's business is sensitive to the prices of PVC, PC, metalized polyester films, inks and chemicals, which together constituted 66.19%, 66.06% and 65.75% of our Company's total cost of raw materials in Fiscals 2021, 2020 and 2019, respectively and 27.00%, 26.10% and 26.42%, respectively of our Company's revenue from operations in those periods. Similarly, our Subsidiary's business is particularly sensitive to the prices of polymer granules, chemicals, paints, copper, nickel, which together constituted 49.91% of our Subsidiary's total cost of raw materials in Fiscal 2021 and 28.56% of our Subsidiary's revenue from operations in that period.

In Fiscals 2021, 2020 and 2019, our Company imported raw materials amounting to ₹346.33 million, ₹289.11 million and ₹317.32 million, which constituted 33.74%, 33.85% and 33.29%, respectively, of its total cost of raw materials and 13.76%, 13.37% and 13.37%, respectively, of its revenue from operations in those periods. Any restriction on import of such raw materials or any increase in shipment costs could significantly increase the costs of such imported raw materials, which could adversely affect our results of operations.

Our dependence on certain suppliers may also adversely affect the availability of key materials at reasonable prices. We cannot assure you that our suppliers will continue to supply the required components or raw materials to us or supply such raw materials and components at prices favourable to us, particularly at a time that we face substantial pressure from customers to reduce the prices of our products. Our need to maintain a continued supply of raw materials may make it difficult to resist price increases and surcharges imposed by our suppliers. Our inability to pass fluctuations in raw material prices on to our customers could adversely affect our profit margins and, in turn, our business, financial condition and results of operations. Even if we are able to pass on increases in raw material costs, our cash flows and results of operations may still be adversely affected because of any gap in time between the date of procurement of those raw materials and date on which we are able to reset the price of our products.

16. One of our Promoters, Evergraph, has pledged its Equity Shares. Any exercise of such pledge by the lender or enforcement of such pledge could dilute the shareholding of such Promoter, which may adversely affect our business and future prospects.

As at the date of this Draft Red Herring Prospectus, 19,134,300 Equity Shares ("**Pledged Shares**") representing 62.86% of the pre-Offer paid-up Equity Share capital held by Evergraph, one of our Promoters, are pledged with Vistra ITCL (India) Limited. The pledge is proposed to be released in its entirety on the Pledged Shares, two business days prior to the date of filing of the RHP with the RoC. Any default under the relevant agreements pursuant to which these Equity Shares have been pledged, prior to their release, will entitle the security trustee to enforce the pledge over these Equity Shares. If this happens, the shareholding of our Promoter may be diluted and we may face certain impediments in taking decisions on certain key, strategic matters involving our Company. As a result, we may not be able to conduct our business or implement our strategies as currently planned, which may adversely affect our business and financial condition. Also see "—40. Our Promoters will continue to retain certain influence over our Company after completion of the Offer, which will allow them to influence the outcome of matters submitted for approval of our Shareholders".

17. Certain of our properties, including the land on which our Registered and Corporate Office and manufacturing facility in Bengaluru are located, are leased from the KIADB. Certain warehouses are also leased from third parties. We operate one of our warehouses pursuant to an arrangement with a customer. Failure to comply with the conditions of use of such land, renew existing leases, relocate our operations on commercially reasonable terms or continue the arrangement with our customer could adversely affect our business, operations and financial condition. We are also involved in a dispute with respect to a parcel of land owned by us.

Our Company's Registered and Corporate Office and manufacturing facility are located in Bengaluru, Karnataka on land leased from the KIADB. The manufacturing facility of our Subsidiary and its registered office are located in Pune, Maharashtra. Further, as at March 31, 2021, our Company operated seven warehouses located in the states of Haryana, Uttarakhand, Maharashtra, Tamil Nadu and Karnataka in India. As at that date, our Subsidiary had a warehouse located in Tamil Nadu. These warehouses are located on land leased from various third parties, including the KIADB. For details, see "Our Business—Real Property" on page 137.

Under the terms of the KIADB lease agreements, we are required to, among other things, utilize the land for the specified end-use, permit KIADB to inspect our premises at reasonable times and provide a minimum number of jobs to specified local families as per the list provided by the KIADB. In addition, we are required to obtain the approval of the KIADB for, among other things: (i) any modifications to existing buildings or structures; (ii) sub-lease of the property or transfer of leasehold rights; or (iii) any change in our Company's constitution (including conversion from a private limited company to a public limited) and its amalgamation. While our Company has made the necessary applications to the KIADB pursuant to a letter dated April 9, 2021, seeking a no-objection prior to the conversion of our Company from a private limited company to a public limited company, we are yet to receive a response to the same. There is no assurance that we will be able to receive such consents at all or that KIADB may not give notice to us alleging breach of terms of the lease agreements entered into with them which may cause disruptions in our business and adversely affect our business operations.

Further, if we are unable to comply with the conditions of use of such land, renew certain or all of these leases, relocate our operations on commercially reasonable terms or continue the arrangement with our customer, we may suffer a disruption in our operations or be unable to continue to operate from those locations in the future, which may adversely affect our business, operations and financial condition. In the event that any lease agreement is not renewed, we will be required to expend time and financial resources to locate suitable land or premises to set up new warehouses and offices, which may adversely affect our financial condition.

Our Company and our Promoter, K.A. Joseph, are currently involved in certain legal disputes with a legal heir of the erstwhile owner of our Company's vacant freehold land located at survey no. 5/11 (old survey no. 5/1), Thalaghattapura Village, Uttarahalli Hobli, Bangalore South Taluk, in respect of 1/7th share of fair value of Schedule A of the freehold land. In this regard, a suit has been filed against our Promoter, K.A. Joseph and certain other individuals seeking orders to restrain our Promoters, K.A. Joseph and the other individuals from alienating the land pending disposal of such suit. K.A. Joseph has filed an application seeking rejection of this suit. For further details, see "—38. Our contingent liabilities could adversely affect our financial condition if they materialize.", "Outstanding

Litigation and Material Developments—Litigation by our Company" and "Outstanding Litigation and Material Developments—Litigation against K.A. Joseph" on pages 45, 279 and 280, respectively, for further details.

18. Our Company, our Promoters, our Subsidiary and our Directors are involved in certain legal proceedings, and an adverse outcome in any such proceedings may adversely affect our business, financial condition and growth prospects.

Our Company, our Promoters, our Subsidiary and our Directors are involved in certain legal proceedings, which are pending at varying levels of adjudication at different fora, from time to time. The summary of the outstanding litigations involving such entities and persons is set out below.

Type of proceedings	Number of cases	Amount*
		(₹ million)
Litigation against our Company		
Material civil litigation	1∞	12.33
Tax matters	5	19.75
Litigation by our Company		
Material civil litigation	3∞	27.33
Litigation against our Subsidiary		
Tax matters	12	0.95
Litigation against our Promoters		
Material civil litigation	1∞	Not quantifiable
Litigation by our Promoters		
Material civil litigation	2^{∞}	12.33
Litigation against our Directors		
Material civil litigation	1∞	Not quantifiable
Litigation by our Directors		
Material civil litigation	2^{∞}	12.33

^{*} To the extent quantifiable, excluding interest and penalty thereon.

For further details, see "Outstanding Litigation and Material Developments" on page 279.

Involvement in such proceedings could divert our management's time and attention, and consume financial resources. Further, an adverse judgment in these proceedings could adversely affect our business, results of operations and financial condition. We cannot assure you that any of such proceedings will be settled in favour of our Company, or Directors, Promoters or Subsidiary, as applicable, or that no additional liability will arise out of these proceedings.

19. The cyclical and seasonal nature of automotive sales and production could adversely affect our business.

Our business, results of operations, financial condition and cash flows are affected by levels of global production of passenger vehicles and automotive parts. According to the CRISIL Report, automotive sales and production are cyclical and are sensitive to changes in general economic conditions and other factors beyond our control such as consumer demand, consumer confidence, inflation, employment and disposable income levels, credit availability, interest rate levels, demographic trends, technological changes, increasing environmental, health and safety regulations, changes in government policies, political instability, fuel prices, product mix shifts favouring other types of vehicles, disruptions in the automotive supply chain, labour relations and general industry conditions, any of which may negatively affect the demand for vehicles and, as a result, products and services. Our sales are also affected by inventory levels and production levels of automotive manufacturers. The length and timing of any cycle in the automotive industry cannot be predicted with certainty. We cannot predict when manufacturers will decide to either build or reduce inventory levels or whether new inventory levels will approximate historical inventory levels. This may result in variability in demand for our products and, as a result, our sales and profitability.

The automobile industry is also subject to seasonal characteristics. Generally, demand for our products increases during the automotive industry's festive selling season from September until January. Demand for our products generally decreases during the months of May to August each year due to the impact of scheduled customer plant shutdowns and inventory rationalization at OEMs for vacations and changeovers in production lines for new models in December. In the past, we have experienced sales declines during the manufacturers' scheduled shutdowns. Further, automotive production and demand may be subject to seasonality in some geographies, which may influence the demand for our products. On other occasions, an increase in our customers' production may require us to commit more resources and cause a material increase in costs, in order to meet our customers' schedules. We risk losing potential orders from our customers if we are unable to meet their increased demands. As a result, our relationship with our customers may be impacted and our product sales may be adversely affected and result in loss of revenue and reduced margins. Any cancellation or delay in production could have an adverse effect on our business and financial condition.

Each of these legal proceedings and two of the material civil litigations by our Company relate to the disputes regarding our Company's vacant freehold land located at survey no. 5/11 (old survey no. 5/1), Thalaghattapura Village, Uttarahalli Hobli, Bangalore South Taluk.

Any such event that results in decreased demand in the automotive industry, or increased pressure on automotive OEMs or Tier-1 suppliers to develop, implement and maintain in-house aesthetics facilities, could adversely affect our business, financial condition and results of operations.

20. We may not be able to manage the growth of our business effectively or continue to grow our business at a rate similar to what we have experienced in the past.

According to the CRISIL Report, our Company is one of the leading players in the decorative aesthetics industry in terms of revenue in India. Over the last few years, our financial performance has remained stable despite negative trends that may have adversely affected our competition and the industries that we and our customers operate in. We cannot assure you that our growth will continue at a rate similar to what we have experienced in the past. This could be due to a variety of reasons including a decline in the demand for our products, increased price competition, non-availability of raw materials, lack of management availability or a general slowdown in the economy or the industries in which our customers operate. If we fail to expand at a rate which is more than or consistent with our historical performance, we may lose market share and customers to our competitors.

Our growth has placed, and continues to place, significant demands on our internal administrative infrastructure, our managerial, technical and operational capabilities as well as our financial, management and other internal risk control systems. If we are unable to increase our production capacity in line with our customer requirements, continuous expansion may increase the challenges involved with our ability to:

- maintain high levels of customer satisfaction and quality standards;
- develop and maintain relationships with our suppliers;
- improve our operations and technology systems and maintain risk management standards;
- operate in markets or geographies where we have limited experience; and
- preserve a uniform culture, values and work ethic in our operations.

If one or a combination of the above-mentioned factors were to arise, our business, cash flows, financial condition, results of operations and growth prospects could be materially and adversely affected.

21. If our design and development efforts do not succeed, the introduction of new products may be hindered and changes in technology may render our current technologies obsolete or require us to make substantial capital investments. Start-up costs and inefficiencies related to new products or programs can adversely affect our operating results and such costs may not be fully recoverable if new programs are cancelled.

Our business is continually changing due to technological advances which result in frequent introduction of new products and significant price competition. Our success depends significantly on our ability to successfully and timely develop and, subsequently, commercialize new technologies or products in response to these changes. To develop our products, we commit substantial time, efforts, funds and other resources in areas which we believe have significant growth potential.

We may not be able to successfully and profitably develop, produce and market such technologies or products, and our new products may not perform as we expect. Even if we are successful in developing a new product, such product may not meet the needs of our customers as effectively as competitive offerings. Our products could also become subject to litigation by other parties claiming that our product infringes on their intellectual property or may be otherwise unsuccessful in the market place due to the introduction of superior products by our competitors. As a result, our ongoing investments in design and development of new products and processes may result in higher costs without a proportionate increase in revenues. Moreover, it may take longer than we anticipate for new products to gain market acceptance.

Although we strive to maintain and upgrade our technologies, facilities and machinery consistent with prevailing customer preferences as well as applicable international quality standards, the technologies, facilities and machinery we currently use may become obsolete. The cost of implementing new technologies and upgrading our manufacturing facilities could be significant. If our products and technologies become obsolete and if we are unable to innovate and keep up with technological advancements or to successfully introduce new products for various reasons, our business, cash flows, financial condition and results of operations could be adversely affected.

New programs that customers award us often entail material start-up costs with respect to the design, development and testing of the products to match our customers' specifications. If we are unable to recoup start-up costs, manage our labour and equipment resources effectively in connection with the establishment of new programs and new customer relationships, or correctly estimate required resources in advance, our gross margins and operating results could be adversely affected. These factors are particularly evident in the early stages of the life cycle of new products and new programs. These factors also affect our ability to efficiently use labour and equipment. In addition, if any of these new

programs or new customer relationships were terminated, our operating results could be adversely affected, particularly in the short term. We may not be able to adequately recover these start-up costs or replace anticipated revenues with any such new products or programs, which could adversely affect our business, cash flows, financial condition and results of operations.

22. Our business agreements include certain onerous and restrictive terms, failure to comply with which may lead to termination of such agreements, which may adversely affect our business and operations.

In connection with our business, we enter into supply agreements, manufacturing agreements, arrangements with vendors and general purchase agreements. These agreements contain certain restrictive terms, including:

- non-compete provisions, restricting the sale of our products for a specific customer in the open market or to other manufacturers, distributors or direct or indirect competitors of the customer (including affiliates) unless permitted by the customer;
- restrictions on change in control or ownership of our Company;
- maintenance of insurance coverage in specified amounts for, among others, product liability, commercial general liability, and risk cover for personnel and property;
- adherence to strict quality standards and customer specifications (including international standards), environmental laws such as the E-Waste (Management) Rules, 2016;
- conforming packaging, labelling, shipping and storage of our products to prescribed norms;
- customers having the right to inspect our manufacturing facilities;
- compliance with sanctions, anti-corruptions laws and competition laws;
- restrictions on sub-contracting or assignment without the customer's consent;
- payment of liquidated damages in case of delayed delivery and indemnification obligations surviving termination of agreements with our customers;
- non-solicit provisions in relation to our employees and those of our customers;
- protection of customer data against unauthorized access and compliance with applicable data privacy laws;
- cancellation of scheduled orders, observing confidentiality and satisfactory indemnification of claims on termination of agreements;
- changes to product specifications or cancellation of order by customers; and
- liabilities to pay penalties for delay in shipment of products.

In addition, these agreements include a provision which requires our customer to inform us if it receives a competitive offer for a product supplied by us, and if we are unable to match the offer within a specified time period, the customer can terminate the agreement. Further, under these arrangements, our Company is responsible for product liability, product defects and warranty claims for certain specified periods. See "—13. We are subject to strict quality requirements and any failure by us or our suppliers to comply with quality standards may lead to cancellation of existing and future orders, product recalls, product liability, warranty claims and other disputes and claims." on page 33.

Our customers also have the right to reject delivery of products which do not comply with their requirements or which fail the quality standards and testing procedures set out in their agreements. If we are unable to meet such obligations, our customers may terminate their agreements with us and choose to work with our competitors, and we may be required to indemnify them on terms set out in the agreements. Under certain arrangements, we are also required to continue to supply spare parts for a period of time that ranges from 10 to 15 years from the last manufacturing date for mass production for which the parts were supplied. Certain supply contracts can be terminated by prior written notice of a specified number of days, ranging from 60 days to six months, with contract expiring at the end of the year. In certain cases, our customer has the right to terminate the agreement if, in its opinion, we are incapable of complying with the terms of the agreement.

We also enter into confidentiality agreements with our customers in relation to the information, specifications and intellectual property shared by them. Compliance with these requirements may restrict our ability to undertake certain business operations and may increase our compliance costs. See "—29. Failure to maintain our customers' confidential information could adversely affect our business, or damage our reputation" on page 41.

23. Our past or planned capital expenditure may not result in growth. Delay in implementation and expansion of our manufacturing facilities may subject us to risks related to time and cost overruns.

We have incurred significant capital expenditure in the past few years, including for the setting up of our manufacturing facility at Bengaluru. In Fiscals 2021, 2020 and 2019, our Company's capital expenditures comprised of payments for purchase of property, plant and equipment and intangible assets, capital work-in-progress and capital advances were ₹102.04 million, ₹161.20 million and ₹454.62 million, respectively. We possess the ability to increase our existing production capabilities without significant additional capital expenditure, given that the annual production capacity at our Bengaluru manufacturing facility can be increased up to 208.61 million products and our capacity utilization rate for this facility was 44.07% in Fiscal 2021. However, we cannot assure you that our past capital expenditure will result in business growth or that we will not be required to make certain incremental capital expenditure and other investments in order to compete effectively and respond to changing customer preferences.

For any such expansion, we may face risks relating to delays in construction, failure of our contractors and suppliers to adhere to our specifications and timelines, among other things. Problems that could adversely affect our expansion plans include labour shortages, increased costs of equipment or manpower, inadequate performance of the equipment and installed machinery, delays in completion, defects in design or construction, the possibility of unanticipated future regulatory restrictions, incremental pre-operative expenses and other external factors which may not be within our control. We have limited control over the timing and quality of services, equipment or other supplies from third party contractors appointed by us, and we may be required to incur additional unanticipated costs to remedy any defect or default in their services or products to ensure that the planned timelines are adhered to. Our actual capital expenditures for the proposed capacity additions and expansions could exceed our budgeted costs, or may not be able to achieve the intended economic benefits. We cannot assure you that we will be able to successfully convert these capital expenditures to be as profitable as our existing business, or at all, resulting in business losses and adversely affecting our financial condition and results of operations.

Additionally, we incur certain capital expenditure for maintenance, such as for upgrading and improving our manufacturing facilities, infrastructure, machines, equipment and technology to allow us to offer a diverse product suite, reduce operating costs and drive productivity and in the event of any negative impact of the business, such capital expenditure may result in negative cash flows. Further, expansion and acquisitions may require us to incur additional capital expenditure or assume new debt, expose us to future funding obligations or integration risks and we cannot assure you that such expansion or acquisition will contribute to our profitability.

24. We are exposed to risks relating to fluctuations in foreign currency exchange rates.

While we earn a principal portion of our revenue from operations in the Indian Rupee, we are exposed to risks related to fluctuations in foreign currency exchange rates, particularly to the U.S. dollar and Euro owing to our export sales to customers outside India and import of raw materials such as metalized polyester films, inks and chemicals, adhesives, PVCs, poly carbonate films, sales and purchases for which are denominated in these currencies. For instance, in Fiscals 2021, 2020 and 2019, our Company's export sales to customers outside India (i.e., rest of the world) constituted 16.05%, 14.89% and 9.82% of its revenue from operations, respectively and our Company's exposure to USD denominated currency risk for trade receivables was ₹117.61 million, ₹102.53 million and ₹77.41 million, respectively, during those periods. As we expand our business and operations, we expect that our revenues from sales to customers outside India will increase in the future. Since our local reporting currency is Indian Rupees, we are also subject to currency translation risk as all foreign currency transactions including sales, purchases and other related expenses are translated into Indian Rupees for the purposes of our financial statements.

Fluctuations in foreign currency exchange rates against the Indian Rupee could adversely affect our reported revenues and results of operations if the value of Indian Rupee appreciates with respect to these currencies. Further, depreciation in the value of the Indian Rupee against such other currencies could increase the Indian Rupee cost of purchasing raw materials. We have not entered into any hedging arrangements to help mitigate the effects of fluctuations in exchange rates to the extent we are unable to match any foreign exchange expenses with earnings.

Further, on listing, our Equity Shares will be quoted in Indian Rupees on the Stock Exchanges. Any dividends in respect of our Equity Shares will also be paid in Indian Rupees and subsequently converted into the relevant foreign currency for repatriation, if required. Any adverse movement in currency exchange rates during the time that it takes to undertake such conversion may reduce the net dividend to foreign investors. In addition, any adverse movement in currency exchange rates during a delay in repatriating outside India the proceeds from a sale of Equity Shares, for example, because of a delay in regulatory approvals that may be required for the sale of Equity Shares may reduce the proceeds received by Equity Shareholders. For example, the exchange rate between the Indian Rupee and the U.S. dollar has fluctuated substantially in recent years and may continue to fluctuate substantially in the future, which may have an adverse effect on the trading price of our Equity Shares and returns on our Equity Shares, independent of our operating results.

25. Any disruption in supply of electricity could adversely affect our operations and increase our manufacturing costs.

We require electricity for our manufacturing facilities, and electricity costs represented a significant portion of our production costs. In Fiscals 2021, 2020 and 2019, our Company's power and fuel costs were ₹51.77 million, ₹56.74

million and ₹53.72 million, representing 2.06%, 2.62% and 2.26%, respectively, of its revenue from operations in those periods. If costs of electricity were to rise, or if their supply arrangements were disrupted, our profitability could decline.

We source a significant portion of our electricity requirements for our Bengaluru manufacturing facility from our roof-top solar power panels, which accounted for 29.41% and 16.93%, respectively, of our Company's total power consumption in Fiscals 2021 and 2020, with the remaining power being purchased from state electricity boards and third party suppliers, the cost of which could be significantly higher, thereby adversely affecting our cost of production and profitability. Disruptions in supply of electricity for any reason could cause us to rely on other sources of power such as diesel-power electricity generating sets, which may not be able to consistently meet our requirements. If electricity from alternate power source is not available at acceptable prices, or at all, we may be required to shut down production and bear costs associated with restarting production, the loss of production in progress and delays in delivery schedules. If costs of electricity were to rise, or if electricity supply arrangements were disrupted, our profitability could decline.

26. Activities in our operations involves working with hazardous materials which can be dangerous and could cause injuries to people or property.

Our operations are subject to operating risks associated with the aesthetics industry, including related to handling of sharp equipment and the storage of raw materials such as inks, chemicals and adhesives used in our manufacturing processes, which can result in eye injuries, among other things. Operations of our Subsidiary include painting and plating processes which involve handling of paints, hardeners, thinners and hazardous materials such as acids and chemicals, which can cause accidents resulting in serious injuries or death of employees or other persons, if improperly handled, and cause damage to our properties and the properties of others. Further, we are required to comply with various environmental laws and regulations such as the E-waste (Management) Rules, 2016 issued by the Ministry of Environment, Forest and Climate Change.

Despite compliance with requisite safety requirements and standards, our operations are subject to hazards such as mechanical failures, explosions, fires, release of hazardous substances, chemicals or gases and other operational problems and environmental risks. The occurrence of any of these hazards could result in a suspension of operations and the imposition of civil or criminal liabilities. The loss or shutting down of our facilities could disrupt our business operations and adversely affect our reputation, financial condition and results of operations. We may also face claims and litigation, in India or overseas, filed on behalf of persons alleging injury predominantly as a result of occupational exposure to hazards at our facilities. If these claims and lawsuits, individually or in the aggregate, are resolved against us, our business, results of operations and financial condition could be adversely affected.

We are dependent on third party transporters for the delivery of raw materials and finished products and are exposed to the risk of disruption in their operations or a decrease in the quality of their services.

We use third party transporters in our operations. Our success depends on the smooth supply and transportation of our finished products and the various raw materials required for our manufacturing facilities, which is subject to various risks, uncertainties and other hazards beyond our control such as unavailability of vessel space, port congestion, inadequate port infrastructure, accidents, adverse weather conditions, strikes and civil unrest, which could adversely affect supplies from our suppliers. In addition, raw materials and finished products maybe lost or damaged in transit for various reasons including occurrence of accidents or natural disasters. There may also be delay in delivery of raw materials and finished products which may also adversely affect our business and results of operations. A failure to maintain a continuous supply of raw materials and just-in-time delivery for our finished products could materially and adversely affect our business, financial condition and results of operations.

Additionally, if we lose one or more of our transportation providers, we may not be able to obtain terms as favourable as those we receive from those that we currently use, which in turn would increase our costs and adversely affect our operating results. Further, if our transportation providers do not carry sufficient insurance coverage, any losses that may arise during the transportation process will have to be claimed under our insurance policies. We cannot assure you that we will receive compensation for any such claims in a timely manner, or at all, which may adversely affect our business, cash flows, financial condition and results of operations.

Disruptions of transportation services because of weather-related problems, strikes, inadequacies in the road or rail infrastructure, or other events could impair the ability of the third-party transportation providers to deliver us the raw materials and our finished products to our customers in a timely manner, or at all. As a result, in the event there is any disruption in the supply of our raw materials and our finished products, our business, cash flows and results of operations may be adversely affected.

28. If we inadvertently infringe on the intellectual property rights of others, our business and results of operations may be adversely affected.

We cannot determine with certainty as to whether we are infringing on any existing third-party intellectual property rights. Although we typically confirm that our products do not violate existing intellectual property rights of third parties, we may face claims that our products infringe third party intellectual property rights. Even though many of our manufacturing services contracts generally require our customers to indemnify us for infringement claims relating to the product designs, certain customers may be unwilling or unable to satisfy their indemnity obligations. Some of the agreements with our customers provide us temporary ownership of intellectual property for researching, designing, testing and developing products specifically for the customers. Any failure to comply with the terms and conditions of such agreements with our customers may adversely affect our reputation, business, financial condition and results of operations. In addition, we may be responsible for claims that the processes that we use in manufacturing infringe third party intellectual property rights, which may force us to alter our technologies or designs, obtain licenses or cease some of our operations. Such licenses or design modifications can be extremely costly. Further, necessary licenses may not be available to us on satisfactory terms, if at all. Infringement claims could subject us to significant liability for damages and potentially injunctive action and, regardless of merits, could be time-consuming and expensive to resolve. Any of the foregoing could adversely affect our business, financial condition and results of operations.

29. Failure to maintain our customers' confidential information could adversely affect our business, or damage our reputation.

We do not have intellectual property rights over the products we develop and produce for our customers, under the terms of the relevant customer agreements. In certain cases, our customers share their intellectual property rights in the course of the product development process that we carry out for them. We are bound by confidentiality obligations under our non-disclosure agreements with our customers to keep confidential certain details of our customers and to protect their intellectual property, including in relation to technical data such as product designs and drawings that may have been shared with us by our customers.

While it is our policy to enter into confidentiality agreements with our key employees to protect our and our customers' intellectual property, there can be no assurance that these confidentiality agreements will not be breached or that they will provide meaningful protection for our or our customers' intellectual property.

An inadvertent breach or any misuse of intellectual property or proprietary data by any of our employees or business partners may result in termination of contracts by our customers and could expose us to expensive infringement claims. Such claims, irrespective of whether they are successful or not, may cause us to incur substantial cost and diminish our goodwill and reputation, making it difficult for us to compete effectively and could adversely affect our business, financial condition and results of operations.

30. Any failure to protect and leverage our intellectual property rights could adversely affect our competitive position, business, financial condition and results of operation.

We have registered certain trademarks in India. See "Business—Intellectual Property" and "Government and Other Approvals" on pages 136 and 284, respectively. The use of our trademarks or logos by third parties could adversely affect our reputation, which could in turn adversely affect our business and results of operations. We may not be able to prevent infringement of our trademarks and a passing off action may not provide sufficient protection until such time that this registration is granted.

If our trademarks or other intellectual property are improperly used, the value and reputation of our business could be harmed. The measures we take to protect our intellectual property may not be adequate to prevent unauthorized use of our intellectual property by third parties. Notwithstanding the precautions we take to protect our intellectual property rights, it is possible that third parties may copy or otherwise infringe upon our rights, which may adversely affect our business, financial condition and results of operations.

31. Compliance with, and changes in, safety, health and environmental laws and regulations may increase our compliance costs and as such adversely affect our business, results of operations and financial condition.

We are subject to a broad range of safety, health, environmental and related laws and regulations in India, which impose controls on the disposal and storage of raw materials, noise emissions, air and water discharges on the storage, handling, discharge and disposal of chemicals, employee exposure to hazardous substances and other aspects of our operations. For example, the laws in India limit the amount of hazardous and pollutant discharge that our manufacturing facilities may release into the air and water. The discharge of substances that are chemical in nature or of other hazardous substances into the air, soil or water beyond these limits may cause us to be liable to regulatory bodies and incur costs to remedy the damage caused by such discharges. Any of the foregoing could subject us to litigation, which may increase our expenses in the event we are found liable, and could adversely affect our reputation. The Draft Environment Impact Assessment 2020 ("EIA 2020") has been issued by the Ministry of Forest, Environment and Climate Change, which when notified, will supersede the Environment Impact Assessment 2006. The EIA 2020, among other things, also aims to strengthen the monitoring mechanism for compliance of conditions for prior environment clearance. We may be subject to stricter compliance requirements under the EIA 2020 for the facilities

that we may setup in future and any such increased compliance may lead to increase in compliance cost and may adversely affect our business, financial condition and results of operations. Also, see "Key Regulations and Policies" on page 140.

The adoption of stricter health and safety laws and regulations, stricter interpretations of existing laws, increased governmental enforcement of laws or other developments in the future may require that we make additional capital expenditure, incur additional expenses or take other actions in order to remain compliant and maintain our current operations. We may inadvertently fail to comply with such regulations which could lead to enforced shutdowns and other sanctions imposed by the relevant authorities. Complying with, and changes in, these laws and regulations may increase our compliance costs and adversely affect our business, financial condition and results of operations.

32. We derive a portion of our revenues from export sales to certain countries and could be adversely affected by any adverse changes in the conditions affecting these markets. Further, any change in the benefits and incentives under certain export promotion schemes applicable to us or a delay in disbursement of benefits under such schemes may adversely affect our results of operations.

A portion of our revenues is dependent on export of our products to Asia, the United States, Europe, Africa, the Middle East and Latin America. In the event of a slowdown in these regions, or any developments that make our products less attractive in any of these regions, we may experience adverse effects on our business and results of operations. Our revenues from these markets may decline as a result of increased competition, regulatory action, pricing pressures, fluctuations in the demand for or supply of our products. Further, our exports are subject to the risks that are specific to each country and region we export to, as well as risks associated with international operations, in general. These risks include complying with changes in foreign laws, regulations and policies, including restrictions on trade, import and export license requirements, and tariffs and taxes, intellectual property enforcement issues and changes in foreign laws, or meet the conditions stipulated in our licenses, we may be subject to penalties and other regulatory actions, which could adversely affect our reputation, business, prospects, result of operations and financial condition.

Our Company currently avails benefits under certain export promotion schemes such as the Remission of Duties and Taxes on Exported Products Scheme, the Duty Drawback Scheme and the Merchandise Exports from India Scheme. In Fiscals 2021, 2020 and 2019, these export incentives amounted to ₹14.37 million, ₹4.50 million and ₹4.86 million, respectively. Any reduction or withdrawal of such benefits or our inability to meet any of the conditions prescribed under any of the schemes would adversely affect our business, financial condition and results of operations. Further, the benefits or incentives under such schemes are available to us for a fixed period subject to compliance with various terms and conditions and such incentive are not subject to renewal. We cannot assure you that we will continue to enjoy these benefits in the future or will be able to obtain timely disbursement of such benefits.

33. We are susceptible to risks relating to compliance with various labour, workplace and related laws.

We are subject to stringent labour laws and regulations including those governing detailed procedures for the establishment of unions, dispute resolution and employee removal and legislation that imposes certain financial obligations on employers upon retrenchment. We are also subject to laws and regulations governing relationships with employees in such areas as minimum wage and maximum working hours, overtime, working conditions, hiring and termination of employees, contract labour and work permits.

For certain operations and processes, we or our independent contractors engage contract labour. Engagement of such labour is regulated by applicable labour laws in India and we could be held responsible for wage payments to labourers in the event of any default by the independent contractor engaged by us in making payment of wages or providing benefits such as payment of, or contribution to, provident fund. Any adverse decision by a regulatory body or court requiring us to employ such contract labour may adversely affect our business and operating margins.

Further, work stoppages due to strikes or other events could result in slowdowns or closures of our operations which may adversely affect our ability to perform our business operations. While we have not experienced any strikes or labour unrest at any of our manufacturing facilities in the past, we cannot assure you that we will not experience work disruptions in the future due to industrial unrest, disputes or other problems with our work force. Furthermore, amendments to labour laws could adversely affect our business, operating costs and margins. In the event the welfare requirements under labour laws and regulations applicable to us change in a manner that requires us to increase payment of employee benefits, we cannot assure you that we will be able to recover such increased labour and compliance costs from our customers, which may adversely affect our business, operations, cash flows and results of operations.

34. Our financing arrangements contain restrictive covenants. Our inability to meet our obligations under our debt financing arrangements could adversely affect our business and financial condition.

As at April 30, 2021, our total borrowings, on a consolidated basis, were ₹115.09 million. In addition, our Company has availed a working capital loan with a sanctioned amount of ₹100.00 million from Kotak Mahindra Bank Limited on June 30, 2021 (the "Kotak Mahindra Working Capital Loan"), which had not been drawn down as at the date of this Draft Red Herring Prospectus.

Any significant increase in our finance cost as a result of fluctuations in interest rates may adversely affect our business and financial condition. Since the interest rates on certain of our borrowings may be subject to changes based on the prime lending rate of the respective bank lenders, such borrowings may be subject to renegotiation and/or escalation on a periodic basis and may not be covered by interest rate hedge agreements. Any future performance issues by us or in the aesthetics industry may result in a downgrade of our credit ratings, which may in turn lead to an increase in our borrowing costs and constrain our access to funds and debt markets and, as a result, may adversely affect our business growth. In addition, any downgrade of our credit ratings could result in default under our financing arrangements or lenders imposing additional terms and conditions in any future financing or refinancing arrangements in the future. If we cannot obtain alternative sources of financing or our costs of borrowings become significantly more expensive, our business and financial condition could be adversely affected.

Moreover, the agreements governing certain of our debt obligations include terms that, in addition to certain financial covenants, restrict our ability to, *inter alia*, without the prior consent of lenders:

- make any changes to our capital structure, ownership or control;
- make any drastic changes to our management operations;
- formulate any scheme of amalgamation or reconstruction;
- undertake any new project, implement any scheme of expansion or acquire fixed assets in excess of specified limits;
- undertake guarantee obligations on behalf of any other company;
- invest in the capital market or in subsidiaries, for acquisitions or for real estate;
- diversify into non-core areas of business;
- reduce or change shareholding of promoter which results in change of management control of our Company;
- declare dividends;
- create any encumbrances over our property or undertakings;
- change the remuneration with regard to remuneration of directors by means of ordinary remuneration or commission, scale of sitting fees etc.; or
- repay amounts borrowed from our Promoters.

Further, a loan facility availed by one of our Promoters, Evergraph, includes terms that, in addition to certain financial covenants applicable to our Company, restrict our ability to modify or amend the constitutional documents of our Company without the prior consent of lender.

Undertaking any of the above without the consent of our lenders or non-compliance with any of the covenants of our financing agreements could trigger an event of default which will entitle the respective lenders to enforce remedies under the relevant terms of the financing agreements, that include, among other things, acceleration in repayment of the amounts outstanding under the financing agreements, enforcement of any security interest created under the financing agreements. While our Company has applied to Kotak Mahindra Bank Limited to obtain its waiver for undertaking the Offer and activities connected thereto, we had not received such consent as at the date of this Draft Red Herring Prospectus. Our failure to obtain such waiver in a timely manner, or at all, could also result in an event of default under the Kotak Mahindra Working Capital Loan. Further, we cannot assure you that we will be able to obtain approvals to undertake any of these activities as and when required or that we will be able to comply with such covenants or other covenants in the future. A default by us under the terms of any financing agreement may also trigger a cross-default under some of our other financing agreements, or any other agreements or instruments containing cross-default provisions which may, individually or in aggregate, adversely affect our operations, financial position and credit rating. For details of our borrowings, see "Financial Indebtedness" on page 233.

35. The Proforma Condensed Consolidated Financial Information included in this DRHP to reflect the impact of the Exotech Acquisition is not indicative of our future financial condition or financial performance.

Our Company recently completed the Exotech Acquisition pursuant to which Exotech became our Subsidiary on April 5, 2021. For further details, see "History and Certain Corporate Matters—Material acquisitions or divestments of business or undertakings, mergers, amalgamations or revaluation of assets in the last 10 years", and "Management's

Discussion and Analysis of Financial Condition and Results of Operations—Exotech Acquisition and Basis of Preparation of the Proforma Condensed Consolidated Financial Information" on pages 149 and 238, respectively.

Our proforma condensed consolidated financial information as at and for the financial year ended March 31, 2021 has been prepared for illustrative purposes only, and presents the impact of the Exotech Acquisition on our Company, including the results of operations and the financial position of our Company that would have resulted had the Exotech Acquisition been completed on a date occurring at the beginning of the last completed financial year presented in the Restated Financial Information, i.e., April 1, 2020. Our Proforma Condensed Consolidated Financial Information are not a substitute for our past results and may not necessarily be indicative of what our actual results of operations, financial position and cash flows would have been for such period or as at such date, nor are these intended to be indicative of expected results or operations in the future periods or our future financial position. For further details, see "Proforma Condensed Consolidated Financial Information" on page 270.

Our Proforma Condensed Consolidated Financial Information does not include all of the information required for financial statements under Ind AS. It does not include any adjustment for liabilities or related costs that may result from the Exotech Acquisition, nor do they reflect any adjustments for potential synergies therefrom. Further, our Proforma Condensed Consolidated Financial Information was not prepared in accordance with auditing or other standards and practices generally accepted in other jurisdictions or in connection with an offering registered with the SEC under the U.S. Securities Act, and consequently, does not comply with the presentation of proforma financial information in accordance with those standards and practices. Accordingly, the degree of reliance placed by investors in other jurisdictions on our Proforma Condensed Consolidated Financial Information should be limited.

36. Failure or disruption of our information technology systems may adversely affect our business, financial condition, results of operations and prospects.

We have implemented various information technology ("IT") systems which covers key areas of our operations, procurement, inventory, sales and dispatch and accounting. We significantly rely on our IT systems for the timely supply of our products to customers. These systems are potentially vulnerable to damage or interruption from a variety of sources, which could result in an adverse effect on our operations. A large-scale IT malfunction could disrupt our business or lead to disclosure of, and unauthorized access to, sensitive Company information. Our ability to keep our business operating depends on the proper and efficient operation, functioning and upgrade of various IT systems, which are susceptible to malfunctions, disruptions and interruptions (including those due to equipment damage, power outages, computer viruses and a range of other hardware, software and network upgrade problems). Such malfunction or disruptions could cause economic losses for which we could be held liable. A failure of our IT systems could also cause damage our reputation which could harm our business. Any of these developments, alone or in combination, could adversely affect our business, financial condition and results of operations.

Further, unavailability of, or failure to retain, well trained employees capable of constantly servicing our IT systems may lead to inefficiency or disruption of IT systems thereby adversely affecting our ability to operate efficiently. Any failure or disruption in the operation of these systems or the loss of data due to such failure or disruption (including due to human error or sabotage) may affect our ability to plan, track, record and analyse work in progress and sales, process financial information, meet business objectives based on IT initiatives such as product life cycle management, manage our creditors, debtors, manage payables and inventory or otherwise conduct our normal business operations, which may increase our costs and otherwise materially adversely affect our business, financial condition, results of operations and prospects.

37. Our insurance coverage may not be adequate to protect us against all material risks.

Our principal types of insurance coverage include among others, protection from fire, burglary, marine sales turn over policy to cover various risks during the transit of goods and insurance policies for our employees such as group mediclaim insurance policy, group personal accident insurance policy and employees compensation insurance. We also maintain a directors' and officers' management liability and company reimbursement insurance policy for all our Directors.

We cannot assure you that any claim under the insurance policies maintained by us will be honoured fully, in part or on time, or that we have taken out sufficient insurance to cover all our losses. In addition, our insurance coverage expires from time to time. We apply for the renewal of our insurance coverage in the normal course of our business, but we cannot assure you that such renewals will be granted in a timely manner, at acceptable cost, or at all. Additionally, in future, we may be required to bear increased premiums for our insurance to provide coverage for pandemics such as COVID-19. Our Company's total insurance coverage was ₹1,740.00 million, which covered 157.55% of our Company's tangible assets (excluding freehold land and vehicles) as at March 31, 2021. Our Subsidiary's total insurance coverage was ₹343.50 million, which covered 238.26% of our Subsidiary's tangible assets (excluding freehold land and vehicles), as at March 31, 2021.

To the extent that we suffer loss or damage, or successful assertion of one or more large claims against us for events for which we are not insured, or for which we did not obtain or maintain insurance, or which is not covered by insurance, exceeds our insurance coverage or where our insurance claims are rejected, the loss would have to be borne by us and our results of operations, financial performance and cash flows could be adversely affected. Also see "Our Business – Insurance" on page 136.

38. Our contingent liabilities could adversely affect our financial condition if they materialize.

According to our Company's Restated Financial Information, as at March 31, 2021, our Company's contingent liabilities that have not been provided for are as set out in the table below.

(₹ million)

Particulars	As at March 31, 2021
Guarantee deposits with banks	0.10
Claim towards freehold land	20.40*

^{*} Our Company had purchased a freehold land located at survey no. 5/11 (old survey no. 5/1), Thalaghattapura Village, Uttarahalli Hobli, Bangalore South Taluk in the year 2001, measuring 37 guntas and consisting of Schedule A (measuring 19 guntas) and Schedule B (measuring 17 guntas). On transition to Ind AS, our Company elected to fair value the freehold land at deemed cost of ₹278.10 million. Our Company and our Promoter, K.A. Joseph, are involved in a legal dispute with a legal heir of the erstwhile owner of the freehold land for separate possession of 1/7 share of Schedule A of the freehold land. The amount of ₹20.40 million was been arrived at by calculating 1/7 share of fair value of Schedule A of the freehold land. As our Company is contesting this claim, outflows and other consequential payments, if any, arising out of this claim would depend on the outcome of the dispute. For details of the ongoing litigation pertaining to this land, see "Outstanding Litigation and Material Developments—Litigation against K.A. Joseph" on pages 279 and 280, respectively.

If any of these contingent liabilities materialize, our results of operations and financial condition may be adversely affected. For further details, see "Financial Information" on page 174.

39. There are other interests of our Promoters and our Directors in our Company, other than normal remuneration or benefits or reimbursement of expenses incurred.

Our Promoters are interested in our Company to the extent: of their respective shareholding in our Company and the dividends and other distributions thereon, and in the case of K.A. Joseph, he is interested in our Company to the extent of: (i) his promotion of our Company; (ii) the shareholding of his relatives in our Company and the dividends payable, if any, and any other distributions in respect of the Equity Shares held by them or their relatives; (ii) being the Managing Director of our Company and the remuneration, sitting fees or reimbursement of expenses payable by our Company to him; (iv) of being a subscriber to the Memorandum of Association; and (v) transfer of the land located at survey no. 5/11 (old survey no. 5/1), Thalaghattapura Village, Uttarahalli Hobli, Bangalore South Taluk to the partnership firm, S.J.S. Enterprises (erstwhile name of our Company) in 2001 (for details of the ongoing litigation pertaining to this land, see "Outstanding Litigation and Material Developments—Litigation against K.A. Joseph" on page 280).

Additionally, Kazi Arif Uz Zaman, our Non-Executive Nominee Director, is interested in our Company to the extent of providing management consultancy services for a professional fee of ₹3.50 million, to assist our Company with the Exotech Acquisition, pursuant to the engagement letter dated January 19, 2021. For more information, see "Our Management—Interest of our Directors" on page 156.

One of our Promoters, Evergraph, does not possess significant experience in the decorative aesthetics industry. Evergraph has entered into an arrangement with Sanders Consulting, a company jointly owned by our Executive Director and CEO, Sanjay Thapar, pursuant to which Evergraph has agreed to make certain payments to Sanders Consulting in exchange for non-binding strategic and operational advice in relation to its activities and investments in the industrial graphics sector, among others. For more information, see "Our Management—Interest of Directors" on page 156. Sanders Consulting also owns certain Equity Shares in our Company. For more information, see "Capital Structure—Details of shareholding of the major Shareholders of our Company" on page 78.

40. Our Promoters will continue to retain certain influence over our Company after completion of the Offer, which will allow them to influence the outcome of matters submitted for approval of our Shareholders.

The aggregate pre-Offer shareholding of our Promoters, as on the date of this Draft Red Herring Prospectus is 98.60% of the issued, subscribed and paid-up Equity Shares. For details, see "Capital Structure" on page 72. Consequently, our Promoters will continue to exercise certain influence over us after completion of the Offer, including being able to control the composition of our Board of Directors and determine decisions requiring simple or special majority voting, and our other Shareholders may be unable to affect the outcome of such voting.

Our Board composition shall at all times remain compliant with the applicable provisions of the Companies Act and the SEBI Listing Regulations, and we believe that the nominee rights proposed to be retained by our Promoters

subsequent to the Offer are not prejudicial to the interests of any Shareholder, including any public Shareholder. However, there can be no assurance that the continuing right of our Promoters for representation on our Board will not be considered as a special right by any of our present or future Shareholders. Our Promoters may, in the future, take or block actions with respect to our business which may conflict with our best interests or the interests of other minority Shareholders, such as actions with respect to future capital raising. They could delay, defer or cause a change of our control or a change in our capital structure, a merger, consolidation, takeover or other business combination involving us or discourage or encourage a potential acquirer from acquiring us. We cannot assure you that our Promoters will always act to resolve any future conflicts of interest in our favour, thereby adversely affecting our business, results of operations and prospects.

Further, one of our Promoters, Evergraph, has availed a loan from certain overseas lenders, for which security has been created in favour of such overseas lenders over the shares of Evergraph held by Everstone Capital Partners II LLC, the promoter of Evergraph. If such security over such shares is enforced in accordance with the relevant loan facility documentation, it could potentially lead to a change in control of our Company.

41. Fraud, theft, employee negligence or similar incidents may adversely affect our results of operations and financial condition.

Our operations may be subject to incidents of theft or damage to inventory in transit and prior to or during warehouse stocking. Our business may also encounter some inventory loss on account of employee theft, vendor fraud and general administrative errors. While we have never experienced any such instance in the past, there can be no assurance that we will not experience any fraud, theft, employee negligence, security lapse, loss in transit or similar incidents in the future, which could adversely affect our results of operations and financial condition. Additionally, losses due to theft, fire, breakage or damage caused by other casualties, could adversely affect our results of operations and financial condition.

42. We are subject to the risk of failure of, or a material weakness in, our internal control systems.

We are exposed to risks arising from the inadequacy or failure of internal systems or processes, and any actions we may take to mitigate these risks may not be sufficient to ensure an effective internal control environment. Errors may be repeated or compounded before they are discovered and rectified. Our management information systems and internal control procedures may not be able to identify non-compliance in a timely manner, or at all. Where internal control weaknesses are identified, our actions may not be sufficient to fully correct such weaknesses. In addition, several of our collection related processes are yet to be fully automated, which may increase the risk that human error, tampering or manipulation will result in losses that may be difficult to detect. As a result, we may incur expenses or suffer monetary losses, which may not be covered by our insurance policies and may adversely affect our business, financial condition and results of operations.

43. We have not been able to trace certain secretarial records and documents in relation to certain transfers of Equity Shares involving one of our Promoters, K.A. Joseph and an allotment to K.A. Joseph. We cannot assure you that no legal proceedings or regulatory actions will be initiated against our Company in the future in relation to missing secretarial records.

We manage our internal compliance by monitoring and evaluating internal controls and ensuring all relevant statutory and regulatory compliances. However, there can be no assurance that deficiencies in our internal controls will not arise, or that we will be able to implement, and continue to maintain, adequate measures to rectify or mitigate any such deficiencies in our internal controls, in a timely manner or at all. Despite conducting searches of our internal records, we are unable to trace, certain secretarial records such as Form 1 for allotment of 25,330 Equity Shares to K.A. Joseph on June 21, 2005 and share transfer forms for transfer of 120,000 and 140,000 Equity Shares to Serigraph Inc. from K.A. Joseph on April 23, 2007 and January 7, 2008, respectively.

In the absence of such records, or for discrepancies therein, we have relied on minutes of meetings of the Company, our register of share transfers, our register of members and the form FC-TRS filings made by the transferees with the RBI, as applicable, in order to ascertain details of such transfers. Although no regulatory action/litigation is pending against us in relation to such untraceable secretarial and other corporate records, we cannot assure you that we will not be subject to penalties imposed by regulatory authorities in this respect. Accordingly, we cannot assure you that our Company will not be subject to any action, including monetary penalties by statutory authorities on account of any non-availability of any of its secretarial records, which may adversely affect our business, financial condition and reputation. We also cannot assure you that such secretarial and other corporate records and documents will be available with us in the future.

For further details, see "Capital Structure—Share Capital History of our Company" and "Capital Structure—History of Equity Share capital held by our Promoters" on pages 72 and 73, respectively.

44. Any future transactions with related parties may potentially involve conflicts of interest.

It is likely that we may enter into transactions with related parties in the future. Although going forward, all material related party transactions that we may enter into, will be subject to the Board's or Shareholders' approval, as necessary under the Companies Act and the SEBI Listing Regulations, we cannot assure you that such transactions, individually or in the aggregate, will not adversely affect our financial condition and results of operations or that we would achieve more favourable terms if such transactions are entered into with unrelated parties. Such related party transactions may potentially involve conflicts of interest. For details of related party transactions, see Note 37 included in Annexure VII to the Restated Financial Information in "Financial Information" on page 174.

45. Information relating to the installed capacity, actual production and capacity utilization of our manufacturing facilities included in this Draft Red Herring Prospectus are based on various assumptions and estimates and future production and capacity may vary.

Information relating to the installed capacity, actual production and capacity utilization of our manufacturing facilities included in this Draft Red Herring Prospectus are based on various assumptions and estimates of our management that have been taken into account by an independent chartered engineer in the calculation of the installed capacity, actual production and capacity utilization of our manufacturing facilities and such calculations may not be computed on the basis of any standard methodology and may not be comparable to that employed by other aesthetics companies. These assumptions and estimates include the period during which the manufacturing facilities operated in a year, the number of machine-working hours per day, working shifts and breaks by the workmen, seamless working of each machine cycle time, scheduled maintenance activities, floor-wise dedicated set up of machines and availability of printing machines.

Actual production levels and future capacity utilization rates may vary significantly from the estimated production capacities of our manufacturing facilities and their historical capacity utilization rates. Undue reliance should therefore not be placed on our historical installed capacity, actual production and capacity utilization for our manufacturing facilities included in this Draft Red Herring Prospectus. See "Our Business—Manufacturing Capacity and Capacity Utilization" on page 123.

46. This Draft Red Herring Prospectus contains information from industry sources including the industry report commissioned from CRISIL. Investors are advised not to place undue reliance on such information.

This Draft Red Herring Prospectus includes information derived from third party industry sources and from a report dated June 2021, titled "Assessment of Select Aesthetic Components" prepared by CRISIL (the "CRISIL Report"), which has been commissioned, and paid for, by our Company for the purposes of confirming our understanding of the aesthetics industry exclusively in connection with the Offer. Our Company, our Promoters, our Directors and the BRLMs have not independently verified the information in the CRISIL Report and other information under "Industry Overview" on page 90. Further, the reports use certain methodologies for market sizing and forecasting. There are no standard data gathering methodologies in the markets in which we operate, and methodologies and assumptions vary widely among different industry sources. Such assumptions may change based on various factors. We cannot assure you that such assumptions are correct or will not change and, accordingly, our position in the market may differ from that presented in this Draft Red Herring Prospectus. Further, the CRISIL Report or any other industry data or sources are not recommendations to invest in our Company. You should consult your own advisors and undertake an independent assessment of information in this Draft Red Herring Prospectus based on, or derived from, the CRISIL Report. You are advised not to place undue reliance on the CRISIL Report or extracts thereof as included in this Draft Red Herring Prospectus, when making your investment decision. Also, see "Certain Conventions, Presentation of Financial, Industry and Market Data and Currency of Presentation-Industry and Market Data" and "Industry Overview" on pages 18 and 90, respectively.

47. Certain non-GAAP financial measures and performance indicators used in this Draft Red Herring Prospectus to review and analyse our financial and operating performance may have limitations as analytical tools, may vary from any standard methodology applicable across the aesthetics or manufacturing industry, and may not be comparable with financial or statistical information of similar nomenclature computed and presented by other aesthetics or manufacturing companies.

We use certain supplemental non-GAAP measures to review and analyse our financial and operating performance from period to period, and to evaluate our business, which have been included in this Draft Red Herring Prospectus. Although these non-GAAP measures are not a measure of performance calculated in accordance with applicable accounting standards, our Company's management believes that they are useful to an investor in evaluating us because they are widely used measures to evaluate a company's operating and financial performance. For more information on the non-GAAP financial measures used in this Draft Red Herring Prospectus, see "Certain Conventions, Presentation of Financial, Industry and Market Data and Currency of Presentation—Non-GAAP Financial Measures", "Definitions and Abbreviations" and "Management's Discussion and Analysis of Financial Condition and Results of Operations—Non-GAAP Measures" on pages 18, 1 and 239, respectively.

Presentation of these non-GAAP financial measures and key performance indicators should not be considered in isolation from, or as a substitute for, analysis of our historical financial performance, as reported and presented in our Restated Financial Information or the Proforma Condensed Consolidated Financial Information set out in this Draft Red Herring Prospectus. These non-GAAP financial measures and performance indicators are not defined under Ind AS, are not presented in accordance with Ind AS and have limitations as analytical tools which indicate, among other things, that they do not reflect our cash expenditures or future requirements for capital expenditure or contractual commitments or the changes in, or cash requirements for, our working capital needs; or the finance cost, or the cash requirements necessary to service our debt. These non-GAAP financial measures may differ from similar titled information used by other companies, including peer companies, who may calculate such information differently and hence their comparability with those used by us may be limited. Therefore, these non-GAAP financial measures and key performance indicators should not be viewed as substitutes for performance or profitability measures under Ind AS or as indicators of our operating performance, cash flows, liquidity or profitability.

48. Any unsecured loans taken by our Company and Subsidiary may be recalled at any time.

In case we avail of any unsecured loans, including working capital loans, some of them may be recalled at any time at the option of the lender. There can be no assurance that the lenders will not recall such borrowings or if we will be able to repay loans advanced to us in a timely manner or at all. In the event that any lender seeks a repayment of any such loan, we would need to find alternative sources of financing, which may not be available on commercially reasonable terms, or at all. As a result, if such unsecured loans are recalled at any time, it may adversely affect our financial condition and results of operations.

49. Certain of our investments may be subject to market risk and we have not made any provisions for a decline of the value of such investments.

We have made certain investments such as investments in mutual funds. As at March 31, 2021, the fair value of these investments measured through profit or loss was ₹814.66 million, which constituted 25.84% of our total net worth. The value of these investments depends on several factors beyond our control, including the prevailing Indian and international economic conditions, inflationary expectations and the RBI's monetary policies and is sensitive to a change in the net asset value of the mutual funds. We have not made any provision for any decline value of these investments. Any decline in the value of these investments could adversely affect our financial condition and results of operations.

50. We cannot assure payment of dividends on the Equity Shares in the future.

While our declaration of dividends is at the discretion of our Board and subject to Shareholder approval as set out in the section "Dividend Policy" on page 173, the amount of future dividend payments by our Company, if any, will depend upon our future earnings, financial condition, cash flows, working capital requirements, capital expenditures, applicable Indian legal restrictions and other factors. Our Company may decide to retain all of its earnings to finance the development and expansion of its business and therefore, we may not declare dividends on the Equity Shares. Additionally, we may, in the future, be restricted by the terms of our loan agreements to make any dividend payments unless otherwise agreed with our lenders.

51. Our Company will not receive any proceeds from the Offer.

The Offer comprises an Offer for Sale aggregating up to ₹8,000.00 million by the Selling Shareholders. Our Company will not receive any proceeds of the Offer. However, in the event that the Offer is withdrawn or not completed for any reason whatsoever, all the Offer related expenses will be exclusively borne by our Company. The expenses of the Selling Shareholders will, at the outset, be borne by our Company and each Selling Shareholder will reimburse our Company for such expenses (inclusive of taxes) incurred by our Company on behalf of such Selling Shareholders, in relation to the Offer, upon successful completion of the Offer in the manner as prescribed under applicable law and in a manner as may be mutually agreed among our Company and the Selling Shareholders.

External Risk Factors

Risks related to India

52. Political, economic or other factors that are beyond our control may have a material adverse effect on our business, operations, prospects or financial results.

We are dependent on domestic, regional and global economic and market conditions. Our performance, growth and market price of the Equity Shares are and will be dependent to a large extent on the health of the economies in which we operate.

While our Company is incorporated in India, our products are sold in, among other regions, India, the rest of Asia, the United States, Europe, Africa, the Middle East and Latin America. All of our assets and employees are located in India, and we intend to continue to develop and expand our business in India. Political and economic instability, slowdown or conflict in these regions or worldwide could materially and adversely affect our business and financial results.

Our business and financial condition could be impacted by certain factors, including the following:

- any slowdown in the Indian economy in the future;
- increase in interest rates may adversely impact our access to capital and increase our borrowing costs, which may constrain our ability to grow our business and operate profitably;
- a change in the trade policies, in terms of tariff and non-tariff barriers, in the countries from which we import raw materials and to which we export our products, may adversely affect our profitability;
- fluctuations in India's foreign exchange reserves may affect liquidity and interest rates in the Indian economy as well as the valuation of the Indian Rupee, which may adversely affect our financial condition;
- political instability, resulting from a change in government or in economic and fiscal policies, may adversely affect economic conditions in India;
- any adverse fluctuations in global commodity prices;
- the occurrence of natural or man-made disasters or epidemic or pandemic such as COVID-19 may adversely
 affect economic conditions in India; and
- civil unrest, acts of violence, terrorist attacks, regional conflicts or situations or war may adversely affect the financial markets, which may impact our business, financial condition, results of operations and cash flows.

A portion of our raw material is currently sourced from China. Relations between India and China have been volatile over the past year. If the relationship deteriorates further or there is an escalation of conflict, our supply chain may be disrupted, which could adversely affect our business, financial condition and results of operations.

Trade deficits could also adversely affect our business. India's trade relationships with other countries and its trade deficit, driven to a major extent by global crude oil prices, may adversely affect Indian economic conditions. Crude oil prices have been volatile over the past year, and if trade deficits increase or are no longer manageable because of the rise in global crude oil prices or otherwise, the Indian economy, and therefore our business and our financial results may be materially and adversely impacted.

53. If inflation were to rise in India, we might not be able to increase the prices of our products and services at a proportional rate in order to pass costs on to our customers and our profits may decline.

Inflation rates could be volatile. The Indian economy has had sustained periods of high inflation in the recent past and we may face high inflation in the future. High rates of inflation could contribute to an increase in interest rates and increased costs of raw material, increased costs of transportation and may increase our employee costs and decrease demand for our products and services, which may adversely affect our profitability and competitive advantage, to the extent that we are unable to pass on increased employee costs by increasing cost of our products and services, which may in turn adversely affect our business, financial condition and results of operations.

54. Changing laws, rules and regulations and legal uncertainties, adverse application or interpretation of corporate and tax laws, may adversely affect our business, prospects and results of operations.

The regulatory and policy environment in which we operate is evolving and subject to change. Our business and financial performance could be adversely affected by unfavourable changes in or interpretations of existing, or the promulgation of new, laws, rules and regulations applicable to us and our business. In such instances, and including the instances mentioned below, our business, results of operations and prospects may be adversely impacted, to the extent that we are unable to suitably respond to and comply with any such changes in applicable law and policy. Any political instability in India, such as corruption, scandals and protests against certain economic reforms, which have occurred in the past, could slow the pace of liberalization and deregulation. The rate of economic liberalization could change, and specific laws and policies affecting foreign investment, currency exchange rates and other matters affecting investment in India could change as well.

The GoI has recently introduced a new law relating to social security and wages in September 2020, the Code for Social Security (the "Social Security Code"). This code will impact overall employee expenses and, in turn, could impact the profitability of our Company. Under the Social Security Code, a new concept of deemed remuneration has been introduced, such that where an employee receives more than half (or such other percentage as may be notified by the GoI), of their total remuneration in the form of allowances and other amounts that are not included within the definition of wages under the Social Security Code, the excess amount received shall be deemed as remuneration and

accordingly be added to wages for the purposes of the Social Security Code and the compulsory contribution to be made towards the employees' provident fund. The Social Security Code has been published in the Gazette of India. The effective date from which the Social Security Code will be applicable is yet to be notified and the rules are yet to be finalized.

The application of various Indian tax laws, rules and regulations to our business, currently or in the future, is subject to interpretation by the applicable taxation authorities. Any future amendments may affect our benefits such as exemption for income earned by way of dividend from investments in other domestic companies and units of mutual funds, exemption for interest received in respect of tax free bonds, and long-term capital gains on equity shares if withdrawn by the statute in the future, and the same may no longer be available to us. Any adverse order passed by the appellate authorities/ tribunals/ courts would have an effect on our profitability.

Unfavourable changes in or interpretations of existing, or the promulgation of new, laws, rules and regulations including foreign investment and stamp duty laws governing our business and operations could result in us being deemed to be in contravention of such laws and may require us to apply for additional approvals. For instance, the Supreme Court of India has in a decision clarified the components of basic wages which need to be considered by companies while making provident fund payments, which resulted in an increase in the provident fund payments to be made by companies. Any such decisions in future or any further changes in interpretation of laws may have an impact on our results of operations.

Further, the GoI has announced the union budget for Fiscal 2022, pursuant to which the Finance Bill, 2021 (the "Finance Bill"), has introduced various amendments. The Finance Bill has received assent from the President of India on March 28, 2021, and has been enacted as the Finance Act, 2021 (the "Finance Act"). We are yet to assess the complete impact that any amendments made pursuant to the Finance Act would have on our business, financial condition and results of operations. Furthermore, changes in capital gains tax or tax on capital market transactions or the sale of shares could affect investor returns. As a result, any such changes or interpretations could have an adverse effect on our business and financial performance. For further discussion on capital gains tax, see "—62. Investors may be subject to Indian taxes arising out of capital gains on the sale of the Equity Shares" on page 54.

There can be no assurance that the GoI will not implement new regulations and policies requiring us to obtain approvals and licenses from the GoI or other regulatory bodies, or impose onerous requirements and conditions on our operations. Any such changes and the related uncertainties with respect to the applicability, interpretation and implementation of any amendment or change to governing laws, regulation or policy, including by reason of an absence, or a limited body, of administrative or judicial precedent in the jurisdictions in which we operate may be time consuming as well as costly for us to resolve and may impact the viability of our current business or restrict our ability to grow our business in the future. It may also have a material adverse effect on our business, financial condition, cash flows and results of operations. In addition, we may have to incur expenditures to comply with the requirements of any new regulations, which could materially harm our results of operations or cash flows. Any unfavourable changes to the laws and regulations applicable to us could also subject us to additional liabilities.

We are unable to determine the impact of any changes in or interpretations of existing, or the promulgation of, new, laws, rules and regulations applicable to us and our business. If that was to occur it could result in us, our business, operations or group structure being deemed to be in contravention of such laws and/or may require us to apply for additional approvals. We may incur increased costs and other burdens relating to compliance with such new requirements, which may also require significant management time and other resources, and any failure to comply may adversely affect our business, results of operations and prospects. Uncertainty in the applicability, interpretation or implementation of any amendment to, or change in, governing law, regulation or policy, including by reason of an absence, or a limited body, of administrative or judicial precedent may be time consuming as well as costly for us to resolve and may impact the viability of our current business or restrict our ability to grow our business in the future.

55. Recent global economic conditions have been challenging and continue to affect the Indian market, which may adversely affect our business, financial condition, results of operations and prospects.

The Indian economy and its securities markets are influenced by economic developments and volatility in securities markets in other countries. Investors' reactions to developments in one country may have adverse effects on the market price of securities of companies located in other countries, including India. The ongoing COVID-19 pandemic has caused an economic downturn in several major economies and generated volatility in, and general adverse impact on, the global securities markets, including in India; further, it is not possible for us to predict the extent and duration of this volatility and adverse impact on the global or Indian securities markets, including any possible impact on our Equity Shares. For further discussion on COVID-19, see "—1. The coronavirus disease (COVID-19) and the measures taken by the government to curb its spread could materially and adversely affect our business, financial condition and results of operations. The extent to which the COVID-19 pandemic will impact our business, operations and financial performance is uncertain and cannot be predicted." on page 24. Negative economic developments, such as rising fiscal or trade deficits, or a default on national debt, in other emerging market countries may also affect investor confidence and cause increased volatility in Indian securities markets and indirectly affect the Indian economy in

general. Any worldwide financial instability could also have a negative impact on the Indian economy, including the movement of exchange rates and interest rates in India and could then adversely affect our business, financial performance and the price of our Equity Shares.

Large budget deficits and rising public debts in recent years, for example in Europe, have triggered sovereign debt finance crises that resulted in the bailouts of European economies and elevated the risk of government debt defaults, forcing governments to undertake aggressive budget cuts and austerity measures, in turn underscoring the risk of global economic and financial market volatility. Financial markets and the supply of credit could continue to be negatively impacted by ongoing concerns surrounding the sovereign debts and/or fiscal deficits of several countries in Europe, the possibility of further downgrades of, or defaults on, sovereign debt, concerns about a slowdown in growth in certain economies and uncertainties regarding the stability and overall standing of the European Monetary Union. Increased budget deficits and the incurrence of additional public debt in Europe and other developed markets as a result of the COVID-19 pandemic may exacerbate these risks and uncertainties.

Further deterioration in the global economy as a result of COVID-19 or otherwise, or the perception that such deterioration could occur, may continue to adversely affect global economic conditions and the stability of global financial markets, and may significantly reduce global market liquidity and restrict the ability of key market participants to operate in certain financial markets. Any of these factors could depress economic activity and restrict our access to capital, which could adversely affect our business, financial condition, cash flows and results of operations and reduce the price of our Equity Shares. Any financial disruption could adversely affect our business, results of operations shareholders' equity and the price of our Equity Shares.

56. Significant differences exist between Ind AS used to prepare our financial information and other accounting principles, such as IFRS and U.S. GAAP, with which investors may be more familiar.

The SEBI ICDR Regulations requires us to, for the purposes of disclosure in this Draft Red Herring Prospectus, prepare and present our financial statements for the last three Fiscals (in this case, for Fiscals 2021, 2020 and 2019) in accordance with Ind AS. Our Company transitioned to the Ind AS with a transition date of April 1, 2019. Our financial statements as at and for the financial year ended March 31, 2021 are the first that we have prepared in accordance with Ind AS. Our Restated Financial Information included in this Draft Red Herring Prospectus is presented in conformity with Ind AS, restated in accordance with the requirements of Section 26 of part I of the Companies Act, 2013, the SEBI ICDR Regulations and the Guidance Note on "Reports in Company Prospectus (Revised 2019)" issued by the ICAI. These include the financial statements of our Company as at and for the financial year end March 31, 2019, prepared on a proforma basis in accordance with the SEBI Circular SEBI/HO/CFD/DIL/CIR/P/2016/47 dated March 31, 2016. Our Proforma Condensed Consolidated Financial Information included in this Draft Red Herring Prospectus is also presented in conformity with Ind AS.

Ind AS differs from accounting principles with which prospective investors may be familiar, such as IFRS and U.S. GAAP. We have not attempted to quantify the impact of U.S. GAAP or IFRS on the financial data included in this Draft Red Herring Prospectus, nor do we provide a reconciliation of our financial statements to those of U.S. GAAP or IFRS. U.S. GAAP and IFRS differ in significant respects from Ind AS. Accordingly, the degree to which the Ind AS financial statements, which are restated as per the SEBI ICDR Regulations included in this Draft Red Herring Prospectus, will provide meaningful information is entirely dependent on the reader's level of familiarity with Indian accounting practices. Any reliance by persons not familiar with Indian accounting practices on the financial disclosures presented in this Draft Red Herring Prospectus should be limited accordingly.

57. We may be affected by competition law in India and any adverse application or interpretation of the Competition Act could adversely affect our business.

The Competition Act, 2002, as amended (the "Competition Act"), regulates practices having an appreciable adverse effect on competition in the relevant market in India. Under the Competition Act, any formal or informal arrangement, understanding or action in concert, which causes or is likely to cause an appreciable adverse effect on competition is considered void and results in the imposition of substantial monetary penalties. Further, any agreement among competitors which directly or indirectly: (i) involves the determination of purchase or sale prices, limits or controls production, supply, markets, technical development, investment or provision of services; (ii) shares the market or source of production or provision of services by way of allocation of geographical area, type of goods or services or number of customers in the relevant market; or (iii) results in bid-rigging or collusive bidding is presumed to have an appreciable adverse effect on competition. The Competition Act also prohibits abuse of a dominant position by any enterprise. The combination regulation (merger control) provisions under the Competition Act require acquisitions of shares, voting rights, assets or control or mergers or amalgamations that cross the prescribed asset and turnover based thresholds to be mandatorily notified to, and pre-approved by, the CCI. Additionally, the Competition Commission of India (Procedure in regard to the Transaction of Business Relating to Combinations) Regulations, 2011, as amended, set out the mechanism for implementation of the merger control regime in India. The CCI has extra-territorial powers and can investigate any agreements, abusive conduct or combination occurring outside India if such agreement,

conduct or combination has an appreciable adverse effect on competition in India. However, we cannot predict the impact of the provisions of the Competition Act on the agreements entered into by it at this stage.

If we are affected, directly or indirectly, by the application or interpretation of any provision of the Competition Act, or any award passed by the CCI, or any adverse publicity that may be generated due to scrutiny or prosecution by the CCI or if any prohibition or substantial penalties are levied under the Competition Act, it would adversely affect our business, financial condition, cash flows and results of operations.

58. A downgrade in the sovereign credit rating of India may affect the trading price of the Equity Shares.

India's sovereign rating decreased from Baa2 with a "negative" outlook to Baa3 with a "negative" outlook by Moody's and from BBB with a "stable" outlook to BBB with a "negative" outlook (Fitch) in June 2020; and from BBB "stable" to BBB "negative" by DBRS in May 2020. India's sovereign ratings from S&P is BBB- with a "stable" outlook in September 2020. Any further adverse revisions to India's credit ratings for domestic and international debt by international rating agencies may adversely impact our ability to raise additional financing and the interest rates and other commercial terms at which such financing is available, including raising any overseas additional financing. A downgrading of India's credit ratings may occur, for reasons beyond our control such as, upon a change of government tax or fiscal policy. This could adversely affect our ability to access to the debt capital markets and to fund our growth on favourable terms or at all, and consequently adversely affect our business and financial performance and the price of our Equity Shares.

59. Foreign investors may have difficulty enforcing foreign judgments against us, our management or the Book Running Lead Managers.

Our Company is incorporated under the laws of India. A majority of our Directors and all the executive officers are residents of India and a significant portion of our assets are located in India. As a result, it may not be possible for investors to effect service of process upon us or such persons in jurisdictions outside India, or to enforce against us or such parties judgments obtained in courts outside India based upon the liability provisions of foreign countries, including the civil liability provisions of the federal securities laws of the United States. India exercises reciprocal recognition and enforcement of judgments in civil and commercial matters with a limited number of jurisdictions. In order to be enforceable, a judgment obtained in a jurisdiction which India recognises as a reciprocating territory must meet certain requirements of the Civil Procedure Code, 1908 (the "CPC").

India is not a party to any international treaty in relation to the recognition or enforcement of foreign judgments. Instead, recognition and enforcement of foreign judgments is provided for under Section 13 and Section 44A of the CPC. Section 13 of the Civil Procedure Code provides that a foreign judgment shall be conclusive as to any matter directly adjudicated upon except: (i) where the judgment has not been pronounced by a court of competent jurisdiction; (ii) where the judgment has not been given on the merits of the case; (iii) where it appears on the face of the proceedings that the judgment is founded on an incorrect view of international law or a refusal to recognize the law of India in cases in which such law is applicable; (iv) where the proceedings in which the judgment was obtained were opposed to natural justice; (v) where the judgment has been obtained by fraud; and (vi) where the judgment sustains a claim founded on a breach of any law in force in India.

Section 44A of the Civil Procedure Code provides that where a foreign judgment has been rendered by a superior court in any country or territory outside India which the GoI has by notification declared to be a reciprocating territory, it may be enforced in India by proceedings in execution as if the judgment had been rendered by the relevant court in India. However, Section 44A of the Civil Procedure Code is applicable only to monetary decrees not being in the nature of any amounts payable in respect of taxes or other charges of a like nature or in respect of a fine or other penalty but does not include an arbitration award, even if such an award is enforceable as a decree or judgment.

The United States and Canada have not been declared by the GoI to be a reciprocating territory for the purpose of Section 44A of the Civil Procedure Code. However, the United Kingdom, Singapore and Hong Kong, among others, have been declared by the GoI to be reciprocating territories. A judgment of a court in the United States or another jurisdiction which is not a reciprocating territory may be enforced only by a fresh suit upon the judgment and not by proceedings in execution. The suit must be brought in India within three years from the date of the judgment in the same manner as any other suit filed to enforce a civil liability in India. It is unlikely that a court in India would award damages on the same basis as a foreign court if an action is brought in India. It is also unlikely that an Indian court would enforce a foreign judgment if that court were of the view that the amount of damages awarded was excessive or inconsistent with public policy. A party seeking to enforce a foreign judgment in India is required to obtain approval from the RBI to execute such a judgment or to repatriate outside India any amount recovered.

60. We are, and after the Offer may remain, a "foreign-owned and controlled" company in accordance with the Consolidated FDI Policy and FEMA Non-debt Instruments Rules. We are subject to certain foreign investment restrictions, which could limit our ability to attract foreign investors and our ability to raise foreign capital is subject to certain conditions prescribed under Indian laws.

In accordance with the provisions of the Consolidated FDI Policy and FEMA Non-debt Instruments Rules, our Company is a foreign owned and controlled company. As a foreign-owned and controlled company, our Company is subject to various requirements under the Consolidated FDI Policy and other Indian foreign investment laws. Such requirements include restrictions on undertaking certain business activities without prior GoI approval or at all, and pricing guidelines applicable to issue or transfer of our Equity Shares. Further, as long as we are a foreign-owned and controlled company, we may not be able to undertake certain commercially attractive business activities or investments without prior approval of the GoI or at all.

Foreign investment in Indian securities is subject to regulation by Indian regulatory authorities. Under the foreign exchange regulations currently in force in India, transfers of shares between non-residents and residents are freely permitted (subject to certain exceptions and compliance with sectoral norms and certain other restrictions) if they comply with the pricing guidelines and reporting requirements specified by the RBI. If the transfer of shares is not in compliance with such pricing guidelines or reporting requirements or falls under any of the exceptions referred to above, then a prior regulatory approval will be required. Additionally, shareholders who seek to convert the Rupee proceeds from a sale of shares in India into a foreign currency and repatriate that foreign currency from India will require a no-objection certificate or a tax clearance certificate from the Indian income tax authorities. Additionally, the GoI may impose foreign exchange restrictions in certain emergency situations, including situations where there are sudden fluctuations in interest rates or exchange rates, where the GoI experiences extreme difficulty in stabilizing the balance of payments, or where there are substantial disturbances in the financial and capital markets in India. We cannot assure investors that any required approval from the RBI or any other governmental agency can be obtained on any particular terms or at all. Further, the GoI on April 22, 2020 amended the FEMA Non-debt Instruments Rules pursuant to which any investment into India by an entity of a country which shares a land border with India, or the beneficial owner of an investment into India who is situated in or is a citizen of any such country, shall require the approval of the GoI. For further details, see "Restrictions on Foreign Ownership of Indian Securities" on page 318.

As an Indian company, we are also subject to exchange controls that regulate borrowing in foreign currencies. Such regulatory restrictions could limit our financing sources and could constrain our ability to obtain financing on competitive terms and refinance existing indebtedness. In addition, we cannot assure you that any required regulatory approvals for borrowing in foreign currencies will be granted to us without onerous conditions, or at all. Limitations on foreign debt may adversely affect our business, financial condition and results of operations.

Risks related to the Offer and the Equity Shares

61. Our Equity Shares have never been publicly traded, and may experience price and volume fluctuations following the completion of the Offer. Further, our Equity Shares may not result in an active or liquid market and the price of our Equity Shares may be volatile and you may be unable to resell your Equity Shares at or above the Offer Price or at all. The Offer Price is also not indicative of the market price of the Equity Shares.

Prior to the Offer, there has been no public market for our Equity Shares, and an active trading market may not develop or be sustained after the Offer. Listing and quotation does not guarantee that a market for our Equity Shares will develop or, if developed, does not guarantee the liquidity of such market for the Equity Shares. Investors might not be able to rapidly sell the Equity Shares at the quoted price if there is no active trading in the Equity Shares. The Offer Price will be determined by our Company and the Selling Shareholders in consultation with the BRLMs through the Book Building Process. The Offer Price will be based on numerous factors, including certain qualitative and quantitative factors, the basic and diluted earnings per share, price earnings ratio in relation to the offer price per equity share of the face value, comparison with listed industry peers, if any, and return on net worth as described under "Basis for Offer Price" on page 84 and may not be indicative of the market price for the Equity Shares after the Offer.

The market price of the Equity Shares may fluctuate as a result of, among other things, the following factors, some of which are beyond our control:

- quarterly variations in our results of operations;
- results of operations that vary from the expectations of securities analysts and investors;
- results of operations that vary from those of our competitors;
- changes in expectations as to our future financial performance, including financial estimates by research analysts and investors;
- a change in research analysts' recommendations;

- announcements by us or our competitors of significant acquisitions, strategic alliances, joint operations or capital commitments:
- announcements by third parties or governmental entities of significant claims or proceedings against us;
- developments relating to our peer companies in our industry;
- new laws and governmental regulations applicable to our industry;
- additions or departures of Key Management Personnel;
- changes in exchange rates;
- speculative trading in the Equity Shares;
- investor perception of us and the aesthetics industry;
- the public's reaction to our press releases and adverse media reports;
- fluctuations in stock market prices and volume; and
- general economic and stock market conditions.

Changes in relation to any of the factors listed above could adversely affect the price of the Equity Shares. The market price of the Equity Shares may decline below the Offer Price and investors may not be able to re-sell Equity Shares at or above the Offer Price resulting in a loss of all or part of the investment.

62. Investors may be subject to Indian taxes arising out of capital gains on the sale of the Equity Shares.

Under the current Indian tax laws and unless specifically exempted, capital gains arising from the sale of equity shares in an Indian company are generally taxable in India. However, any gain realized on the sale of listed equity shares on or before March 31, 2018 on a stock exchange held for more than 12 months will not be subject to capital gains tax in India if Securities Transaction tax ("STT") is paid on the sale transaction and additionally, as stipulated by the Finance Act, 2017, STT had been paid at the time of acquisition of such equity shares on or after October 1, 2004, except in the case of such acquisitions of equity shares which are not subject to STT, as notified by the GoI under notification no. 43/2017/F. No. 370142/09/2017- TPL on June 5, 2017. However, the Finance Act, 2018, has levied taxes on such long-term capital gains exceeding ₹100,000.00 arising from a sale of equity shares on or after April 1, 2018, while continuing to exempt the unrealized capital gains earned up to January 31, 2018 on such equity shares subject to specific conditions. Accordingly, you may be subject to payment of long-term capital gains tax in India, in addition to payment of STT, on the sale of any equity shares held for more than 12 months. STT will be levied on and collected by a domestic stock exchange on which the equity shares are sold.

With respect to capital gains arising in an off market sale, long term capital gains are subject to tax at the rate of 10.00% (plus applicable surcharge and cess) without the exemption of ₹100,000. Short-term capital gains, arising from the sale of such equity shares on a stock exchange would be subject to tax at the rate of 15.00% (plus applicable surcharge and cess), while short term capital gains arising in an off-market sale would be subject to tax at a higher rate of 40.00% (plus applicable surcharge and cess) in the case of foreign companies and 30.00% (plus applicable surcharge and cess) in the case of other non-resident taxpayers.

Further, any gain realized on the sale of listed equity shares held for a period of 12 months or less will be subject to short-term capital gains tax at in India. Capital gains arising from the sale of equity shares will be exempt from taxation in India in cases where an exemption is provided under a treaty between India and the country of which the seller is a resident. Generally, Indian tax treaties do not limit India's ability to impose tax on capital gains. As a result, residents of other countries may be liable for tax in India as well as in their own jurisdictions on gains arising from a sale of equity shares.

The Finance Act, 2019, which amended the Indian Stamp Act, 1899 with effect from July 1, 2020, clarified that, in the absence of a specific provision under an agreement, the liability to pay stamp duty in case of sale of securities through stock exchanges will be of the buyer, while in other cases of transfer for consideration through a depository, the onus will be on the transferor. The stamp duty on transfer of securities other than debentures on a delivery basis is specified at 0.015% and on a non-delivery basis is specified at 0.003% of the consideration amount. As such, the impact that the Finance Act, 2019 may have on our business and operations is uncertain.

The GoI has announced the union budget for Fiscal 2022 and the Finance Act, 2021 has received the President's assent on March 28, 2021. There is no certainty on the impact that the Finance Act, 2021 may have on our business and operations or on the industry in which we operate. We cannot predict whether any amendments made pursuant to the Finance Act, 2021 would have an adverse effect on our business, financial condition and results of operations.

63. Any future issuance of Equity Shares may dilute your shareholding, and significant sales of Equity Shares by our promoters, may adversely affect the trading price of the Equity Shares.

Any future issuance of the Equity Shares or securities linked to the Equity Shares by our Company, including issuance of Equity Shares to employees or former employees upon exercise of vested options held by them under ESOP 2021, may dilute your shareholding. Any such future issuance of the Equity Shares or future sales of the Equity Shares by any of our significant shareholders may also adversely affect the trading price of the Equity Shares and impact our ability to raise funds through an offering of our securities. Any perception by investors that such issuances or sales might occur could also affect the trading price of the Equity Shares. Additionally, the disposal, pledge or encumbrance of the Equity Shares by any of our significant shareholders, or the perception that such transactions may occur, may affect the trading price of the Equity Shares.

There can be no assurance that we will not issue further Equity Shares or that our existing Shareholders including our Promoters will not dispose of further Equity Shares after the completion of the Offer (subject to compliance with the lock-in provisions under the SEBI ICDR Regulations) or pledge or encumber their Equity Shares. Any future issuances could also dilute the value of shareholder's investment in the Equity Shares and adversely affect the trading price of our Equity Shares. Such securities may also be issued at prices below the Offer Price. We may also issue convertible debt securities to finance our future growth or fund our business activities. In addition, any perception by investors that such issuances or sales might occur may also affect the market price of our Equity Shares.

64. Holders of Equity Shares may be restricted in their ability to exercise pre-emptive rights under Indian law and thereby may suffer future dilution of their ownership position.

Under the Companies Act, a public company having share capital and incorporated in India must offer its holders of equity shares pre-emptive rights to subscribe and pay for a proportionate number of equity shares to maintain their existing ownership percentages before the issuance of any new equity shares, unless the pre-emptive rights have been waived by adoption of a special resolution. However, if the laws of the jurisdiction the investors are located in do not permit them to exercise their pre-emptive rights without our filing an offering document or registration statement with the applicable authority in such jurisdiction, the investors will be unable to exercise their pre-emptive rights unless we make such a filing. If we elect not to file a registration statement, the new securities may be issued to a custodian, who may sell the securities for the investor's benefit. The value the custodian receives on the sale of such securities and the related transaction costs cannot be predicted. In addition, to the extent that the investors are unable to exercise pre-emption rights granted in respect of the Equity Shares held by them, their proportional interest in our Company would be reduced.

65. Rights of shareholders of companies under Indian law may be different from laws of other jurisdictions.

Our Articles of Association, composition of our Board, Indian laws governing our corporate affairs, the validity of corporate procedures, directors' fiduciary duties, responsibilities and liabilities, and shareholders' rights may differ from those that would apply to a company in another jurisdiction. Shareholders' rights under Indian law may be different from shareholders' rights under the laws of other countries or jurisdictions. Investors may face challenges in asserting their rights as shareholder in an Indian company than as a shareholder of an entity in another jurisdiction.

66. QIBs and Non-Institutional Investors are not permitted to withdraw or lower their Bids (in terms of quantity of Equity Shares or the Bid Amount) at any stage after submitting a Bid, and Retail Individual Investors are not permitted to withdraw their Bids after Bid/Offer Closing Date.

Pursuant to the SEBI ICDR Regulations, QIBs and Non-Institutional Investors are not permitted to withdraw or lower their Bids (in terms of quantity of Equity Shares or the Bid Amount) at any stage after submitting a Bid. Retail Individual Investors can revise their Bids during the Bid/Offer Period and withdraw their Bids until Bid/Offer Closing Date. While our Company is required to complete Allotment pursuant to the Offer within six Working Days from the Bid/Offer Closing Date, or such other timeline as may be prescribed under applicable law, events affecting the Bidders' decision to invest in the Equity Shares, including material adverse changes in international or national monetary policy, financial, political or economic conditions, our business, results of operation or financial condition may arise between the date of submission of the Bid and Allotment. Our Company may complete the Allotment of the Equity Shares even if such events occur, and such events limit the Bidders' ability to sell the Equity Shares Allotted pursuant to the Offer or cause the trading price of the Equity Shares to decline on listing.

SECTION III: INTRODUCTION

THE OFFER

The following table summarizes the Offer details:

The Offer consists of	
The Offer consists of	70.000 191
Offer of Equity Shares by way of Offer for Sale by the Selling	Up to [●] Equity Shares aggregating up to ₹8,000 million
Shareholders (1)(2)	
Of which	
A) QIB Portion ⁽³⁾	Not more than [●] Equity Shares
of which	
Anchor Investor Portion(4)	Up to [●] Equity Shares
Net QIB Portion (assuming Anchor Investor Portion is	[•] Equity Shares
fully subscribed)	
of which:	
Mutual Fund Portion	[•] Equity Shares
Balance for all QIBs including Mutual Funds	[•] Equity Shares
B) Non-Institutional Portion	Not less than [●] Equity Shares
C) Retail Portion	Not less than [●] Equity Shares
Pre-Offer and post-Offer Equity Shares	
Equity Shares outstanding prior to the Offer	30,437,904 Equity Shares
Equity Shares outstanding after the Offer	30,437,904 Equity Shares
Utilisation of Net Proceeds	Our Company will not receive any proceeds from the Offer for Sale.
	For further details, please see "Objects of the Offer" on page 82.

⁽¹⁾ The Offer has been authorized by a resolution of our Board of Directors at their meeting held on June 30, 2021. Further, our Board has taken on record the approval for the Offer for Sale by the Selling Shareholders pursuant to its resolution dated July 12, 2021.

(2) Each of the Selling Shareholders, severally and not jointly, confirm that the Equity Shares being offered by such Selling Shareholder have been held for a period of at least one year immediately preceding the date of filing this Draft Red Herring Prospectus with the SEBI, and are otherwise eligible for being offered for sale pursuant to the Offer in terms of the SEBI ICDR Regulations. Each Selling Shareholder, severally and not jointly, confirm that they have authorised and consented to participate in the Offer for Sale, in the following manner:

Sr.	Name of the Selling	Number of Offered Shares	Aggregate proceeds from	Date of consent	Date of resolution of
No	Shareholder		the sale of Offered Shares	letter	board of directors
1.	Evergraph	Up to [●] Equity Shares	Up to ₹6,880.00 million	July 5, 2021*	July 2, 2021
2.	K.A. Joseph	Up to [●] Equity Shares	Up to ₹1,120.00 million	July 5, 2021	-
Tota	1	Up to [●] Equity Shares	Up to ₹8,000.00 million	-	

^{*} Pursuant to the board resolution dated July 2, 2021.

- (3) Subject to valid bids being received at or above the Offer Price, undersubscription, if any, in any category, except in the QIB Portion, would be allowed to be met with spill-over from any other category or combination of categories of Bidders at the discretion of our Company and the Selling Shareholders in consultation with the Book Running Lead Managers, and the Designated Stock Exchange, subject to applicable laws. For further details, see "Offer Procedure" on page 304.
- (4) Our Company and the Selling Shareholders may, in consultation with the Book Running Lead Managers, allocate up to 60% of the QIB Portion to Anchor Investors on a discretionary basis in accordance with the SEBI ICDR Regulations. One-third of the Anchor Investor Portion shall be reserved for domestic Mutual Funds only, subject to valid Bids being received from domestic Mutual Funds at or above the Anchor Investor Allocation Price. In the event of under-subscription in the Anchor Investor Portion, the remaining Equity Shares shall be added to the Net QIB Portion. Further, 5% of the Net QIB Portion shall be available for allocation on a proportionate basis to Mutual Funds only, and the remainder of the QIB Portion shall be available for allocation on a proportionate basis to all QIB Bidders (other than Anchor Investors), including Mutual Funds, subject to valid Bids being received at or above the Offer Price. However, if the aggregate demand from Mutual Funds is less than 5% of the Net QIB Portion, the balance Equity Shares available for allotment in the Mutual Fund Portion will be added to the Net QIB Portion and allocated proportionately to the QIB Bidders (other than Anchor Investors) in proportion to their Bids. For further details, see "Offer Procedure" on page 304.

Allocation to Bidders in all categories except the Anchor Investor Portion and the Retail Portion, shall be made on a proportionate basis subject to valid Bids received at or above the Offer Price. The allocation to each RIB shall not be less than the minimum Bid Lot, subject to availability of Equity Shares in the Retail Portion, and the remaining available Equity Shares, if any, shall be allocated on a proportional basis. For further details, see "Offer Procedure" on page 304.

For details of the terms of the Offer, see "Terms of the Offer" on page 297.

SUMMARY OF THE RESTATED FINANCIAL INFORMATION

The summary financial information (excluding the notes) presented below has been derived from the Restated Financial Information and should be read in conjunction with information in "Financial Information" and "Management's Discussion and Analysis of Financial Condition and Results of Operations" on pages 174 and 236, respectively.

(The remainder of this page is intentionally left blank)

RESTATED SUMMARY STATEMENT OF ASSETS AND LIABILITIES

(₹ in million)

Particulars	As at March 31, 2021	As at March 31 2020	(₹ in million) As at March 31, 2019
	1/141011 01, 2021	March 21 2020	(proforma)
ASSETS			
Non-current assets			
Property, plant and equipment	1,409.02	1,487.83	1,451.82
Capital work-in-progress	42.52	2.46	1.82
Right-of-use assets	77.40	35.72	36.08
Goodwill	39.51	39.51	39.51
Other intangible assets	25.98	38.71	50.46
Financial assets			
i. Loans	7.87	9.78	8.05
ii. Other non-current financial assets	0.10	0.10	
Income tax assets (net)	16.36	54.83	54.48
Other non-current assets	31.14	79.72	89.33
Total non-current assets	1,649.90	1,748.66	1,731.65
Current assets			
Inventories	332.35	277.63	247.14
Financial assets			
i. Investments	814.66	695.55	550.39
ii. Trade receivables	597.30	448.26	457.66
iii. Cash and cash equivalents	216.12	107.61	29.01
iv. Bank balance other than cash and cash equivalents	159.94	-	-
v. Loans	1.68	1.60	1.62
vi. Other current financial assets	3.63	2.08	0.08
Other current assets	59.86	41.16	22.94
Total current assets	2,185.54	1,573.89	1,308.84
Total assets	3,835.44	3,322.55	3,040.49
EQUITY AND LIABILITIES			
Equity			
Equity share capital	304.38	304.38	304.38
Other equity	2,847.78	2,492.12	2,081.19
Total Equity	3,152.16	2,796.50	2,385.57
Liabilities			
Non-current liabilities			
Financial liabilities			
i. Lease liabilities	0.08	0.05	0.05
ii. Other financial liabilities	-		24.57
Deferred tax liabilities (net)	91.92	118.87	100.68
Total non-current liabilities	92.00	118.92	125.30
Current liabilities			
Financial liabilities			
i. Current borrowings	92.07	61.70	232.89
ii. Lease liabilities	0.04	0.02	0.02
iii. Trade payables			
a) total outstanding dues to micro enterprises and small enterprises	100.79	76.78	22.01
b) total outstanding dues to creditors other than micro enterprises and small enterprises	152.07	135.63	84.54
iv. Other current financial liabilities	169.81	83.91	149.05
Income tax liability (net)	37.21	29.83	16.47
Other current liabilities	26.67	9.98	14.13
Current provisions	12.62	9.28	
Total current liabilities	591.28	407.13	
Total liabilities	683.28	526.05	
Total equity and liabilities	3,835.44	3,322.55	

RESTATED SUMMARY STATEMENT OF PROFIT AND LOSS

(₹ in million)

Particulars	For the year ended March 31, 2021	For the year ended March 31, 2020	For the year ended March 31, 2019
Income			(proforma)
Revenue from operations	2,516.16	2,161.73	2,372.52
Other income	35.38	51.00	35.11
Total income	2,551.54	2,212.73	2,407.63
Expenses		_,	
Cost of raw materials consumed	990.29	844.69	948.12
Changes in inventories of finished goods and work-in-progress	(18.49)	(21.07)	3.09
Employee benefits expense	360.68	329.05	316.64
Finance costs	7.77	14.90	16.63
Depreciation and amortization expense	147.49	127.69	96.96
Other expenses	422.02	373.97	423.37
Total expenses	1,909.76	1,669.23	1,804.81
Profit before exceptional items and tax	641.78	543.50	602.82
Exceptional items	-	-	73.22
Profit before tax	641.78	543.50	529.60
Tax expenses			
Current tax	191.01	111.81	119.35
Deferred tax (credit)/ charge	(26.88)	18.84	34.24
Total tax expense	164.13	130.65	153.59
Profit for the year	477.65	412.85	376.01
Other comprehensive (expense)/income			
Items that will not be reclassified subsequently to profit or loss			
Re-measurements of defined benefit plans	(0.30)	(2.57)	(4.73)
Income tax effect	0.07	0.65	1.38
Other comprehensive expense for the year, net of tax	(0.23)	(1.92)	(3.35)
Total comprehensive income for the year	477.42	410.93	372.66
Earnings per equity share (face value of ₹10 each)			
Basic and diluted (in ₹)	15.69	13.56	12.35

RESTATED SUMMARY STATEMENT OF CASH FLOWS

(₹ in million, unless stated otherwise)

	_		nless stated otherwise	
Particulars	For the year ended March 31, 2021	For the year ended March 31, 2020	For the year ended March 31, 2019 (proforma)	
Cash flow from operating activities			<u> </u>	
Profit before tax	641.78	543.50	529.60	
Adjustments:				
Depreciation and amortization expense	147.49	127.69	96.96	
Loss on sale and write off of property, plant and equipment	10.30	1.32	2.83	
Dividend income	-	(30.05)	(24.42)	
Interest income	(7.05)	(0.64)	(0.20)	
Interest expense	7.77	14.90	16.63	
Unrealised foreign exchange gain, net	(0.49)	(8.16)	1.10	
Changes in fair value of financials assets	(9.43)	(0.75)	(0.08)	
(Gain)/loss on sale of investments measured at FVTPL	(18.08)	(0.79)	0.70	
Loss allowances on financial assets, net	(3.95)	4.13	0.42	
Provision for doubtful receivables	7.84	-	-	
Bad debt written off	1.58	1.49	2.49	
Liabilities no longer required, written back	(0.28)	(3.27)	(2.09)	
Operating cash flow before working capital changes	777.48	649.37	623.94	
Changes in operating assets and liabilities				
Changes in trade receivables	(144.77)	8.47	22.99	
Changes in Inventories	(54.72)	(30.49)	(1.98)	
Changes in loans	1.83	(1.71)	1.21	
Changes in non-financial assets	(16.89)	(23.93)	0.08	
Changes in financial assets	1.41	(1.99)	-	
Changes in trade payables	39.77	111.11	(104.02)	
Changes in financial liabilities	101.22	(23.09)	(0.56)	
Changes in provisions	3.34	(1.23)	(2.22)	
Changes in other non-financial liabilities	16.69	(4.15)	4.82	
Cash generated from operations	725.36	682.36	544.26	
Income tax paid, net of refund	(145.98)	(99.69)	(185.99)	
Net cash flows from operating activities (A)	579.38	582.67	358.27	
Investing activities				
Purchase of property, plant and equipment and intangible	(99.65)	(166.90)	(441.39)	
assets (capital work-in-process and capital advances)		, ,	,	
Proceeds from sale of property, plant and equipment	2.01	0.04	1.92	
Purchase of right to use asset	(2.39)	5.70	(13.23)	
Payment for acquisition of business	(25.00)	(50.00)	(25.00)	
Investment in mutual funds	(1,735.53)	(692.79)	(377.37)	
Proceeds from sale of mutual funds	1,643.91	579.22	410.59	
Investment in term deposits	(224.56)	-	_	
Maturity of term deposits	64.62	-	0.43	
Interest received on deposits	2.10	0.63	0.18	
Net cash flows used in investing activities (B)	(374.49)	(324.10)	(443.87)	
Financing activities		`		
Issue of equity shares	-	-	21.90	
Proceeds/(repayment) of short-term borrowings, net	30.37	(171.19)	77.19	
Dividend paid	(121.76)	-		
Interest paid	(4.54)	(10.27)	(10.05)	
Net cash flows used in financing activities (C)	(95.93)	(181.46)	89.04	
Net increase in cash and cash equivalents (A+ B+ C)	108.96	77.11	3.44	
Effects of exchange gain on cash and cash equivalents	(0.45)	1.49	-	
Cash and cash equivalents at the beginning of the year	107.61	29.01	25.57	
Cash and cash equivalents at the end of the year	216.12	107.61	29.01	
Components of cash and cash equivalents	210.12	10,101	27.01	
Cash on hand	0.22	0.26	0.19	
Balance with banks	0.22	0.20	0.17	
- on current account	196.13	72.09	19.35	
- in Exchange earner's foreign currency accounts	16.37	31.86	6.07	
- Deposits with original maturity of less than 3 months	3.40	3.40	3.40	
Cash and cash equivalents at the end of the year	216.12	107.61	29.01	

Reconciliation between opening and closing balance sheet for liabilities arising from financing activities:

(₹ in million)

Particulars	Opening balance April 1, 2020	Cash flows	Non-cash movement	Closing balance March 31, 2021
Short-term borrowings	61.70	30.37	-	92.07
Interest accrued but not due	0.01	(4.54)	4.53	-
Total liabilities from financing activities	61.71	25.83	4.53	92.07

Reconciliation between opening and closing balance sheet for liabilities arising from financing activities:

(₹ in million)

Particulars	Opening balance April 1, 2019 (Proforma)	Cash flows	Non-cash movement	Closing balance March 31, 2020
Short-term borrowings	232.89	(171.19)	-	61.70
Interest accrued but not due	0.10	(10.27)	10.18	0.01
Total liabilities from financing activities	232.99	(181.46)	10.18	61.71

Reconciliation between opening and closing balance sheet for liabilities arising from financing activities:

(₹ in million)

Particulars	Opening balance April 1, 2018 (Proforma)	Cash flows	Non-cash movement	Closing balance March 31, 2019 (Proforma)
Short-term borrowings	155.70	77.19	-	232.89
Interest accrued but not due	-	(10.05)	10.15	0.10
Total liabilities from financing activities	155.70	67.14	10.15	232.99

SUMMARY OF PROFORMA CONDENSED CONSOLIDATED FINANCIAL INFORMATION

The following tables provide the summary of the Proforma Condensed Consolidated Financial Information (excluding the notes) (to be read in conjunction with the "Management's Discussion and Analysis of Financial Conditional and Results of Operations – Exotech Acquisition and Basis of Preparation of the Proforma Condensed Consolidated Financial Information" on page 240) as at and for the year ended March 31, 2021, to illustrate the impact of the acquisition of Exotech as a subsidiary of our Company as if the acquisition had taken place at an earlier date selected in accordance with the SEBI ICDR Regulations. For further details, see "Proforma Financial Information" on page 270; "History and Certain Corporate Matters – Material acquisitions or divestments of business or undertakings, mergers, amalgamations or revaluation of assets in the last 10 years" on page 149; and "Risk Factors — 35. The Proforma Condensed Consolidated Financial Information included in this DRHP to reflect the impact of the Exotech Acquisition is not indicative of our future financial condition or financial performance" on page 43.

(The remainder of this page is intentionally left blank)

PROFORMA CONDENSED CONSOLIDATED BALANCE SHEET

(₹ in million)

				(₹ in million)
Particulars	Company (A)	Subsidiary (B)	Proforma adjustments (C)	Proforma consolidated as at March 31, 2021
AGGERTAG				$(\mathbf{D} = \mathbf{A} + \mathbf{B} + \mathbf{C})$
ASSETS Non-assertation				
Non-current assets	1 400 02	161.01		1 570 92
Property, plant and equipment Capital work-in-progress	1,409.02 42.52	161.81	-	1,570.83 42.52
Right-of-use assets	77.40	127.06	-	204.46
Goodwill	39.51	127.00	235.33	274.84
Other intangible assets	25.98	0.02	52.00	78.00
Financial assets	23.96	0.02	32.00	78.00
i. Loans	7.87	9.89	_	17.76
ii. Other non-current financial assets	0.10	7.67	_	0.10
Deferred tax assets (net)	0.10	6.54	_	6.54
Income tax assets (net)	16.36	0.42	_	16.78
Other non-current assets	31.14	1.26	_	32.40
Total non-current assets	1,649.90	307.00	287.33	2,244.23
Current assets	1,017.70	307.00	201.33	2,277.23
Inventories	332.35	112.50	_	444.85
Financial assets	332.33	112.30		444.03
i. Investments	814.66	_	(503.79)	310.87
ii. Trade receivables	597.30	215.23	(303.17)	812.53
iii. Cash and cash equivalents	216.12	111.23	(136.21)	191.14
iv. Bank balance other than cash and cash equivalents	159.94	13.60	(180.21)	173.54
v. Loans	1.68	0.55	_	2.23
vi. Other current financial assets	3.63	10.29	_	13.92
Other current assets	59.86	30.53	_	90.39
Total current assets	2,185.54	493.93	(640.00)	2,039.47
Total assets	3,835.44	800.93	(352.67)	4,283.70
EQUITY AND LIABILITIES Equity				
Equity share capital	304.38	28.00	(28.00)	304.38
Other equity	2,847.78	324.67	(324.67)	2,847.78
Total Equity	3,152.16	352.67	(352.67)	3,152.16
Total Equity	3,132.10	332.07	(332.07)	3,132.10
Liabilities				
Non-current liabilities				
Financial liabilities				
i. Non-current borrowings		3.16	-	3.16
ii. Lease liabilities	0.08	151.32	-	151.40
Deferred tax liabilities (net)	91.92	-	-	91.92
Total non-current liabilities	92.00	154.48	-	246.48
Current liabilities				
Financial liabilities				
i. Current borrowings	92.07	35.77	-	127.84
ii. Lease liabilities	0.04	27.76	-	27.80
iii. Trade payables	100 ==	2.5.		
a) total outstanding dues to micro enterprises and small enterprises	100.79	3.34	-	104.13
b) total outstanding dues to creditors other than micro enterprises and small enterprises	152.07	145.27	-	297.34
iv. Other current financial liabilities	169.81	21.64	_	191.45
Income tax liability (net)	37.21	8.11	_	45.32
Other current liabilities	26.67	46.01	-	72.68
Current provisions	12.62	5.88	-	18.50
Total current liabilities	591.28	293.78	-	885.06
Total liabilities	683.28	448.26	-	1,131.54
Total equity and liabilities	3,835.44	800.93	(352.67)	4,283.70

PROFORMA CONDENSED CONSOLIDATED STATEMENT OF PROFIT AND LOSS

(₹ in million)

(₹ in				
Particulars	Company	Subsidiary	Proforma	Proforma
	(A)	(B)	adjustments	consolidated
			(C)	for the year
				ended March 21
				March 31, 2021
				(D=A+B+C)
Income				(D-MTDTC)
Revenue from operations	2,516.16	685.26	-	3,201.42
Other income	35.38	64.15	-	99.53
Total income	2,551.54	749.41	-	3,300.95
Expenses				
Cost of raw materials consumed	990.29	383.26	-	1,373.55
Changes in inventories of finished goods and work-in-	(18.49)	(9.35)	-	(27.84)
progress				
Employee benefits expense	360.68	82.21	-	442.89
Finance costs	7.77	23.94	-	31.71
Depreciation and amortization expense	147.49	48.33	9.90	205.72
Other expenses Total expenses	422.02 1,909.76	154.94 683.33	9.90	576.96 2 602.00
Total expenses	1,909.76	083,33	9.90	2,602.99
Profit before tax	641.78	66.08	(9.90)	697.96
Troff before the	041.70	00.00	(3.50)	027130
Tax expenses				
Current tax	191.01	13.81	-	204.82
Deferred tax (credit)/charge	(26.88)	0.21	-	(26.67)
Total tax expense	164.13	14.02	-	178.15
Profit for the year	477.65	52.06	(9.90)	519.81
Other comprehensive (expense)/income				
Items that will not be reclassified subsequently to profit or loss				
Re-measurements of defined benefit plans	(0.30)	(0.12)	-	(0.42)
Income tax effect	0.07	0.04	-	0.11
Other comprehensive expense for the year, net of tax	(0.23)	(0.08)	-	(0.31)
			(0.00)	
Total comprehensive income for the year	477.42	51.98	(9.90)	519.50
Profit for the year attributable to:	477.65	52.06	(0.00)	710.01
Shareholders of the company	477.65	52.06	(9.90)	519.81
Non-controlling interests	477.65	52.06	(9.90)	519.81
Profit for the year Other comprehensive expense for the year attributable to:	477.05	52.00	(9.90)	519.61
Shareholders of the company	(0.23)	(0.08)		(0.31)
Non-controlling interests	(0.23)	(0.08)	-	(0.31)
Other comprehensive expense for the year, net of tax	(0.23)	(0.08)		(0.31)
Total comprehensive income for the year attributable to:	(0.23)	(0.00)	_	(0.31)
Shareholders of the company	477.42	51.98	(9.90)	519.50
Non-controlling interests		-	(7.50)	
Total comprehensive income for the year	477.42	51.98	(9.90)	519.50
Earnings per equity share (face value of ₹10 each)			(- :- 0)	
Weighted average number of equity shares				30,437,904
Proforma basic and diluted earning per share (EPS) (in ₹)				17.08

GENERAL INFORMATION

Registered and Corporate Office S.J.S. Enterprises Limited

Sy. No. 28/P16 of Agra Village and Sy. No. 85/P6 of B.M. Kaval Village Kengeri Hobli Bangalore 560 082 Karnataka, India

CIN: U51909KA2005PLC036601

Address of the RoC

Our Company is registered with the RoC situated at the following address:

Registrar of Companies, Karnataka at Bangalore

'E' Wing, 2nd Floor, Kendriya Sadana Kormangala, Bangalore 560 034 Karnataka, India

Board of Directors

As on the date of this Draft Red Herring Prospectus, our Board comprises the following:

Name	Designation	DIN	Address	
Ramesh Chandra	Chairman and Independent	00038529	No. 5305, DLF City, DLF Phase - 4, Galleria DLF - IV,	
Jain	Director		Farrukhnagar, Gurgaon 122 009, Haryana, India	
K.A. Joseph	Managing Director	00784084	No. 514, 1st Cross, 12th Main, 4th Block, Koramangala. Bangalore 560 034, Karnataka, India	
Sanjay Thapar	Executive Director and Chief Executive Officer	01029851	A16, Padma Vilas Enclave, 18 Prince of Wales Drive, Wanwadi, Pune 411 040, Maharashtra, India	
Kevin K. Joseph	Executive Director	09206689	No. 514, 1 st Cross, 12 th Main, 4 th Block, Koramangala, Bangalore 560 034, Karnataka, India	
Kazi Arif Uz Zaman	Nominee Director*	00237331	No. 34/4, 1st Main 5 th Cross, Near Kothanur Bus stop, Anjanappa Layout, North Dr. Shivarama Karanth Nagar, Bangalore 560 077, Karnataka, India	
Vishal Sharma	Nominee Director*	01599024	A-148, Ground Floor, M2K Aura, Near Mayfield Gardens, Sector 47, Gurgaon 122 018, Haryana, India	
Veni Thapar	Non-Executive Independent Director	01811724	C-2/37, Safdurjung Development Area, Delhi 110 016, India	
Matthias Frenzel	Non-Executive Independent Director	09168925	Lahalla 630 Kode 44298 Sweden	

^{*} Kazi Arif Uz Zaman and Vishal Sharma are nominee directors appointed on behalf of Evergraph on our Board

For further details of our Directors, see "Our Management" on page 152.

Company Secretary and Compliance Officer

Thabraz Hushain W.

Sy. No. 28/P16 of Agra Village and Sy. No. 85/P6 of B.M. Kaval Village Kengeri Hobli Bangalore 560 082 Karnataka, India Tel: +91 80 6194 0777

E-mail: compliance@sjsindia.com

Book Running Lead Managers

Axis Capital Limited

8th Floor, Axis House C 2 Wadia International Centre P. B. Marg, Worli Mumbai 400 025 Maharashtra, India

Tel: +91 22 4325 2183 E-mail: sjs.ipo@axiscap.in

IIFL Securities Limited

10th Floor, IIFL Centre Kamala City, Senapati Bapat Marg Lower Parel (West) Mumbai 400 013 Maharashtra, India Tel: +91 22 4646 4600

E-mail: sjs.ipo@iiflcap.com

Investor grievance e-mail: complaints@axiscap.in

Website: www.axiscapital.co.in

Contact Person: Pratik Pednekar

SEBI Registration No.: INM000012029

Investor grievance e-mail: ig.ib@iiflcap.com

Website: www.iiflcap.com

Contact Person: Ujjaval Kumar/ Dhruv Bhagwat

SEBI Registration No.: INM000010940

Edelweiss Financial Services Limited

6th Floor, Edelweiss House Off CST Road, Kalina Mumbai 400 098 Maharashtra, India Tel: + 91 22 4009 4400

E-mail: sjs.ipo@edelweissfin.com

Investor grievance e-mail:

customerservice.mb@edelweissfin.com Website: www.edelweissfin.com Contact Person: Malay Shah

SEBI Registration No.: INM0000010650

Legal Counsel to our Company, K.A. Joseph and Evergraph as to Indian Law

Cyril Amarchand Mangaldas

Prestige Falcon Tower 3rd Floor, Brunton Road Craig Park Layout, Victoria Road Bengaluru 560 001 Karnataka, India Tel: +91 80 6792 2000

Legal Counsel to the BRLMs as to Indian Law

S&R Associates

One World Centre, 1403 Tower 2 B 841 Senapati Bapat Marg, Lower Parel Mumbai 400 013 Maharashtra, India

Tel: +91 22 4302 8000

Statutory Auditors to our Company

BSR & Co. LLP, Chartered Accountants

Embassy Golf Links Business Park Pebble Beach, B Block, 3rd Floor Off Intermediate Ring Road Bengaluru 560071 Karnataka, India

Tel: +91 80 4682 3000

Email: ubanka@bsraffiliates.com

Firm registration number: 101248W/W-100022

Peer review number: 011748

There has been no change in our auditors in the last three years immediately preceding the date of this Draft Red Herring Prospectus.

Registrar to the Offer

Link Intime India Private Limited

C 101, 247 Park L.B.S. Marg Vikhroli (West) Mumbai 400 083 Maharashtra, India

Tel: +91 22 49186200

E-mail: sjs.ipo@linkintime.co.in

Investor grievance email: sjs.ipo@linkintime.co.in

Website: www.linkintime.co.in

Contact Person: Shanti Gopalkrishnan SEBI Registration No.: INR000004058

Syndicate Members

[•]

Bankers to the Offer

Escrow Collection Bank(s)

[•]

Refund Bank(s)

[•]

Public Offer Bank(s)

[•]

Sponsor Bank

[•]

Bankers to our Company

Citibank N.A.

No. 5, MG Road Ranga Complex Third Floor Bangalore 560 001 Karnataka, India Tel: +91 96866 60899

E-mail: jagadeesh.hegde@citi.com

Website: www.citi.com

Contact Person: Jagadeesh Hegde

State Bank of India

SME Jayanagar Branch (06959) No. 311 (New) 19, 1st Floor 1st Main Road, 40th Cross Jayanagar 8th Block Bangalore 560 070 Karnataka, India Tel: +91 80 2665 7240/ 80 2665 7242

E-mail: sbi.06959@sbi.co.in Website: www.onlinesbi.com

Contact Person: Sanjai Kumar Srivastava, Chief Manager

Designated Intermediaries

Self-Certified Syndicate Banks

The banks registered with SEBI, which offer the facility of ASBA services, (i) in relation to ASBA, where the Bid Amount will be blocked by authorising an SCSB, a list of which is available on the website of SEBI at https://www.sebi.gov.in/sebiweb/other/OtherAction.do?doRecognisedFpi=yes&intmId=34 and updated from time to time and at such other websites as may be prescribed by SEBI from time to time, (ii) in relation to RIBs using the UPI Mechanism, a list available website of is on the https://sebi.gov.in/sebiweb/other/OtherAction.do?doRecognisedFpi=yes&intmId=40 or such other website as updated from time to time.

Applications through UPI in the Offer can be made only through the SCSBs mobile applications whose name appears on the SEBI website. A list of SCSBs and mobile application, which, are live for applying in public issues using UPI mechanism is provided as Annexure 'A' to the SEBI circular no. SEBI/HO/CFD/DIL2/CIR/P/2019/85 dated July 26, 2019. The list is available on the website of SEBI at https://www.sebi.gov.in/sebiweb/other/OtherAction.do?doRecognisedFpi=yes&intmId=43 and updated from time to time and at such other websites as may be prescribed by SEBI from time to time.

Syndicate SCSB Branches

In relation to Bids (other than Bids by Anchor Investors and RIBs) submitted under the ASBA process to a member of the Syndicate, the list of branches of the SCSBs at the Specified Locations named by the respective SCSBs to receive deposits of Bid cum Application Forms from the members of the Syndicate is available on the website of the SEBI (https://www.sebi.gov.in/sebiweb/other/OtherAction.do?doRecognisedFpi=yes&intmId=35) and updated from time to time. For more information on such branches collecting Bid cum Application Forms from the Syndicate at Specified Locations, see the website of the SEBI http://www.sebi.gov.in/sebiweb/other/OtherAction.do?doRecognised=yes as updated from time to time.

Registered Brokers

The list of the Registered Brokers eligible to accept ASBA forms, including details such as postal address, telephone number and e-mail address, is provided on the websites of the Stock Exchanges at www.bseindia.com/Markets/PublicIssues/brokercentres_new.aspx? and www.nseindia.com/products/content/equities/ipos/ipo mem terminal.htm, respectively, as updated from time to time.

Registrar and Share Transfer Agents

The list of the RTAs eligible to accept ASBA Forms at the Designated RTA Locations, including details such as address, telephone number and e-mail address, is provided on the websites of the Stock Exchanges at www.bseindia.com/Static/Markets/PublicIssues/RtaDp.aspx?

and www.nseindia.com/products/content/equities/ipos/asba_procedures.htm respectively, as updated from time to time.

Collecting Depository Participants

The list of the CDPs eligible to accept ASBA Forms at the Designated CDP Locations, including details such as their name and contact details, is provided on the websites of the Stock Exchanges at www.bseindia.com/Static/Markets/PublicIssues/RtaDp.aspx? and www.nseindia.com/products/content/equities/ipos/asba_procedures.htm, respectively, as updated from time to time.

Experts to the Offer

Except as stated below, our Company has not obtained any expert opinions:

Our Company has received written consent dated July 27, 2021 from our Statutory Auditors namely, BSR & Co. LLP, to include their name as an "expert" as defined under Section 2(38) of the Companies Act, read with Section 26(5) of the Companies Act, in relation to the Restated Financial Information, the examination report dated July 19, 2021 on the Restated Financial Information, Proforma Condensed Consolidated Financial Information dated July 19, 2021 and the statement of possible special tax benefits dated July 27, 2021 included in this Draft Red Herring Prospectus, and such consent has not been withdrawn as on the date of this Draft Red Herring Prospectus. However, the term "expert" shall not be construed to mean an "expert" as defined under the U.S. Securities Act.

In addition, (i) our Company has received written consent dated July 20, 2021 from G. Shankar Rao, as the chartered engineer to include his name as an "expert" under Section 2(38) of the Companies Act, 2013, and other applicable provisions of the Companies Act, 2013 in his capacity as a 'chartered engineer', in respect of the certificate dated July 20, 2021, and such consent has not been withdrawn as on the date of this Draft Red Herring Prospectus, and (ii) our Company has received written consent dated July 27, 2021 from Ramanand & Associates, Chartered Accountants, as the independent chartered accountants to include its name as an "expert" under Section 2(38) of the Companies Act, 2013, and other applicable provisions of the Companies Act, 2013 in his capacity as an independent chartered accountant, in respect of the certificates dated July 27, 2021, and such consent has not been withdrawn as on the date of this Draft Red Herring Prospectus.

Monitoring Agency

As the Offer is an offer for sale of Equity Shares by the Selling Shareholders, our Company is not required to appoint a monitoring agency for this Offer.

Appraising Entity

As the Offer is an offer for sale of Equity Shares by the Selling Shareholders, our Company will not receive any proceeds from the Offer. Accordingly, no appraising entity has been appointed for the Offer.

Credit Rating

As the Offer is an offer for sale of Equity Shares by the Selling Shareholders, there is no credit rating required.

IPO Grading

No credit agency registered with SEBI has been appointed in respect of obtaining grading for the Offer.

Trustees

As the Offer is an offer for sale of Equity Shares by the Selling Shareholders, the appointment of trustees is not required.

Green Shoe Option

No green shoe option is contemplated under the Offer.

Inter-se allocation of responsibilities

The following table sets forth the inter-se allocation of responsibilities for various activities among the Book Running Lead Managers:

Sr. No.	Activity	Responsibility	Co- ordination
1.	Capital structuring with the relative components and formalities such as composition of debt and equity, type of instruments, and positioning strategy		Axis
2.	Due diligence of Company including its operations / management / business plans / legal etc., Drafting and design of Draft Red Herring Prospectus, Red Herring Prospectus and Prospectus. Ensure compliance and completion of prescribed formalities with the Stock Exchanges, SEBI and RoC including finalisation of RHP, Prospectus, Offer Agreement, Syndicate and Underwriting Agreements and RoC filing	BRLMs	Axis
3.	Drafting and approval of all statutory advertisements		Axis
4.	Drafting and approval of all publicity material other than statutory advertisements as mentioned in point 3 above, including corporate advertising and brochures, etc. and filing of media compliance report	BRLMs	Edelweiss
5.	Appointment of intermediaries - s - Registrar to the Offer, Advertising Agency, Printers, Sponsor Bank, Banker(s) to the Offer, and any other intermediaries (including coordination of all agreements)	BRLMs	IIFL
6.	Preparation of road show presentation for the road show team		IIFL
7	Preparation of FAQs for the road show team		Edelweiss
8.	International institutional marketing of the Offer, which will cover, inter alia:	BRLMs	IIFL
	Institutional marketing strategy		
	Finalising the list and division of international investors for one-to-one meetings		
	Finalising international road show and investor meeting schedules		
9.	Domestic institutional marketing of the Offer, which will cover, inter alia:	BRLMs	Axis
	Finalising the list and division of domestic investors for one-to-one meetings		
	Finalising domestic road show and investor meeting schedules		
10.	Retail marketing and Non-institutional marketing strategy for the Offer, which will cover, interalia:	BRLMs	Edelweiss
	Finalising media, marketing, public relations strategy and publicity budget		
	Finalising collection centres		
	Finalising centres for holding conferences for brokers etc.		
	Follow-up on distribution of publicity and Offer material including form, RHP/Prospectus and deciding on the quantum of the Offer material		

Sr. No.	Activity	Responsibility	Co- ordination
11.	Coordination with Stock Exchanges for book building software, bidding terminals and mock trading, Deposit of 1% security deposit with the designated stock exchange managing Anchor book related activities, including anchor CAN and intimation of anchor allocation	BRLMs	Edelweiss
12.	Managing the book and finalization of pricing in consultation with Company and Selling Shareholders	BRLMs	Axis
13.	Post-Offer activities – management of escrow accounts, finalisation of the basis of allotment based on technical rejections, post Offer stationery, essential follow-up steps including follow-up with Sponsor Bank, bankers to the Offer and Self Certified Syndicate Banks and coordination with various agencies connected with the post-offer activity, listing of instruments, demat credit and refunds/ unblocking of application monies, announcement of allocation and dispatch of refunds to Bidders, etc., underwriting arrangements, as applicable payment of the applicable STT on behalf of Selling Shareholders, coordination for investor complaints related to the Offer, submission of final post issue report and coordination with SEBI and Stock Exchanges for refund of 1% security deposit.		IIFL

Filing

A copy of this Draft Red Herring Prospectus will be filed electronically on the platform provided by SEBI and at cfddil@sebi.gov.in, in accordance with the instructions issued by the SEBI on March 27, 2020, in relation to "Easing of Operational Procedure – Division of Issues and Listing – CFD" and will also be filed with the Securities and Exchange Board of India at:

Securities and Exchange Board of India

Corporation Finance Department Division of Issues and Listing SEBI Bhavan, Plot No. C4 A, 'G' Block Bandra Kurla Complex Bandra (E), Mumbai Maharashtra – 400 051, India

A copy of the Red Herring Prospectus, along with the material contracts and documents required to be filed under Section 32 of the Companies Act will be filed with the RoC and a copy of the Prospectus will be filed under Section 26 of the Companies Act with the RoC at its office. For details of the address, see "General Information – Address of the RoC" on page 65.

Book Building Process

Book Building Process, in the context of the Offer, refers to the process of collection of Bids from investors on the basis of the Red Herring Prospectus, the Bid cum Application Forms and the Revision Forms within the Price Band. The Price Band and minimum Bid Lot size will be decided by our Company and Selling Shareholders in consultation with the BRLMs and advertised in [•] editions of [•], an English national daily newspaper and [•] editions of [•], a Hindi national daily newspaper and regional editions of [•], a Kannada daily newspaper (Kannada being the regional language of Karnataka, where our Registered and Corporate Office is located), each with wide circulation, at least two Working Days prior to the Bid/ Offer Opening Date and shall be made available to the Stock Exchanges for the purpose of uploading on their respective websites. The Offer Price shall be determined by our Company and the Selling Shareholders in consultation with the BRLMs after the Bid/ Offer Closing Date.

All Bidders, except Anchor Investors, are mandatorily required to use the ASBA process for participating in the Offer by providing details of their respective ASBA Account in which the corresponding Bid Amount will be blocked by SCSBs. In addition to this, the RIBs may participate through the ASBA process by either (a) providing the details of their respective ASBA Account in which the corresponding Bid Amount will be blocked by the SCSBs; or (b) through the UPI Mechanism. Anchor Investors are not permitted to participate in the Offer through the ASBA process.

In accordance with the SEBI ICDR Regulations, QIBs and Non-Institutional Bidders are not allowed to withdraw or lower the size of their Bids (in terms of the quantity of the Equity Shares or the Bid Amount) at any stage. Retail Individual Bidders Bidding can revise their Bids during the Bid/ Offer Period and withdraw their Bids on or before the Bid/ Offer Closing Date. Further, Anchor Investors cannot withdraw their Bids after the Anchor Investor Bid/ Offer Period. Allocation to the QIBs (other than Anchor Investors) and Non-Institutional Buyers will be on a proportionate basis while allocation to the Anchor Investors will be on a discretionary basis.

Each Bidder by submitting a Bid in the Offer, will be deemed to have acknowledged the above restrictions and the terms of the Offer.

Our Company will comply with the SEBI ICDR Regulations and any other directions issued by SEBI in relation to this Offer. In this regard, our Company along with the Selling Shareholders has appointed the BRLMs to manage this Offer and procure Bids for this Offer.

The Book Building Process is in accordance with guidelines, rules and regulations prescribed by SEBI and are subject to change from time to time. Bidders are advised to make their own judgement about an investment through this process prior to submitting a Bid.

For further details on the method and procedure for Bidding, see "Offer Structure" and "Offer Procedure" on pages 302 and 304, respectively.

Bidders should note that the Offer is also subject to obtaining (i) final listing and trading approvals of the Stock Exchanges, which our Company shall apply for after Allotment; and (ii) final approval of the RoC after the Prospectus is filed with the RoC.

Illustration of Book Building and Price Discovery Process

For an illustration of the Book Building Process and the price discovery process, see "Offer Procedure" on page 304.

Underwriting Agreement

After the determination of the Offer Price and allocation of Equity Shares, but prior to the filing of the Prospectus with the RoC, our Company and the Selling Shareholders intend to enter into an Underwriting Agreement with the Underwriter(s) for the Equity Shares proposed to be issued and offered in the Offer. The extent of underwriting obligations and the Bids to be underwritten by each BRLMs shall be as per the Underwriting Agreement. The Underwriting Agreement is dated [•]. Pursuant to the terms of the Underwriting Agreement, the obligations of each of the Underwriter(s) will be several and will be subject to certain conditions specified therein.

The Underwriter(s) have indicated their intention to underwrite the following number of Equity Shares pursuant to the Underwriting Agreement:

(This portion has been intentionally left blank and will be filled in before filing of the Prospectus with the RoC)

Name, Address, Telephone Number and	Indicative Number of Equity Shares to be	Amount Underwritten
Email Address of the Underwriters	Underwritten	(in ₹ million)
[•]	[•]	[•]

The abovementioned underwriting commitments are indicative and will be finalised after pricing of the Offer, the Basis of Allotment and actual allocation in accordance with provisions of the SEBI ICDR Regulations.

In the opinion of our Board (based on representations made to our Company by the Underwriter(s)), the resources of the abovementioned Underwriter(s) are sufficient to enable them to discharge their respective underwriting obligations in full. The abovementioned Underwriters are registered with the SEBI under Section 12(1) of the SEBI Act or registered as brokers with the Stock Exchanges. Our Board/ IPO Committee, at its meeting held on $[\bullet]$, has accepted and entered into the Underwriting Agreement mentioned above on behalf of our Company.

Allocation among the Underwriter(s) may not necessarily be in proportion to their underwriting commitment set forth in the table above.

Notwithstanding the above table, the Underwriter(s) shall be severally responsible for ensuring payment with respect to the Equity Shares allocated to investors respectively procured by them in accordance with the Underwriting Agreement. In the event of any default in payment, the respective Underwriter, in addition to other obligations defined in the Underwriting Agreement, will also be required to procure subscribers for or subscribe to the Equity Shares to the extent of the defaulted amount in accordance with the Underwriting Agreement. The Underwriting Agreement has not been executed as on the date of this Draft Red Herring Prospectus and will be executed after determination of the Offer Price and allocation of Equity Shares, but prior to the filing of the Prospectus with the RoC.

CAPITAL STRUCTURE

The share capital of our Company, as on the date of this Draft Red Herring Prospectus, is set forth below:

(In ₹, except share data)

Sr. No.	Particulars	Aggregate value at face value (₹)	Aggregate value at Offer Price*
A.	AUTHORIZED SHARE CAPITAL ⁽¹⁾		
	35,000,000 Equity Shares	350,000,000.00	[•]
В.	ISSUED, SUBSCRIBED AND PAID-UP SHARE CAPITAL BEFORE AND AFTER THE OFFER		
	30,437,904 Equity Shares	304,379,040.00	[•]
C.	PRESENT OFFER		
	Offer for Sale of up to $[\bullet]$ Equity Shares by the Selling Shareholders aggregating up to $\{8,000 \text{ million}^{(2)(3)}\}$	[•]	[•]
D.	SECURITIES PREMIUM ACCOUNT		
	Before and after the Offer		39,411,360.00

^{*} To be included upon finalisation of Offer Price

Notes to the Capital Structure

1. Share Capital History of our Company

(a) Equity Share capital

The history of the Equity Share capital of our Company is set forth in the table below:

Date of allotment and when made fully paid up	Number of Equity Shares allotted	Face value per Equity Share (₹)	Offer Price per Equity Share (₹)	Nature of consideration	Nature of allotment	Cumulative number of Equity Shares	Cumulative paid- up Equity Share capital (₹)
June 21, 2005	100,000	10	10	Cash	Initial subscription to MoA ⁽¹⁾	100,000	1,000,000
September 26, 2005	2,900,000	10	10	Cash	Rights issue ⁽²⁾	3,000,000	30,000,000
March 6, 2017	27,000,000	10	NA	NA	Bonus issue of nine Equity Shares as bonus share for every one existing Equity Share ⁽³⁾	30,000,000	300,000,000
December 5, 2017	437,904	10	100	Cash	Private placement ⁽⁴⁾	30,437,904	301,094,760
January 11, 2019	allotted to K. up on January	A. Joseph o	n Decembe	CPL and 91,960 er 5, 2017 were n	nade fully paid	30,437,904	304,379,040

^{(1) 25,340} Equity Shares were allotted to Sumathi Sivakumar, 25,330 Equity Shares each were allotted to V. Srinivasan and K.A. Joseph, 8,000 Equity Shares each were allotted to V. Sharada Srinivasan and Daisy Joseph, 6,000 Equity Shares were allotted to S. Sivakumar and 2,000 Equity Shares were allotted to S. Vishnu Sivakumar

⁽¹⁾ For details in relation to the changes in the authorised share capital of our Company, see "History and Certain Corporate Matters – Amendments to the MoA" on page 146.

⁽²⁾ The Offer has been authorised by our Board of Directors pursuant to the resolution passed at its meetings dated June 30, 2021, and this DRHP has been approved by our Board pursuant to a resolution passed on July 27, 2021

The Selling Shareholders confirm that the Offered Shares have been held by the Selling Shareholders for a period of at least one year prior to the filing of this Draft Red Herring Prospectus in accordance with Regulation 8 of the SEBI ICDR Regulations and accordingly, are eligible for the Offer in accordance with the provisions of the SEBI ICDR Regulations. For details on the authorization of the Selling Shareholders in relation to the Offered Shares, see "The Offer" on page 56.

^{(2) 966,700} Equity Shares were allotted to S. Sivakumar and 966,650 Equity Shares each were allotted to K.A. Joseph and V. Srinivasan in the ratio of nine Equity Shares for every one Equity Shares held

⁽³⁾ Bonus issue was undertaken by way of capitalisation from the profit and loss account of our Company to the persons who were Shareholders as on the record date. Accordingly, 21,060,000 Equity Shares were allotted to Evergraph, 5,328,000 Equity Shares

- were allotted to K.A. Joseph, 270,000 Equity Shares each were allotted to S. Sivakumar and V. Srinivasan and 72,000 Equity Shares were allotted to Daisy Joseph
- (4) 345,944 Equity Shares were allotted to SCPL and 91,960 Equity Shares were allotted to K.A. Joseph. Such Equity Shares were partly paid and ₹25 per Equity Share was paid at the time of allotment of such Equity Shares. Such Equity Shares were made fully paid up on January 11, 2019

(b) Preference Share capital

Our Company does not have any outstanding preference shares as on the date of the filing of this Draft Red Herring Prospectus.

2. Offer of Equity Shares at a price lower than the Offer Price in the last year

Our Company has not issued any Equity Shares during a period of one year preceding the date of this Draft Red Herring Prospectus.

3. Offer of shares for consideration other than cash or out of revaluation of reserves

Our Company has not issued any Equity Shares for consideration other than cash or out of revaluation of reserves in the one year preceding the date of this Draft Red Herring Prospectus.

4. Offer of Equity Shares pursuant to schemes of arrangement

Our Company has not allotted any Equity Shares pursuant to a scheme of amalgamation approved under Section 391 to 394 of the Companies Act, 1956 or Sections 230 to 234 of the Companies Act.

5. History of the Equity Share capital held by our Promoters

As on the date of this Draft Red Herring Prospectus, our Promoters hold 30,011,760 Equity Shares equivalent to 98.60% of the issued, subscribed and paid-up Equity Share capital of our Company.

(a) Build-up of the shareholding of our Promoters in our Company

The details regarding the equity shareholding of our Promoter since incorporation of our Company is set forth in the table below.

Date of allotment and made fully paid- up/ transfer	Nature of transaction	No. of Equity Shares allotted/ transferred	Nature of consideration	Face Value per Equity Share (₹)	Offer Price/ Transfer Price per Equity Share (₹)	Percentage of the pre- Offer capital (%)	Percentage of the post- Offer capital (%)
K.A. Joseph	T 1	25.220	G 1	1.0	1.0	0.00	0.00
June 21, 2005	subscription to MoA	25,330	Cash	10	10	0.08	0.08
September 26, 2005	Rights issue	966,650	Cash	10	10	3.18	3.18
April 23, 2007	Equity Shares ⁽¹⁾	(120,000)	Cash	10	118	(0.39)	(0.39)
January 7, 2008	Equity Shares ⁽²⁾	(140,000)	Cash	10	353.35	(0.46)	(0.46)
January 7, 2008	Transfer of Equity Shares ⁽³⁾	(10,000)	Cash	10	353.35	(0.03)	(0.03)
September 29, 2015	Transfer of Equity Shares ⁽⁴⁾	86,175	Cash	10	290	0.28	0.28
September 29, 2015	Transfer of Equity Shares ⁽⁵⁾	(208,015)	Cash	10	880	(0.68)	(0.68)
December 21, 2015	Transfer of Equity Shares ⁽⁶⁾	(8,140)	Cash	10	880	(0.03)	(0.03)
March 6, 2017	Bonus issue of nine Equity Shares as bonus share for every one existing Equity Share	5,328,000	NA	10	NA	17.50	17.50
August 17, 2017	Transfer of Equity Shares ⁽⁷⁾	300,000	Cash	10	100	0.99	0.99

Date of allotment and made fully paid- up/ transfer	Nature of transaction	No. of Equity Shares allotted/ transferred	Nature of consideration	Face Value per Equity Share (₹)	Offer Price/ Transfer Price per Equity Share (₹)	Percentage of the pre- Offer capital (%)	Percentage of the post- Offer capital (%)
December 5, 2017	Private placement ⁽⁸⁾	91,960	Cash	10	100	0.30	0.30
April 16, 2021	Transfer of Equity Shares ⁽⁹⁾	(100)	Cash	10	10	(0.00)	(0.00)
April 16, 2021	Transfer of Equity Shares ⁽¹⁰⁾	(100)	Cash	10	10	(0.00)	(0.00)
Total (A)		6,311,760				20.74	20.74
Evergraph							
September 24, 2015	Transfer of Equity Shares ⁽¹¹⁾	667,695	Cash	10	880	2.19	2.19
September 29, 2015	Transfer of Equity Shares ⁽¹²⁾	673,615	Cash	10	880	2.21	2.21
September 29, 2015	Transfer of Equity Shares ⁽¹³⁾	69,290	Cash	10	880	0.23	0.23
September 29, 2015	Transfer of Equity Shares ⁽¹⁴⁾	208,015	Cash	10	880	0.68	0.68
September 29, 2015	Transfer of Equity Shares ⁽¹⁵⁾	604,385	Cash	10	880	1.99	1.99
September 29, 2015	Transfer of Equity Shares ⁽¹⁶⁾	30,000	Cash	10	880	0.10	0.10
December 21, 2015	Transfer of Equity Shares ⁽¹⁷⁾	26,365	Cash	10	880	0.09	0.09
December 21, 2015	Transfer of Equity Shares ⁽¹⁸⁾	2,710	Cash	10	880	0.01	0.01
December 21, 2015	Transfer of Equity Shares ⁽¹⁹⁾	8,140	Cash	10	880	0.03	0.03
December 21, 2015	Transfer of Equity Shares ⁽²⁰⁾	23,655	Cash	10	880	0.08	0.08
December 21, 2015	Transfer of Equity Shares ⁽²¹⁾	26,130	Cash	10	880	0.09	0.09
March 6, 2017	Bonus issue of nine Equity Shares as bonus share for every one existing Equity Share	21,060,000	NA	10	NA	69.19	69.19
August 17, 2017	Transfer of Equity Shares ⁽²²⁾	300,000	Cash	10	100	0.99	0.99
Total (B)		23,700,000				77.86	77.86
Total(A + B))	30,011,760				98.60	98.60

- (1) 120,000 Equity Shares were transferred to Serigraph Inc. from K.A. Joseph
- (2) 140,000 Equity Shares were transferred to Serigraph Inc. from K.A. Joseph
- (3) 10,000 Equity Shares were transferred to N. Subramanian from K.A. Joseph
- (4) 86,175 Equity Shares were transferred to K.A. Joseph from Serigraph Inc.
- (5) 208,015 Equity Shares were transferred to Evergraph from K.A. Joseph
- (6) 8,140 Equity Shares were transferred to Evergraph from K.A. Joseph
- (7) 300,000 Equity Shares were transferred to K.A. Joseph from S. Sivakumar
- (8) 91,960 Equity Shares were allotted to K.A. Joseph. Such Equity Shares were partly paid and ₹25 per Equity Share was paid at the time of allotment of such Equity Shares. Such Equity Shares were made fully paid up on January 11, 2019
- (9) 100 Equity Shares were transferred to Kevin K. Joseph from K.A. Joseph
- (10) 100 Equity Shares were transferred to Nikita Joseph from K.A. Joseph
- (11) 667,695 Equity Shares were transferred to Evergraph from Serigraph Inc.
 (12) 673,615 Equity Shares were transferred to Evergraph from V. Srinivasan
- (12) 653,013 Equity Shares were transferred to Evergraph from V. Srinivasan (13) 69,290 Equity Shares were transferred to Evergraph from S. Sivakumar
- (14) 208,015 Equity Shares were transferred to Evergraph from K.A. Joseph
- (15) 604,385 Equity Shares were transferred to Evergraph from S. Sumathi
- (16) 30,000 Equity Shares were transferred to Evergraph from N. Subramanian
- (17) 26,365 Equity Shares were transferred to Evergraph from V. Srinivasan
- (18) 2,710 Equity Shares were transferred to Evergraph from S. Sivakumar
- (19) 8,140 Equity Shares were transferred to Evergraph from K.A. Joseph
- (20) 23,655 Equity Shares were transferred to Evergraph from S. Sumathi (21) 26,130 Equity Shares were transferred to Evergraph from Serigraph Inc.
- (22) 300,000 Equity Shares were transferred to Evergraph from V. Srinivasan

Except as disclosed in "- Notes to the Capital Structure -1. Share Capital History of our Company -(a) Equity Share capital", all the Equity Shares held by our Promoter were fully paid-up on the respective dates of acquisition of such Equity Shares.

(b) Details of Promoter's contribution and lock-in

- (i) Pursuant to Regulations 14 and 16 of the SEBI ICDR Regulations, an aggregate of 20% of the fully diluted post-Offer Equity Share capital of our Company held by the Promoters (assuming full conversion of vested options, if any, under SJS Enterprises Employee Stock Option Plan 2021 ("ESOP 2021"), shall be locked in for a period of three years as minimum Promoter's contribution from the date of Allotment and the shareholding of the Promoters in excess of 20% of the fully diluted post-Offer Equity Share capital shall be locked in for a period of one year from the date of Allotment.
- (ii) Details of the Equity Shares to be locked-in for three years from the date of Allotment as minimum Promoter's contribution are set forth in the table below:*

Name of	Number	Date of	Nature of	Face	Offer/	Percentage	Percent	Date up
Promoter	of Equity	allotment	transaction	Value	Acquisiti	of the pre-	age of	to which
	Shares	of Equity		per	on price	Offer paid-	the	Equity
	locked-in	Shares		Equity	per	up capital	post-	Shares
		and when		Share	Equity	(%)	Offer	are
		made		(₹)	Share (₹)		paid-	subject to
		fully paid					up	lock-in
		up					capital	
							(%)	
K.A.	[•]	[•]	[•]	[•]	[•]	[•]	[•]	[•]
Joseph								
Evergraph	[•]	[•]	[•]	[•]	[•]	[•]	[•]	[•]
Total	[•]	[•]	[•]	[•]	[•]	[•]	[•]	

To be completed prior to filing of the Prospectus with the RoC.

- (iii) Our Company undertakes that the Equity Shares that are being locked-in are not ineligible for computation of Promoters' contribution in terms of Regulation 15 of the SEBI ICDR Regulations.
- (iv) In this connection, please note that:
 - a. The Equity Shares offered for Promoters' contribution do not include (i) Equity Shares acquired in the three immediately preceding years for consideration other than cash and revaluation of assets or capitalisation of intangible assets was involved in such transaction, or (ii) Equity Shares resulting from bonus issue by utilization of revaluation reserves or unrealised profits of our Company or bonus shares issued against Equity Shares, which are otherwise ineligible for computation of minimum Promoters' contribution.
 - b. The minimum Promoters' contribution does not include any Equity Shares acquired during the immediately preceding one year at a price lower than the price at which the Equity Shares are being offered to the public in the Offer. Further, the minimum Promoters' contribution does not include any Equity Shares that are under any encumbrance.
 - c. Our Company has been formed by the conversion of a partnership firm on June 21, 2005.
 - d. As on the date of this Draft Red Herring Prospectus, 19,134,300 Equity Shares ("**Pledged Shares**") representing 62.86 of the pre-Offer paid-up Equity Share capital held by Evergraph, one of our Promoters, are pledged with Vistra ITCL (India) Limited pursuant to a loan availed by Evergraph. The pledge is proposed to be released in its entirety on the Pledged Shares, at least two business days prior to filing of the RHP with the RoC.
 - e. All the Equity Shares held by our Promoters are in dematerialised form.

(c) Other lock-in requirements:

(i) In addition to the 20% of the fully diluted post-Offer shareholding of our Company held by our Promoters locked in for three years as specified above, the entire pre-Offer Equity Share capital of our Company will be locked-in for a period of one year from the date of Allotment, including any unsubscribed portion of the Offer for Sale, except for the Equity Shares which are successfully transferred as a part of the Offer for Sale by the Selling Shareholders, and any other categories of shareholding exempted under Regulation 17 of SEBI ICDR Regulations.

- (ii) Our Promoters have agreed not to sell, transfer, charge, pledge or otherwise encumber in any manner, the Promoters' contribution from the date of filing of this Draft Red Herring Prospectus, until the expiry of the lock-in specified above, or for such other time as required under SEBI ICDR Regulations, except as may be permitted, in accordance with the SEBI ICDR Regulations.
- (iii) Any Equity Shares Allotted to Anchor Investors under the Anchor Investor Portion shall be lockedin for a period of 30 days from the date of Allotment.

6. **Shareholding Pattern of our Company**

The table below presents the shareholding pattern of our Company as on the date of this Draft Red Herring Prospectus.

Category (I)	Category of shareholder (II)	Number of shareholders (III)	Number of fully paid- up Equity Shares held (IV)	Number of partly paid-up Equity Shares held (V)	Number of shares underlying Depository Receipts (VI)	Total number of shares held (VII) =(IV)+(V)+ (VI)	Shareholding as a % of total number of shares (calculated as per SCRR, 1957) (VIII) As a % of (A+B+C2)				Number of shares underlying outstanding convertible securities (including warrants) (X)	Shareholding, as a % assuming full conversion of convertible securities (as a percentage of diluted share capital) (XI)= (VII)+(X) As a % of (A+B+C2)	locked ir (XI Number (a)	n shares II)			Number of Equity Shares held in dematerialized form (XIV)
(A)	Promoters and Promoter Group	5	30,091,960	-	-	30,091,960	98.86	30,091,960	30,091,960	30,091,960	-	98.86	-	-	19,134,300	62.86	30,091,960
(B)	Public	2	345,944	-	-	345,944	1.14	345,944	345,944	345,944	-	1.14	-	-	-	-	345,944
(C)	Non Promoters - Non Public	-	-	-	-	-	-		ı	-	-	-	-	-	-	-	-
. ,	Shares underlying DRs	-	-	-	-	-	-	-	-	-	-	-	-	-	-	-	_
	Shares held by Employee Trusts		-	-	-	-	-	-	-	-	-	-	-	-	-	-	-
	Total	7	30,437,904	-	-	30,437,904	100.00	30,437,904	30,437,904	30,437,904	-	100.00		-	19,134,300	62.86	30,437,904

7. Details of shareholding of the major Shareholders of our Company

(i) The Shareholders holding 1% or more of the paid-up share capital of our Company and the number of Equity Shares held by them as on the date of this Draft Red Herring Prospectus are set forth in the table below:

Sr. No.	Name of the Shareholder	Number of Equity Shares on a fully diluted basis	Percentage of the pre- Offer Equity Share capital (%) on a fully diluted basis
1.	Evergraph	23,700,000	77.86
2.	K.A. Joseph	6,311,760	20.74
3.	SCPL	345,939	1.14
	Total	30,357,699	99.74

(ii) The Shareholders who held 1% or more of the paid-up share capital of our Company and the number of Equity Shares held by them 10 days prior to the date of this Draft Red Herring Prospectus are set forth in the table below:

Sr. No.	Name of the Shareholder	Number of Equity Shares on a fully diluted basis	Percentage of the pre- Offer Equity Share capital (%) on a fully diluted basis
1.	Evergraph	23,700,000	77.86
2.	K.A. Joseph	6,311,760	20.74
3.	SCPL	345,939	1.14
	Total	30,357,699	99.74

(iii) The Shareholders who held 1% or more of the paid-up share capital of our Company and the number of equity shares held by them one year prior to the date of this Draft Red Herring Prospectus are set forth in the table below:

Sr.	Name of the Shareholder	Number of Equity Shares on a fully	Percentage of the pre-
No.		diluted basis	Offer equity share capital
			(%) on a fully diluted basis
1.	Evergraph	23,700,000	77.86
2.	K.A. Joseph	6,311,960	20.74
3.	SCPL	345,944	1.14
	Total	30,357,904	99.74

(iv) The Shareholders who held 1% or more of the paid-up share capital of our Company and the number of equity shares held by them two years prior to the date of this Draft Red Herring Prospectus are set forth in the table below:

Sr. No.	Name of the Shareholder	Number of Equity Shares on a fully diluted basis	Percentage of the pre-Offer equity share capital (%) on a fully diluted basis
1.	Evergraph	23,700,000	77.86
2.	K.A. Joseph	6,311,960	20.74
3.	SCPL	345,944	1.14
	Total	30,357,904	99.74

8. Details of Equity Shares held by our Directors, Key Managerial Personnel and directors of our Promoter and members of our Promoter Group

(i) Except as disclosed below our Directors and Key Managerial Personnel do not hold Equity Shares and employee stock options in our Company:

Sr. No.	Name	No. of Equity Shares	Percentage of the pre-Offer	Number of employee	Percentage of the post-Offer of
			Equity Share Capital (%)	stock options outstanding	Equity Share Capital (%)
Direc	ctors				
1.	K.A. Joseph	6,311,760	20.74	Nil	20.74
2.	Sanjay Thapar	5	Negligible	450,000	Negligible
3.	Kevin K. Joseph	100	Negligible	Nil	Negligible
4.	Amit Kumar Garg	-	-	150,000	
5.	Sadashiva Baligar	1	-	300,000	-
6.	R. Raju	1	-	25,000	-
7.	Thabraz Hushain W.	1	-	3,000	-

Sr. No.	Name	No. of Equity Shares	Percentage of the pre-Offer Equity Share Capital (%)	Number of employee stock options outstanding	Percentage of the post-Offer of Equity Share Capital (%)
Sub '	Total	6,311,860	20.74	928,000	20.74

(ii) Except as disclosed below, the directors of our Promoters, our Promoters and the members of the Promoter Group do not hold Equity Shares in our Company:

Sr. No.	Name of the Shareholder	No. of Equity Shares	Percentage of the pre-Offer paid up equity share Capital (%)
Promo	oters		· · · · · · · · · · · · · · · · · · ·
1.	Evergraph	23,700,000]	77.86
2.	K.A. Joseph	6,311,760]	20.74
	Total (A)	30,011,760]	98.60
Promo	oter Group		
4.	Daisy Joseph	80,000	0.26
5.	Kevin K. Joseph	100	Negligible
6.	Nikita Joseph	100	Negligible
	Total (B)	80,200	0.26
	Total (A+B)	30,091,960	98.86

- 9. The BRLMs and their associates (as defined under the SEBI Merchant Bankers Regulations) do not hold any Equity Shares in our Company as on the date of this Draft Red Herring Prospectus.
- 10. There are no partly paid-up Equity Shares as on the date of this Draft Red Herring Prospectus and except as disclosed in "- Notes to the Capital Structure 1. Share Capital History of our Company (a) Equity Share capital", all Equity Shares were fully paid-up as on the date of allotment.

11. **ESOP 2021**

Our Company, pursuant to the resolution passed by our Board on July 12, 2021 and the resolution passed by our Shareholders on July 14, 2021, adopted ESOP 2021 to create, offer, issue and allot in one or more tranches, stock options which are convertible into Equity Shares. The purpose of ESOP 2021 is to reward the employees of our Company for their association, retention, dedication and contribution to the goals of the Company. The aggregate number of Equity Shares issued under ESOP 2021, upon exercise, shall not exceed 2,435,000 Equity Shares at such price and on such terms and conditions as may be fixed or determined by the Board. We have granted employee stock options to 248 employees under ESOP 2021 across various levels in our Company.

ESOP 2021 is in compliance with the SEBI SBEB Regulations. As on the date of this Draft Red Herring Prospectus, 1,357,000 options have been granted by our Company under ESOP 2021. The details of ESOP 2021, are as follows:

Particulars	Details
Options granted	1,357,000
Exercise Price (in ₹)	263.86
Options vested and not exercised	Nil
Options exercised	Nil
The total number of Equity Shares arising as a result of	1,357,000
exercise of options	
Options forfeited/lapsed	Nil
Variation of terms of options	Variations are only in the Vesting Period as follows:
	 All employees: after completion of 3rd year - 50%, after completion of 4th year - 25%, after completion of 5th year - 25%, Sanjay Thapar: all after completion of 3rd year Amit Kumar Garg: after completion of 3rd year - 66.67%, after completion of 4th year- 33.33%,
Money realized by exercise of options	Nil
Total number of options in force	1,357,000
Employee-wise detail of options granted to:	
i. Key managerial personnel	Amit Kumar Garg: 150,000
	Sanjay Thapar: 450,000
	Sadashiva Baligar: 300,000
	R. Raju: 25,000
	Thabraz Hushain W.: 3,000
ii. Any other employee who received a grant in any one	Nil
year of options amounting to 5% or more of the	
options granted during the year	

Particulars	Details
iii. Identified employees who were granted options during	Sanjay Thapar: 450,000
any one year equal to or exceeding 1% of the issued	
capital (excluding outstanding warrants and	
conversions) of our Company at the time of grant	
Fully diluted Earnings per Equity Share – (face value of ₹10	NA
per Equity Share) pursuant to issue of Equity Shares on	
exercise of options calculated in accordance with the	
applicable accounting standard for 'Earnings per Share'	
Lock-in	Nil, however minimum vesting period is three years from date of
	grant of options
Difference, if any, between employee compensation cost	NA
calculated using the intrinsic value of stock options and the	
employee compensation cost calculated on the basis of fair	
value of stock options and its impact on profits and on the	
Earnings per Equity Share – (face value ₹10 per Equity	
Share)	
Description of the pricing formula method and significant	NA
assumptions used during the year to estimate the fair values	
of options, including weighted-average information,	
namely, risk-free interest rate, expected life, expected	
volatility, expected dividends and the price of the	
underlying share in market at the time of grant of the option	
Impact on profit and Earnings per Equity Share – (face	NA
value ₹10 per Equity Share) of the last three years if the	
accounting policies prescribed in the SEBI SBEB	
Regulations had been followed in respect of options granted	
in the last three years	
	None, as vesting period is three years from the date of grant of
holders of Equity Shares allotted on exercise of options	options
granted to sell their equity shares within three months after	
the date of listing of Equity Shares pursuant to the Offer	
Intention to sell Equity Shares arising out of an employee	None, as vesting period is three years from the date of grant of
stock option scheme within three months after the listing of	options
Equity Shares, by Directors, senior management personnel	
and employees having Equity Shares arising out of an	
employee stock option scheme, amounting to more than 1%	
of the issued capital (excluding outstanding warrants and	
conversions)	

12. Except as set out below, none of the members of our Promoter Group, directors of our Promoter, our Directors or their relatives have purchased or sold any securities of our Company during the period of six months immediately preceding the date of filing of this Draft Red Herring Prospectus.

Date of	Transferor	Transferee	No. of Equity	Transfer Price per	Reason for transfer
transfer			Shares transferred	Equity Share (₹)	
April 16, 2021	K.A. Joseph	Kevin K. Joseph	100	10	To increase number of
April 16, 2021	K.A. Joseph	Nikita Joseph	100	10	shareholders of our
April 16, 2021	SCPL	Sanjay Thapar	5	500	Company for conversion
					into a public limited
					company as required
					under Section 3(1)(a) of
					the Companies Act

- 13. As at the date of the filing of this Draft Red Herring Prospectus, the total number of our Shareholders is seven. The number of Shareholders is as per the statement of beneficiary position as on July 23, 2021.
- 14. Our Company, our Directors and the BRLMs have not made any or entered into any buy-back arrangements for purchase of Equity Shares.
- 15. Except for Equity Shares that may be allotted pursuant to the conversion of employee stock options granted under ESOP 2021, there will be no further issue of Equity Shares whether by way of issue of bonus shares, rights issue, preferential issue or any other manner during the period commencing from the date of filing of this Draft Red Herring Prospectus until the listing of the Equity Shares on the Stock Exchanges pursuant to the Offer or refund of application monies in accordance with applicable law.
- 16. There have been no financing arrangements whereby the directors of our Promoter, our Promoter Group, our Directors, and their relatives have financed the purchase by any other person of securities of our Company other than in the

- normal course of the business of the financing entity, during a period of six months preceding the date of filing of this Draft Red Herring Prospectus.
- 17. Our Company presently does not intend or propose and is not under negotiations and considerations to alter its capital structure for a period of six months from the Bid/ Offer Opening Date, by way of split or consolidation of the denomination of Equity Shares or further issue of Equity Shares (including issue of securities convertible into or exchangeable, directly or indirectly for Equity Shares) whether on a preferential basis or by way of issue of bonus shares or on a rights basis or by way of further public issue of Equity Shares or qualified institutions placements or otherwise. Provided, however, that the foregoing restrictions do not apply to any issuance of Equity Shares, pursuant to the exercise of employee stock options under ESOP 2021.
- 18. Except employee stock options granted pursuant to ESOP 2021, there are no outstanding convertible securities or any warrant, option or right to convert a debenture, loan or other instrument which would entitle any person any option to receive Equity Shares, as on the date of this Draft Red Herring Prospectus.

OBJECTS OF THE OFFER

The objects of the Offer are to (i) to carry out the Offer for Sale of up to [●] Equity Shares by the Selling Shareholders; and (ii) achieve the benefits of listing the Equity Shares on the Stock Exchanges. Our Company will not receive any proceeds from the Offer and all such proceeds (net of any Offer related expenses to be borne by the Selling Shareholders) will go to the Selling Shareholders. For details of the Selling Shareholder and the number of Equity Shares offered by the Selling Shareholder in the Offer see "The Offer" on page 56.

Further, our Company expects that listing of the Equity Shares will enhance our visibility and brand image and provide liquidity to our Shareholders and will also provide a public market for the Equity Shares in India.

Utilisation of the Offer Proceeds by Selling Shareholders

Our Company will not directly receive any proceeds from the Offer (the "Offer Proceeds") and all the Offer Proceeds (net of any Offer related expenses to be borne by the Selling Shareholders) will be received by the Selling Shareholders, in proportion to the Offered Shares sold by the respective Selling Shareholders as part of the Offer. For details of Offered Shares by each Selling Shareholder, see "Other Regulatory and Statutory Disclosures" on page 286.

Offer related expenses

The total expenses of the Offer are estimated to be approximately ₹[•] million. The Offer related expenses primarily include the listing fee, fees payable to the BRLMs and legal counsels, fees payable to the auditors, brokerage and selling commission, underwriting commission, commission payable to Registered Brokers, RTAs, CDPs, SCSBs' fees, Registrar's fees, printing and stationery expenses, fees payable to the Sponsor Banks for Bids made by RIBs using UPI mechanism, advertising and marketing expenses and all other incidental and miscellaneous expenses for listing the Equity Shares on the Stock Exchanges. Other than the listing fees to be paid to the Stock Exchanges, which will be solely borne by our Company, each Selling Shareholder shall, severally and not jointly, bear its proportional share of the costs and expenses of the Offer for Sale, in proportion to the Equity Shares being sold by such Selling Shareholder, subject to applicable law, upon successful completion of the Offer. However, in the event that the Offer is withdrawn by our Company or not completed for any reason whatsoever, all the Offer related expenses will be solely borne by our Company. Any payments by our Company in relation to the Offer expenses on behalf of the Selling Shareholders shall be reimbursed by the Selling Shareholders to our Company, upon successful completion of the Offer, inclusive of taxes.

The estimated Offer related expenses are as under:

Activity	Estimated Offer expenses ⁽¹⁾ (in ₹ million)	As a % of the total estimated Offer expenses ⁽¹⁾	As a % of the total Offer size ⁽¹⁾
BRLMs' fees and commissions (including underwriting commission, brokerage and selling commission)	[•]	[•]	[•]
Selling commission/processing fee for SCSBs and Bankers to the Offer and fee payable to the Sponsor Bank for Bids made by RIBs using UPI ⁽²⁾	[•]	[•]	[•]
Brokerage and selling commission and bidding charges for Members of the Syndicate, Registered Brokers, RTAs and CDPs ⁽³⁾⁽⁴⁾	[•]	[•]	[•]
Fees payable to the Registrar to the Offer	[●]	[•]	[•]
Fees payable to the other advisors to the Offer	[●]	[•]	[•]
Others			
 Listing fees, SEBI filing fees, upload fees, the Stock Exchanges processing fees, book building software fees and other regulatory expenses 	[●]	[•]	[•]
- Printing and stationery	[•]	[•]	[•]
- Advertising and marketing expenses	[•]	[•]	[•]
- Fee payable to legal counsels	[●]	[•]	[•]
- Miscellaneous	[●]	[•]	[•]
Total estimated Offer expenses	[•]	[•]	[•]

⁽¹⁾ Amounts will be finalised and incorporated in the Prospectus on determination of Offer Price

⁽²⁾ Selling commission payable to the SCSBs on the portion for Retail Individual Bidders and Non-Institutional Bidders which are directly procured by the SCSBs, would be as follows:

Portion for Retail Individual Investors*	[●]% of the Amount Allotted (plus applicable taxes)
Portion for Non-Institutional Bidders*	[●]% of the Amount Allotted (plus applicable taxes)

^{*} Amount Allotted is the product of the number of Equity Shares Allotted and the Offer Price

Processing fees payable to the SCSBs on the portion for Retail Individual Bidders and Non-Institutional Bidders which are procured by the members of the Syndicate/sub-Syndicate/Registered Broker/RTAs/ CDPs and submitted to SCSB for blocking, would be as follows:

⁽³⁾ No processing fees shall be payable by our Company to the SCSBs on the Bid cum Applications Forms directly procured by them

Portion for Retail Individual Investors*	₹[•] per valid Bid cum Application Form (plus applicable taxes)
Portion for Non-Institutional Bidders*	₹[•] per valid Bid cum Application Form (plus applicable taxes)

Amount Allotted is the product of the number of Equity Shares Allotted and the Offer Price

Selling commission on the portion for Retail Individual Bidders and Non-Institutional Bidders which are procured by members of the Syndicate (including their sub-Syndicate Members), Registered Brokers, RTAs and CDPs would be as follows:

Portion for Retail Individual Investors*	[●]% of the Amount Allotted (plus applicable taxes)
Portion for Non-Institutional Bidders*	[●]% of the Amount Allotted (plus applicable taxes)

^{*} Amount Allotted is the product of the number of Equity Shares Allotted and the Offer Price

For Sponsor Bank

Processing fees for applications made by Retail Individual Bidders using the UPI Mechanism will be

Sponsor Bank	₹[•] per valid Bid cum Application Form* (plus applicable taxes).
	The Sponsor Bank shall be responsible for making payments to the third parties such as remitter bank, NPCI and such other parties as required in connection with the performance of its duties under the SEBI circulars, the Syndicate Agreement and other applicable laws.
	* For each valid application.

Monitoring of Utilization of Funds

As the Offer is an offer for sale of Equity Shares by the Selling Shareholders, our Company will not receive any proceeds from the Offer. Accordingly, no monitoring agency is appointed for the Offer.

Other Confirmations

Except to the extent of any proceeds received pursuant to the sale of Equity Shares proposed to be sold by the Selling Shareholders, none of our Promoters, Directors, KMPs or Promoter Group will directly receive any portion of the Offer Proceeds and there are no material existing or anticipated transactions in relation to utilization of the Offer Proceeds with our Promoters, Directors, KMPs or Promoter Group.

BASIS FOR OFFER PRICE

The Offer Price will be determined by our Company and the Selling Shareholders in consultation with the BRLMs, on the basis of assessment of market demand for the Equity Shares offered through the Book Building Process and on the basis of quantitative and qualitative factors as described below. The face value of the Equity Shares is ₹10 each and the Offer Price is [●] times the Floor Price and [●] times the Cap Price of the Price Band. Investors should also see "Our Business", "Risk Factors", "Management's Discussion and Analysis of Financial Condition and Results of Operations" and "Financial Information" on pages 114, 24, 236 and 174, respectively, to have an informed view before making an investment decision.

Qualitative Factors

Some of the qualitative factors and our strengths which form the basis for computing the Offer Price are:

- Leading aesthetics solution provider with an extensive suite of premium products in a growing industry
- Strong manufacturing capabilities supported by an established supply chain and delivery mechanism
- Strong innovation and product design and development capabilities
- Long-standing customer relationships
- Strong financial position and track record of financial performance
- Experienced and qualified management team

For details, see "Our Business – Strengths" on page 116.

Quantitative Factors

Some of the information presented below relating to our Company is derived from the Restated Financial Information. For details, see "Financial Information" on page 174.

Some of the quantitative factors which may form the basis for computing the Offer Price are as follows:

A. Basic and Diluted Earnings Per Share ("EPS") at face value of ₹10, as adjusted for change in capital:

Financial Year ended	Basic EPS (in ₹)	Diluted EPS (in ₹)	Weight
March 31, 2021	15.69	15.69	3
March 31, 2020	13.56	13.56	2
March 31, 2019	12.35	12.35	1
Weighted Average	14.42	14.42	

Notes:

B. Price/Earning ("P/E") ratio in relation to the in relation to Price Band of ₹[•] to ₹[•] per Equity Share:

Particulars	P/E at the lower end of the	P/E at the higher end of the		
	Price Band (no. of times)	Price Band (no. of times)		
Based on basic EPS for year ended March 31, 2021	[•]	[•]		
Based on diluted EPS for year ended March 31, 2021	[•]	[•]		

Industry Peer Group P/E ratio

There are no listed companies in India that engage in a business similar to that of our Company. Accordingly, it is not possible to provide an industry comparison in relation to our Company.

⁽¹⁾ Weighted average = Aggregate of year-wise weighted EPS divided by the aggregate of weights i.e. (EPS x Weight) for each year/Total of weights.

⁽²⁾ The figures disclosed above are based on the Restated Financial Information.

⁽³⁾ The face value of each Equity Share is ≥ 10 each.

⁽⁴⁾ Earnings per Share (₹) = Profit attributable to equity shareholders for the year/Weighted Average No. of equity shares at the end of the year

⁽⁵⁾ Basic and diluted earnings per equity share: Basic and diluted earnings per equity share are computed in accordance with Indian Accounting Standard 33 notified under the Companies (Indian Accounting Standards) Rules of 2015 (as amended).

⁽⁶⁾ The above statement should be read with Significant Accounting Policies and the Notes to the Restated Financial Information as appearing in "Restated Financial Information" on page 174.

C. Return on Net Worth ("RoNW")

Derived from the Restated Financial Information:

Financial Year ended	RoNW (%)	Weight
March 31, 2021	15.15	3
March 31, 2020	14.76	2
March 31, 2019	15.76	1
Weighted Average	15.12	

Notes:

As the Offer consists only of an offer for sale by the Selling Shareholders, there will be no change in the Net Worth post completion of the Offer.

D. Net Asset Value ("NAV") per Equity Share

Financial Year ended	Restated Financial Information (₹)
As on March 31, 2021	103.56
Offer Price	[•]

Notes:

As the Offer consists only of an offer for sale by the Selling Shareholders, there will be no change in the NAV post completion of the Offer.

E. Comparison with Listed Industry Peers

There are no listed companies in India that engage in a business similar to that of our Company. Accordingly, it is not possible to provide an industry comparison in relation to our Company.

F. The Offer Price is [●] times of the face value of the Equity Shares

The Offer Price of ₹[•] has been determined by our Company and the Selling Shareholders in consultation with the BRLMs, on the basis of market demand from investors for Equity Shares through the Book Building Process and is justified in view of the above qualitative and quantitative parameters.

Investors should read the above-mentioned information along with "Risk Factors", "Our Business", "Management's Discussion and Analysis of Financial Condition and Results of Operations" and "Financial Information" on pages 24, 114, 236 and 174, respectively, to have a more informed view.

The trading price of the Equity Shares could decline due to the factors mentioned in the "Risk Factors" on page 24 and you may lose all or part of your investment.

⁽¹⁾ Return on Net Worth ratio: Profit after tax attributable to equity shareholders of our Company divided by Net Worth (total equity) of our Company for the year.

⁽¹⁾ Net Asset Value per equity share represents total equity as at the end of the fiscal year, as restated, divided by the number of Equity Shares outstanding at the end of the year.

STATEMENT OF POSSIBLE SPECIAL TAX BENEFITS

REPORT ON THE STATEMENT OF POSSIBLE SPECIAL TAX BENEFITS

The Board of Directors

S.J.S. Enterprises Limited (formerly known as S.J.S. Enterprises Private Limited)

Sy. Nos 28/P16 Agra Village and Sy. Nos 85/P6 BM Kaval Village Kengeri Hobli Bengaluru 560082 Karnataka, India

Date: July 27, 2021

Dear Sirs,

Subject:

Statement of possible special tax benefits (the "Statement") available to S.J.S. Enterprises Limited (the "Company"), its shareholders (the "Shareholders") and Exotech Plastics Private Limited ("Exotech" or "Material Subsidiary") prepared in connection with initial public offering of the Company's equity shares of face value of Rs. 10 each (the "Equity Shares") comprising an offer for sale of the Equity Shares by certain Shareholders (such offering, the "Offer") in accordance with the requirement under Schedule VI – Part A - Clause (9) (L) of Securities and Exchange Board of India (Issue of Capital and Disclosure Requirements) Regulations, 2018, as amended ("the ICDR Regulations")

This report is issued in accordance with the engagement letter dated 22 April 2021 entered into with the Company.

We hereby report that the enclosed Annexure II prepared by the Company, initialed by us and the Company for identification purpose, states the possible special tax benefits available to the Company, its Shareholders and its Material Subsidiary under Income-tax Act, 1961 (the "**TT Act**") and Income tax Rules, 1962 each as amended by the Finance Act, 2021 applicable for the Financial Year 2021-22 relevant to the Assessment Year 2022-23 and indirect tax laws (together with the Act, the "**Tax Laws**"), presently in force in India as on the signing date, which are defined in Annexure I. The Company does not have any material subsidiary in accordance with the Securities and Exchange Board of India (Listing Obligations and Disclosure Requirements) Regulations, 2015, as amended ("**SEBI Listing Regulations**"), as at March 31, 2021. However, subsequent to March 31, 2021, the Company has acquired the entire shareholding of Exotech and hence, it became a subsidiary of the Company. Exotech classifies to be a material subsidiary in accordance with the SEBI Listing Regulations. These possible special tax benefits are dependent on the Company and the Shareholders and its Material Subsidiary to derive these possible special tax benefits is dependent upon their fulfilling such conditions, which is based on business imperatives the Company may face in the future and accordingly, the Company and the Shareholders and its Material Subsidiary may or may not choose to fulfill.

The benefits discussed in the enclosed Annexure II cover the possible special tax benefits available to the Company and the Shareholders and its Material Subsidiary and do not cover any general tax benefits available to them. Further, the preparation of the enclosed Annexure II and its contents is the responsibility of the management of the Company. We were informed that the Statement is only intended to provide general information to the investors and is neither designed nor intended to be a substitute for professional tax advice.

In view of the individual nature of the tax consequences and the changing tax laws, each investor is advised to consult his or her own tax consultant with respect to the specific tax implications arising out of their participation in the Offer particularly in view of the fact that certain recently enacted legislations may not have a direct legal precedent or may have a different interpretation on the possible special tax benefits, which an investor can avail. We are neither suggesting nor advising the investors to invest money based on this Statement. We have been given to understand that the Company does not claim any tax benefit/ tax deduction under the IT Act; however, the Company has opted for the concessional tax rate u/s 115BAA of the IT Act.

We conducted our examination in accordance with the "Guidance Note on Reports or Certificates for Special Purposes (Revised 2016)" (the "Guidance Note") issued by the Institute of Chartered Accountants of India. The Guidance Note requires that we comply with ethical requirements of the Code of Ethics issued by the Institute of Charted Accountants of India.

We have complied with the relevant applicable requirements of the Standard on Quality Control (SQC) 1, Quality Control for Firms that Perform Audits and Reviews of Historical Financial information, and Other Assurance and Related Services Engagements.

We do not express any opinion or provide any assurance as to whether:

- i) the Company and the Shareholders and its Material Subsidiary will continue to obtain these possible special tax benefits in future; or
- ii) the conditions prescribed for availing the possible special tax benefits where applicable, have been/would be met with

The contents of enclosed Annexure are based on the information, explanation and representations obtained from the Company, and on the basis of our understanding of the business activities and operations of the Company.

Our views expressed herein are based on the facts and assumptions indicated to us. No assurance is given that the revenue authorities/ courts will concur with the views expressed herein. Our views are based on the existing provisions of law and its interpretation, which are subject to change from time to time. We do not assume responsibility to update the views consequent to such changes. We shall not be liable to the Company for any claims, liabilities or expenses relating to this assignment except to the extent of fees relating to this assignment, as finally judicially determined to have resulted primarily from bad faith or intentional misconduct. We will not be liable to any other person in respect of this Statement.

We hereby give consent to include this Statement in the draft red herring prospectus, red herring prospectus, and prospectus and in any other material used in connection with the Offer, and is not to be used, referred to or distributed for any other purpose without our prior written consent.

for B S R & Co. LLP

Chartered Accountants

ICAI firm registration number: 101248W/W-100022

Umang Banka

Partner

Membership No.: 223018

ICAI UDIN: 21223018AAAABX7028

Place: Bengaluru Date: July 27, 2021

ANNEXURE I

List of Tax Laws

- 1. Income-tax Act,1961 and Income-tax Rules, 1962
- 2. Central Goods and Services Tax Act, 2017 / the Integrated Goods and Services Tax Act, 2017 and applicable State Goods and Services Tax Act, 2017
- 3. Customs Act, 1962
- 4. Customs Tariff Act, 1975
- 5. Foreign Trade Policy 2015-20 as extended until March 31, 2021 vide Notification No 57/2015-20 dated March 31, 2020

ANNEXURE II

ANNEXURE TO THE STATEMENT OF POSSIBLE SPECIAL TAX BENEFITS AVAILABLE TO THE COMPANY, THE SHAREHOLDERS AND ITS MATERIAL SUBSIDIARY UNDER THE APPLICABLE TAX LAWS

Outlined below are the possible special tax benefits available to the Company and its Shareholders and its Material Subsidiary under the Tax Laws in force in India (i.e. applicable for the Financial Year 2021-22 relevant to the Assessment Year 2022-23 till the signing date of this annexure). These possible special tax benefits are dependent on the Company or the Shareholders and its Material Subsidiary fulfilling the conditions prescribed under the Tax Laws. Hence, the ability of the Company or the Shareholders or its Material Subsidiary to derive the possible special tax benefits is dependent upon fulfilling such conditions, which are based on business imperatives it faces in the future, it may or may not choose to fulfill.

UNDER THE TAX LAWS

A. Special tax benefits available to the Company

The Company is neither eligible nor is availing any special corporate tax benefits under the Tax Laws identified in Annexure I above.

The Company is eligible to avail the following indirect tax benefits under the Tax Laws identified in Annexure I above:

- Duty Drawback u/s 75 of Customs Act 1962
- Duty Drawback u/s 74 of Customs Act 1962
- Merchandise Export from India Scheme ('MEIS') covered in Chapter 3 of Export from India Scheme of FTP 2015-20
- Duty Free Import Authorisation ('DFIA') covered in Chapter 4 of Duty Exemption/Remission Scheme of FTP 2015-20
- Remission of Duties and Taxes on Export Products ('RODTEP') (Yet to be notified)

B. Special tax benefits available to Shareholders

The shareholders of the Company are not eligible to any special tax benefits under the Taw Laws identified in Annexure I above.

C. Special tax benefits available to the Material Subsidiary

The Material Subsidiary is not eligible for any special tax benefits under the Taw Laws identified in Annexure I above.

NOTES:

- 1. The above is as per the prevalent tax laws as on date.
- 2. We have not considered the general tax benefits available to the Company, Shareholders or its Material Subsidiary.
- 3. The above Statement sets out the provisions of Tax Laws in a summary manner only and is not a complete analysis or listing of all the existing and potential tax consequences of the purchase, ownership and disposal of Equity Shares.
- 4. In respect of non-residents, the tax rates and the consequent taxation mentioned above shall be further subject to any benefits available under the applicable double taxation avoidance agreement, if any, between India and the country in which the non-resident has fiscal domicile.
- 5. We have not considered any benefits provided by the Central / any State Government under any Industrial Policy / Investment Promotion schemes.

89

For S.J.S. Enterprises Limited

Authorized Signatory Place: Bengaluru Date: July 27, 2021

SECTION IV: ABOUT OUR COMPANY

INDUSTRY OVERVIEW

The information in this section is derived from the report titled "Assessment of Select Aesthetic Components" dated June 7, 2021 (the "CRISIL Report"), prepared by CRISIL Research, a division of CRISIL Limited ("CRISIL"). We commissioned the CRISIL Report, which is a paid report, for the purpose of confirming our understanding of the industry exclusively in connection with the Offer for an agreed fees. Neither we, nor any of the Book Running Lead Managers, nor any other person connected with the Offer has verified the information in the CRISIL Report. Further, the CRISIL Report was prepared based on publicly available information, data and statistics as at specific dates and may no longer be current or reflect current trends. The CRISIL Report may also be based on sources that base their information on estimates, projections, forecasts and assumptions that may prove to be incorrect.

CRISIL has advised that, while it has taken due care and caution in preparing the CRISIL Report based on the information obtained by CRISIL from sources which it considers reliable ("Data"), it does not guarantee the accuracy, adequacy or completeness of the Data/CRISIL Report and is not responsible for any errors or omissions or for the results obtained from the use of Data/CRISIL Report. Further, the CRISIL Report is not a recommendation to invest or disinvest in any entity covered in the CRISIL Report and no part of the CRISIL Report should be construed as an expert advice or investment advice or any form of investment banking within the meaning of any law or regulation. CRISIL especially states that it has no liability whatsoever to the subscribers, users, transmitters or distributors of the CRISIL Report. Without limiting the generality of the foregoing, nothing in the CRISIL Report is to be construed as CRISIL providing or intending to provide any services in jurisdictions where CRISIL does not have the necessary permission and/or registration to carry out its business activities in this regard. Our Company will be responsible for ensuring compliances and consequences of non-compliances for use of the CRISIL Report or part thereof outside India. CRISIL Research operates independently of, and does not have access to information obtained by CRISIL's Ratings Division or CRISIL Risk and Infrastructure Solutions Ltd. ("CRIS"), which may, in their regular operations, obtain information of a confidential nature. The views expressed in the CRISIL Report are that of CRISIL Research and not of CRISIL's Ratings Division or CRIS. No part of the CRISIL Report may be published/reproduced in any form without CRISIL's prior written approval.

The information in the CRISIL Report pertaining to forecasts in the aesthetics industry are restricted to the Indian market. The global aesthetics industry is expected to follow a similar trend. In addition, the market sizing and outlook of relevant decorative aesthetics in the CRISIL Report has been restricted to the two-wheelers, passenger vehicles and large consumer durables industries. The overall aesthetics industry, in India and globally, is very large and aesthetic products find applications across a wide range of industries. Accordingly, investment decisions should not be based solely on the information in this section.

OVERVIEW OF THE DECORATIVE AESTHETICS INDUSTRY

The manufacturers of discretionary consumption products such as automobiles and consumer durables strive hard to bring value-for-money products in the market to retain and expand their market shares. While product features and price are key elements, product aesthetics are critical in creating brand value for original equipment manufacturers ("**OEMs**"). Consumers give preference to products that are not only value-for-money but also aesthetically superior. Aesthetically superior products hold strong relevance for discretionary consumption products, such as automobiles and consumer durables. (*Source: CRISIL Report*)

Key consumer discretionary products where decorative aesthetic components are widely used include:

- two-wheelers;
- passenger vehicles;
- other automobile segments such as three wheelers, commercial vehicles and tractors or farm equipment;
- large consumer durables such as washing machines, refrigerators, room air conditioners (ACs), televisions (TVs);
- small consumer durables and electronics such as fans, switchgears, water heaters, air purifiers, vacuum cleaners, hand free sanitizer dispensers, other consumer electronics, mobiles, laptops, desktops, power banks and trimmers;
- kitchen appliances such as mixers and grinders, water purifiers and microwave ovens;
- medical devices and medical electronic devices such as x-ray machines, CT scan machines, MRI scan machines, self-care glucometers, blood pressure monitors and oximeters; and
- industrial equipment (such as ATMs) and fast moving consumer goods (FMCG) (containers for shampoo bottles, compact, lipsticks etc.).

(Source: CRISIL Report)

Decorative aesthetic components in consumer discretionary products include logos, stickers, decals, appliques, overlays, chrome plated parts, IML/ IMD, IME etc. A few components such as appliques, overlays and optical plastics are also deployed for their functional attributes in addition to their role in increasing aesthetic value of a product. (Source: CRISIL Report)

Due to compact nature of products cost of logistics is less critical in aesthetic products as compared to other auto components. This allows aesthetic product manufacturer to set up plant at cheaper locations outside automobile hubs thereby achieving better capital efficiency. (*Source: CRISIL Report*)

The overall aesthetics market is very large and aesthetic products find applications across wide range of industries as highlighted below. Only opportunity for aesthetics only across 2W, PV and large consumer durables industry have been covered. Total demand for aesthetics will therefore be over and above the opportunity assessed by CRISIL Research on account of aesthetics applications which go well beyond 2W, PV and large consumer durables. (Source: CRISIL Report)

Growth in the decorative aesthetic components is linked to the performance of the macro economy (see "—Macroeconomic overview of the global economy" and "—Macroeconomic overview of the Indian economy"), the growth in end industries outlined below (see "—Indian Two-Wheeler Industry", "—Indian Passenger Vehicle Industry" and "—Indian Consumer Durables Industry") and any other specific factors that affect their adoption or usage.

As per CRISIL, India's GDP is expected to grow by 9.50% in Fiscal 2022 and at an average of 6.60% between Fiscals 2023 and 2026. Supported by economic trend, demand for two-wheeler, passenger vehicle and consumer durables is expected to grow at a CAGR of 10.00% to 12.00% each in volume terms over Fiscal 2020 to 2026 period. Demand for aesthetics is also expected to grow 1.6 to 1.8x, i.e., at a CAGR of approximately 20.00% over the same period. For further details, see "— Decorative aesthetics industry—Key trends and growth drivers". (Source: CRISIL Report)

Details and views on demand limited to the below mentioned components and application segments have been provided:

(Source: CRISIL Report)

Aesthetic components	Two-wheelers	Passenger vehicles	Consumer durables
Logos	√	✓	✓
Decals	✓	✓	
Stickers, aluminium badges	✓	✓	✓
IML/IMD	√	√	✓
Optical plastics	✓	✓	
Chrome-plated parts	✓	✓	✓
Appliques	√	√	
Overlays			√

MACROECONOMIC OVERVIEW OF THE GLOBAL ECONOMY

The global economy is seeing gradual signs of recovery, but the resurgence of COVID-19 cases in some countries has prompted authorities to re-impose lockdowns to contain its spread. However, multiple vaccine approvals in December, commencement of vaccination is some countries and better than expected data on economic activity from various parts of the world has resulted in IMF raising its estimates of world economic growth yet again, in its April 2021 update of the World Economic Outlook ("WEO"). (Source: CRISIL Report)

The IMF raised its gross domestic product ("GDP") forecast for U.S., Euro area, EU area by 130 bps, 30 bps and 30 bps respectively, in its April 2021 update of the WEO as compared to its January 2021 WEO. The global economic growth estimated by the IMF for calendar year 2020 was approximately 3.50%, while that for calendar year 2021 is 5.50% and 4.20% in calendar year 2022. The growth estimate for India as an emerging market and developed economy was 12.50% and 6.90% in Fiscal 2021 and 2022, respectively. (Source: CRISIL Report)

MACROECONOMIC OVERVIEW OF THE INDIAN ECONOMY

Indian economy grew at a CAGR of 6.70% between Fiscals 2015 to 2020 on account of rising consumer aspirations, rapid urbanization, government's focus on infrastructure investment and growth of the domestic manufacturing sector. The economic growth was supported by low crude oil prices, low interest rates and favorable current account deficit. Indian government undertook key reforms and initiatives, such as implementation of GST, IBC, make in India program, financial inclusion initiatives, gradual opening of sectors such as retail, e-commerce, defense, railways, and insurance for FDI. FDI into India increased from 45.1 billion USD in Fiscal 2015 to 73.5 billion USD in Fiscal 2020. Growth over Fiscal 2015 to 2020 was however impacted due to demonetization, NBFC crisis, GST implementation and slower global economic growth. Over Fiscal 2015 to 2020 India's economic growth was led by services followed by industrial sector. The GDP is expected to grow at a CAGR of 7.20% between Fiscal 2021 and Fiscal 2026. (Source: CRISIL Report)

India saw one of the world's most stringent lockdowns from March 2020. As lockdowns were gradually lifted, economic activity saw a revival in second half of Fiscal 2021. After a high contraction in the first half of this Fiscal, owing to the rising number of COVID-19 cases, GDP growth is estimated to have moved into positive territory towards the end of the Fiscal. (*Source: CRISIL Report*)

India was showing some signs of recovery following a slew of fiscal/monetary measures before the pandemic stuck. These measures are however expected to support India's economic recovery in Fiscal 2022. CRISIL foresees GDP growth recovering

to 9.50% in Fiscal 2022 over a low base of Fiscal 2021 supported by government's vaccination drive, focus on infrastructure spends, global economic recovery and rising consumer confidence. (Source: CRISIL Report)

Macroeconomic outlook for Fiscal 2022

Macro variables	Fiscal 2020	Fiscal 2021	Fiscal 2022P	Rationale for outlook
GDP (%, year-on-year)	4.00%	-7.30%	9.50%	optimism and creates conditions for higher growth. Given that the focus is on an investment-push rather than consumption, the full-impact of these spends on growth will be seen in the near term via multiplier effects and over time through enhancement of productive capacity. Growth in Fiscal 2022 will mainly be driven by a very weak base and some rub-off from rising global growth-tide effect, control of the COVID-19 case spread, and the vaccinations rollout that will boost confidence and support stronger recovery Second COVID-19 wave and limited availability of vaccination in India however could impact recovery as governments are likely to respond with series of localised lockdown as a measure to control the pandemic outbreak. Subdued economic
				activity is likely to also further reduce consumption sentiments hurting the economic recovery. In such a scenario, there could be a considerable downside side risk to base economic forecast.
Consumer price index-linked (CPI) inflation (%, year- on-year)	4.80%	6.20%	5.30%	High food prices in some categories and rising commodity prices suggest inflationary pressures would ease only gradually. The demand push from the budget could also keep core inflation sticky.
10-year government security yield (%, March, end)	6.20%	6.20%	6.50%	Gross market borrowing, which jumped to a record high of ₹12.8 trillion in Fiscal 2021, will only slightly moderate to ₹12.06 trillion in Fiscal 2022. Supply pressures will have a bearing on yields once the RBI starts unwinding its ultra-accommodative stance.
CAD/GDP (%)	-0.90%	1.80%	-1.20%	While export recovery has been uneven and depends on the COVID-19 trajectory in major economies, imports are expected to see consistent recovery on account of continued improvement in domestic demand. Rising crude oil prices will also fuel import growth.
Rs./\$ (March, average)	74.40	74.00	75.00	Rising crude prices and recovery in import demand will put downward pressure on the rupee.

Note: P - projected

Source: RBI, NSO and CRISIL Research

GDP to recover over the medium term

CRISIL Research expects GDP to grow at approximately 9.50% in Fiscal 2022 and at an average of 6.60% between Fiscals 2023 and 2026. India to emerge as one of fastest growing major economy across the globe. The IMF expects India to be the fastest-growing major economies in terms of year-on-year GDP growth. The GDP is expected to grow at a rate of 12.50% in Fiscal 2021.

Key macroeconomic trends and long-term growth drivers

Favorable demographics

As at the end of calendar year 2020, India has one of the largest young population in the world, with a median age of 28 years. About 90.00% of Indians would still be below the age of 60 years by the end of calendar year 2020, of which, CRISIL Research estimates, 63.00% of them would be between 15 and 59 years. In comparison, the US, China and Brazil had 74.00%, 62.00% and 78.00%, respectively, of their population below the age of 60. (*Source: CRISIL Report*)

Urbanization

Urbanization is one of India's most important economic growth drivers, as it will drive substantial investments in infrastructure development, which, in turn, is expected to lead to job creation, development of modern consumer services and increased ability to mobilize savings. India's urban population has been rising consistently over decades. In 1950, it was 17.00% of total

population. As per the World Urbanization Prospects: The 2018 Revision by the United Nations (UN), it was estimated at approximately 34.00%. This is expected to reach approximately 37.00% by 2025. (Source: CRISIL Report)

Increasing nuclearization

Increasing nuclearization of families is driving up consumption expenditure. In the recent past, the number of nuclear families, as a percentage of total household population, has increased. The average household size of the country has come down to 4.91 in calendar year 2011, from 5.57 in calendar year 1991. (*Source: CRISIL Report*)

Investments in smart cities will lead to better urban infrastructure

The government approved a budget of ₹480 billion for the development of 100 smart cities over five years, beginning Fiscal 2017. The focus is on adequate and clean water supply, sanitation, solid waste management, efficient transportation, affordable housing for the poor, power supply, robust IT connectivity, e-governance, safety and security of citizens, health, and education. The selected cities are due to receive a Central government assistance of ₹2 billion in the first year, ₹1 billion in each of the next four years, along with a matching contribution from the respective state. The state and central government funds will only meet a part of the cost. The rest is planned to be raised through user fees, municipal bonds, existing central/state schemes such as AMRUT, and public-private partnerships (PPPs). Based on the overall plans for the first 90 cities, investments are expected to be construction-intensive, as segments such as housing, roads and highways, non-residential development, and sewage systems will constitute a considerable portion of the total investments. The smart cities project is also expected to drive job creation in urban pockets, thereby accelerating urbanization. (Source: CRISIL Report)

Increasing per-capita GDP

Per capita income	Level in Fiscal 2020		Level in Fiscal 2020 Growth at constant prices (%)								
	(INR- '000)^		Fiscal								
	Current prices	Constant prices	2013	2014	2015	2016	2017	2018	2019	2020^	2025E
	152	109	3.3	4.6	6.2	6.7	6.8	5.7	5.8	3.1	6.7*

Note: (*) – five year CAGR growth (Fiscal 2020- Fiscal 2025), as per IMF estimates of October 2020, (^) – provisional estimates by MoSPI, May 2020 Source: Ministry of Statistics and Programme Implementation, GoI ("MoSPI"), IMF and CRISIL Research

Key structural reforms

Production-linked incentive ("PLI") scheme

The government has budgeted approximately ₹2,000 billion as PLI to local manufacturing units in 13 key sectors. The key sectors likely to benefit from the scheme include: automobiles, pharma, telecom, electronics, food, textiles, steel and energy. (Source: CRISIL Report)

Under the PLI scheme for the automotive sector, the government has planned four sub-schemes, viz., global sourcing scheme, vehicle champion scheme, component champion scheme, and PLI scheme. Further, the government has laid out a stringent eligibility criteria in terms of minimum turnover, export revenue and investments in fixed assets, in order to ensure that implementation of the scheme offers desired results. (*Source: CRISIL Report*)

PLI scheme for the white goods sector has been earmarked for ACs and LED lights. Under the scheme government has allocated an outlay of ₹62.4 billion over Fiscal 2022 to 2029 period. The scheme will cover entities engaged in manufacturing of components of ACs (such as copper tubes, aluminum foil and compressors) and LED lights (such as LED chip packaging, resisters, ICs, and fuses). Government shall extend an incentive of 4.00% to 6.00% on incremental sales of goods manufactured in India for companies that meet incremental investment and sales criteria. (Source: CRISIL Report)

Increased private consumption

Nominal private final consumption expenditure ("**PFCE**") logged an 11.00% CAGR over Fiscals 2015 to 2020, driven by an increase in disposable income, improvement in rural spending, and a cut in key policy rates. PFCE growth, on the other hand, was impacted by demonetization and the initial disruption caused by GST implementation. In Fiscal 2021, PFCE is estimated to drop 3.00% to 5.00% to ₹115.00 to 120.00 trillion because of the pandemic-led economic uncertainty, salary reductions, job cuts, and lockdowns during the first half of the year, which impacted consumer sentiment and overall consumption. (*Source: CRISIL Report*)

PFCE growth in India

PFCE is projected to increase at a CAGR of 11.00% to 13.00% over Fiscals 2021 to 2026, riding on a low base of Fiscal 2021. Expected improvement in the economic scenario, estimated rise in income, consumerism, favorable demographics (urbanization, increasing young and working population, changing lifestyles, and growing health awareness), rising education, and the government's focus on manufacturing, infrastructure, skill development, and employment creation will drive consumption. (Source: CRISIL Report)

Crude prices

Prices to remain elevated through 2021; to stabilize in approximately US\$40.00 to US\$45.00 range until 2025

Crude oil prices declined nearly 35.00% Year-on-year to US\$42.30 per barrel in calendar year 2020, given the global oil demand contraction on account of COVID-19. The oil demand loss was substantial in the second quarter of 2020. Thereafter, although global demand continued to contract, the momentum of decline reduced. In calendar year 2021, oil prices are expected to increase to \$58.00 to \$63.00 per barrel primarily on account of significant production cuts by OPEC+ supported by recovery in demand. Prices are expected to be approximately US\$40 to US\$45 per barrel in the next 4 to 5 years as oil demand would remain slow on account of declining global economic growth and fuel diversification. As all producing nations have heavily invested in the upstream sector, any long-term pact to manage oil supply would not be feasible for longer duration. Moreover, competition from alternative technologies is expected to play an important role in energy dynamics and significantly impact crude oil demand from the road transport segment. This is especially in the Organization for Economic Cooperation and Development ("OECD") and a few non-OECD countries such as China and India, given the aggressive government push. In the long run, demand is expected to see slower growth considering consumption from road transport would remain sensitive to electric vehicle expansion. This would be further impacted by global economic conditions and trade war among major economies. (Source: CRISIL Report)

Impact of budget

Automotive sector

(i) PVs over 20 years old are quite limited in the population, while more incentives would be needed to promote scrapping of CVs over 15 years. Without an incentive, CRISIL Research does not see the scheme providing impetus to CV sales; (ii) the higher import duty for select auto components is in line with the focus on localization and the recently introduced PLI scheme. Given that average localization for automobile OEMs is approximately 90.00%, only those with lower localization, especially the large car and high-end SUV makers (representing more than 15.00% of PV sales), are expected to see cost escalation; (iii) CV demand, especially for tippers, will get some support from construction-led infrastructure push in sectors such as roads and urban infrastructure; (iv) lower ADD/CVD on steel to reduce metal prices, leading to lower input costs for automobile OEMs; (v) considering average state transport undertaking purchases (including hire purchases) over the past five years at approximately 10,500 units, a ₹180.00 billion outlay to acquire and operate over 20,000 buses should support bus demand. It is important to understand the modalities of the scheme and the duration over which the procurement will be spread; and (vi) change in customs duty on tyre raw materials to lead to a net increase in tyre input cost. This is expected to be passed through. (Source: CRISIL Report)

Electronics and consumer durable sector

Increased custom duty on mobile components, printed circuit board assembly, compressors used in air-conditioning and refrigerating equipment, inputs and parts of LED lights or fixtures to promote local manufacturing of consumer, electronics and key components in India over mid to long term. (Source: CRISIL Report)

INDIAN TWO-WHEELER INDUSTRY

Indian two-wheeler industry review

Production volume

India is one of the largest producer of two-wheeler vehicles globally. The two wheelers segment also dominates the Indian automobile industry accounting for approximately 80.00% of industry output in volume terms. The domestic two-wheeler production, remained flat between Fiscals 2016 and 2021, with a large part of the subdued performance because of lower output in Fiscal 2020, owing to transition to Bharat Stage ("**BS**")-VI norms, and challenges due to the impact of COVID-19 pandemic in Fiscal 2021. However, during Fiscals 2016 to 2019, the industry posted a growth of 9.00% CAGR, propelled by good monsoons, favorable economic situation, and rising exports. (*Source: CRISIL Report*)

Two-wheeler production volume development

The two-wheeler production increased at a CAGR of 9.00% between Fiscals 2016 and Fiscal 2019. However, the production declined at a CAGR of 13.00% between Fiscals 2020 and 2021. (Source: CRISIL Report)

Domestic sales vis-à-vis exports

The Indian two-wheeler industry is primarily domestic, with domestic sales accounting for approximately 86.00% share of overall two-wheeler sales in the past five years. However, over the years, certain manufacturers, have been expanding their geographical footprint. Also, joint ventures with global brands, and catering to the global demand of these brands from India, have given an additional thrust to two-wheeler exports. (Source: CRISIL Report)

Two-wheeler domestic sales and exports

The two-wheeler domestic sales and exports increased at a CAGR of 9.00% between Fiscals 2016 and Fiscal 2019. However, the sales and exports declined at a CAGR of 13.00% between Fiscals 2020 and 2021. (Source: CRISIL Report)

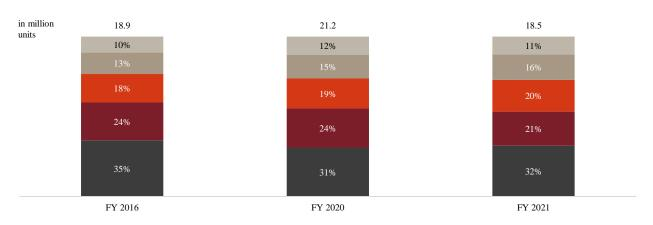
Share of key export destinations

In Fiscal 2020, two-wheeler exports were as follows (i) 46.00% to Africa; (ii) 32.00% to Asia; (iii) 19.00% to Latin America; (iv) 2.00% to Middle East; and (v) 1.00% to EU. (Source: CRISIL Report)

Production split by OEMs

Competition in the two-wheeler industry has intensified across all segments over the past few years, owing to factors such as capacity additions, expansion of dealership network and model launches at competitive price points. Players such as Honda, TVS and Royal Enfield have been steadily gaining market share, heightening competitive intensity over the past few years. The trend is expected to continue, with the premium motorbikes and 125 cc scooters segments tipped to witness most of the action in the upcoming few years. (*Source: CRISIL Report*)

Market share development



 $\blacksquare \text{Hero MotoCorp Ltd.} \ \ \blacksquare \text{Honda Motorcycle \& Scooter India (Pvt) Ltd.} \ \ \blacksquare \text{Bajaj Auto Ltd.} \ \ \blacksquare \text{TVS Motor Company Ltd.} \ \ \blacksquare \text{Others}$

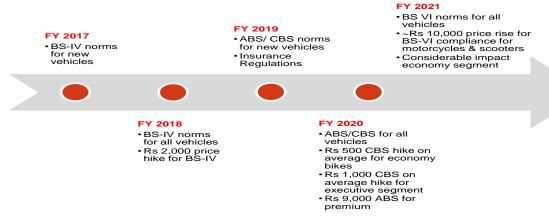
Note: Others include India Yamaha Motor Private Limited, Royal Enfield Motors, Suzuki Motorcycle India Private Limited, Piaggio Vehicles Private Limited, Harley-Davidson (H-D Motor Company India Private Limited), India Kawasaki Motors Private Limited, Triumph Motorcycles (India) Private Limited, Mahindra & Mahindra Limited

Source: Society of Indian Automobile Manufacturers (SIAM), Society of Manufacturers of Electric Vehicles (SMEV) and CRISIL Research

Key domestic regulations

The Indian government has been taking aggressive steps to converge emission standards with global norms. In February 2016, it decided to skip BS-V norms and directly mandate BS-VI norms. Compliance with the latest emission standards requires improvement mainly in the exhaust system, thereby increasing the prices of the two-wheeler. (Source: CRISIL Report)

Regulatory timeline and its impact on prices



Source: Industry and CRISIL Research

Key macroeconomic drivers for domestic sales

Key growth factors

The key growth factors for domestic sales in two-wheelers are macro-economic scenario, financial availability, investments in infrastructure and women participation. (Source: CRISIL Report)

Indian two-wheeler export drivers

India primarily exports two-wheelers to crude oil driven economies, such as Nigeria and the Middle East. Rising crude oil prices improved these economies, and in turn, India's two-wheeler exports to these countries. However, currency fluctuation, mainly due to high inflation in Latin American countries, and civil unrest such as Nigeria in September 2020, adversely impacted exports to these nations for a short term. (Source: CRISIL Report)

Motorcycles are used as taxis in Northern African regions. Although lockdowns in India were an impediment, motorcycle exports in these regions continued with a decent pace in 2020 due to relatively low impact of COVID-19 in these regions. (Source: CRISIL Report)

Electric vehicle ("EV") penetration

The EV penetration in India for two-wheelers has increased from 0.10% in Fiscal 2016 to 0.90% in Fiscal 2021. (Source: CRISIL Report)

Outlook on Indian two-wheelers industry

Production volume outlook

India is one of the largest manufacturers of two-wheeler market in the world. Overall domestic two-wheeler production is expected to grow at a CAGR of 10.00% to 12.00% over Fiscal 2022 to 2021 to reach approximately 31.00 million units by Fiscal 2026. Even the domestic sales and export are also estimated to grow at a CAGR of 11.00% to 13.00% and 9.00% to 10.00% respectively during this period. However, surge in COVID-19 cases during the second wave and subsequently need for the state and central governments to impose localized or extensive lockdown to control spread of pandemic may have an impact on supply chains as well as sales. In such a case, overall industry production is also likely to get impacted over short term. (Source: CRISIL Report)

 $Two-wheeler\ production\ volume\ outlook$

The two-wheeler production volume is projected to increase at a CAGR of 10.00% to 12.00% between Fiscals 2021 and 2026. (*Source: CRISIL Report*)

Two-wheeler domestic sales outlook

Domestic sales (80.00% to 85.00% of total production) are estimated to grow at a CAGR of 10.00% to 12.00% between Fiscals 2021 and 2026, after declining 18.00% year-on-year in Fiscal 2020 and 13.00% in Fiscal 2021. Exports are estimated to grow at a CAGR of 9.00% to 10.00%. (*Source: CRISIL Report*)

Two-wheeler exports outlook

CRISIL Research expects two-wheeler exports from India to grow at a CAGR of 9.00% to 10.00% over Fiscals 2021- 2026 compared with 5.00% between Fiscals 2016-2021. While expanding geographical footprints and extensive product portfolios would drive growth, crude oil prices and currency fluctuations in export markets will remain key areas to monitor. The revival in the African economy is expected to lift exports in the long term. Moreover, government initiatives to make India an exports hub, along with policies, such as PLI scheme, provide further impetus to two-wheeler exports. (Source: CRISIL Report)

Growth drivers for domestic sales

- Likely improvement in macroeconomic factors after subdued growth earlier this financial year. CRISIL Research expects GDP to grow at a CAGR of 7.00% between Fiscal 2021 and Fiscal 2026. Inflation, on the other hand, is expected to remain soft to moderate. Higher GDP growth and lower inflation would boost domestic sales, led by better affordability with a rise in disposable incomes.
- The rural market is still under-penetrated, and higher penetration in semi-urban and rural markets would also steer growth in two-wheeler sales.
- Finance penetration levels likely to rise in the long term, with continued focus of banks and NBFCs on semi-rural and rural areas.

- Rural infrastructure growth has a pronounced impact on rural incomes, in turn, boosting domestic sales. Strong investments under infrastructure schemes will further boost rural infrastructure, with multiplier effects.
- The use of two-wheeler (mainly electric) in last-mile delivery by e-commerce players/food chains would also drive two-wheeler demand.

(Source: CRISIL Report)

Growth drivers for exports

CRISIL Research expects continued growth momentum in exports to Latin America in the long term, owing to better economic growth. Exports would also be driven by the expected improvement in African economies, with a pick-up in non-oil sectors (such as, services) and an intact long-term outlook on crude. Thus, the exports share of Latin America and Africa would improve faster than other regions. (*Source: CRISIL Report*)

Two-wheeler EV penetration outlook

The two-wheeler EV penetration is projected to increase from 0.90% in Fiscal 2021 to 8.20% in Fiscal 2026. (Source: CRISIL Report)

INDIAN PASSENGER VEHICLE INDUSTRY

Review of the India passenger vehicle industry

Historical production development

Production of passenger vehicles ("**PVs**") in India increased at a CAGR of 5.20% between Fiscals 2016 and 2019 due to an increase in domestic and exports demand. Domestic demand was driven by expansion in the addressable market, development of infrastructure, and stable cost of vehicle ownership, as crude oil prices remained low except in the few months when output was reduced due to sanctions imposed on Iran. (*Source: CRISIL Report*)

Review of PV production

The production of PV products in India increased at a CAGR of 5.20% between Fiscals 2016 and 2019. However, the production reduced at a CAGR of 12.80% between Fiscals 2020 and 2021. (Source: CRISIL Report)

Review of PV sales

The sales of PV products in India increased at a CAGR of 6.60% between Fiscals 2016 and 2019. However, the sales reduced at a CAGR of 10.40% between Fiscals 2020 and 2021. (Source: CRISIL Report)

Split by domestic sales and exports

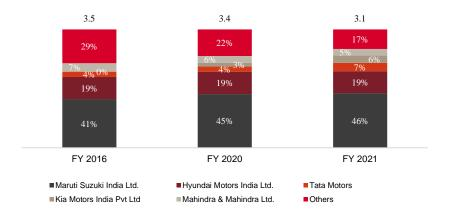
The Indian PV market is focused on the domestic market, with over 85.00% demand stemming from the domestic market in Fiscal 2021. The ratio of exports-to-production for the industry has declined from 19.00% in Fiscal 2016 to 13.00% in Fiscal 2021. This can be attributed to reduced exports due to a slowdown in the global automobile industry as well as major OEMs focusing on serving fast-growing domestic markets over foreign markets. In Fiscal 2020, this share had gone up to approximately 20.00% as OEMs enhance their focus on export markets. Stagnating domestic traction in the past three years has resulted in foreign automobile manufacturers such as Ford, General Motors (GM), and Volkswagen (VW) increasing their focus on exports, thereby improving utilization by using spare capacity and boosting revenue. These players are developing India as an export hub, as evidenced by the consistent increase in the proportion of exports to their total production. (Source: CRISIL Report)

PV industry split by domestic sales and exports

The PV domestic sales and exports increased at a CAGR of 5.20% between Fiscals 2016 and Fiscal 2019. However, the sales and exports declined at a CAGR of 12.80% between Fiscals 2020 and 2021. (Source: CRISIL Report)

Production split by OEMs

Competition in the PV has intensified with the entry of Kia Motors, MG Motors. Maruti Suzuki, Hyundai Motors, Tata Motors, Kia Motors and Mahindra & Mahindra together accounted for 83.00% of production in Fiscal 2021. Market leader further consolidated its position in the market with expansion of dealership network and launch of several flagship products in utility vehicles ("UVs"), premium compact and MPV segment. Kia Motors aggressive entry in premium utility segment set the benchmark for the industry. The manufacturer firmed its position as top five manufacturer in India within two years of its entry in India. The competition especially in compact and premium UVs is heating up with several new launches across OEMs. (Source: CRISIL Report)



Note: Others include Renault, Ford India Limited, Honda Cars India Limited, Toyota Kirloskar Motor Limited, Nissan Motor India Private Limited, Volkswagen, MG Motor India Private Limited, General Motors India Limited, Skoda Auto India Private Limited, Fiat India Limited, Force Motors Limited, International Cars & Motors Limited

Source: SIAM, CRISIL Research

Key growth drivers for the domestic PV market

The key growth factors for domestic sales in PVs are macro-economic scenario, financial availability, investments in infrastructure and model launches. (Source: CRISIL Report)

Historical growth drivers for Indian PV exports

While predominantly a small car exporter, India has strongly emerged as an exporter of mid-size sedans and UVs with a growing acceptance of vehicles manufactured in India. The share of cars segment reduced from 82.00% in Fiscal 2016 to 65.00% to 70.00% in Fiscal 2021 as a percentage of overall exports. Consequently, the share of UVs increased from 18.00% to 30.00 to 35.00%. (Source: CRISIL Report)

Latin America occupies the highest proportion in PV exports from India, followed by Africa. Indian OEMs have diversified their exports by exploring newer geographies. New markets such as Saudi Arabia, the UAE and South Africa have shown significant demand growth. The US, which had nil share until Fiscal 2018, gained approximately 10% volume share as at the end of Fiscal 2020, mainly driven by export of the Ford Ecosport. Exports to South Africa, Italy, the UAE, Saudi Arabia, Peru and Bolivia also witnessed growth in Fiscal 2020, with the launch of new models such as the Hyundai Venue, Maruti S-Presso, Renault Triber and Kia Seltos. (*Source: CRISIL Report*)

However, the pandemic has severely impacted exports across the globe in the current Fiscal. Also, a second wave, as seen in some countries, will continue to affect demand. (Source: CRISIL Report)

Outlook on the Indian PV industry

Production outlook

CRISIL Research estimates overall PV production to increase at a CAGR of 10.00% to 12.00% from Fiscal 2021 to 2026, and reach approximately 5.1 million units by Fiscal 2026. However, surge in COVID-19 cases in the second wave and subsequent need for the state and central governments to impose localized or extended lockdown to control spread of pandemic may have an impact on supply chains as well as sales. In such a case, overall industry production is also likely to get impacted over short term. (Source: CRISIL Report)

PV production outlook

CRISIL forecasts exports to increase at a CAGR of 11.00% to 13.00% between Fiscals 2021 and 2026. Rising competition in Europe amid sluggish demand growth, though, will prevent further increase in growth. Moreover, penetration of electric and hybrid vehicles will be a key monitorable. (*Source: CRISIL Report*)

Domestic sales outlook

Domestic PV sales are expected to increase by 10.00% to 11.00% CAGR over Fiscals 2021 to 2026. The growth is expected to increase post Fiscal 2021, as consecutive years of double-digit declines would lead to a very low base in Fiscal 2021. However, rise in COVID-19 cases and ensuing need for lockdowns are likely to reduce demand sentiments as well as pose supply chain challenges for the OEMs. Over short to mid-term COVID-19 induced demand for personal mobility may support PV sales,

Over mid to long-term, moderate macroeconomic growth, increasing disposable income, relatively stable cost of vehicle ownership, and lower fuel prices are likely to positively impact demand for passenger vehicles. Other factors that would aid demand are increasing urbanization, government support to farm incomes, and improved availability of finance. However, increasing congestion in metro cities and rising popularity of shared mobility services are likely to restrict car sales in the long term. (Source: CRISIL Report)

PV domestic sales outlook

The domestic sales for PV in India is projected to increase at a CAGR of 10.00% to 11.00% between Fiscals 2021 and 2026. (Source: CRISIL Report)

Split by domestic sales and exports

The domestic sales and exports for PV in India is projected to increase at a CAGR of 10.00% to 12.00% between Fiscals 2021 and 2026. (*Source: CRISIL Report*)

Key trends and growth drivers

Future growth drivers for the domestic market

- Underpenetrated market huge potential for cars and UVs
- Expected improvement in macroeconomic factors after subdued growth in Fiscal 2020 and a decline in Fiscal 2021
- Anticipated improvement in rural demand
- Enhanced product offering
- Cars on subscription
- Future growth drivers for the exports market include capacity expansion by top players, stable crude oil prices to aid demand from African and Latin American geographies, continued expansion undertaken by players into newer markets and PLI scheme.

(Source: CRISIL Report)

Electric PVs to contribute to approximately 4.00% of domestic sales by Fiscal 2026

CRISIL Research expects the share of EVs in total passenger car sales to remain low (approximately 4.00%) in Fiscal 2026. Penetration in Fiscal 2021 was approximately 0.16%. EV penetration can be higher if government adopts stricter policies on OEMs for not meeting CAFÉ norms. The exact quantum of EV penetration in an aggressive case depends on incentives given for adoption and setting up of charging infrastructure. EV penetration will also be propelled by policies adopted by the government for penalizing non-adherence to CAFÉ norms. (*Source: CRISIL Report*)

INDIAN CONSUMER DURABLES INDUSTRY

Review and outlook

Consumer durables (or electronic home appliances) are defined as products/ appliances that have a certain utility and/or entertainment value, lengthier life (typically more than three years) and require replacement after a few years. These appliances are of two types – large and small. While large appliances (which account for 80.00% of the consumer durables market in India) include products such as color televisions ("CTV"), refrigerators, washing machines ("WMs") and room air conditioners ("RACs"), small appliances include geysers, kitchen appliances and personal use electronic products. Large consumer durables market which comprises of CTV, refrigerators, WMs and RACs has been outlined below. (Source: CRISIL Report)

CRISIL Research estimates the size of India's large consumer durables industry at approximately ₹800 billion as at the end of Fiscal 2020. The industry recorded approximately 8.00% CAGR in the past five Fiscals backed by increasing disposable incomes, nuclearisation of households, lower penetration, widening product base, competitive pricing, lowering replacement cycles, etc. (Source: CRISIL Report)

Fiscal 2021 was an aberration in the consumer durables growth story. The year began with a country-wide lockdown with all physical stores and online ones completely halting operations for nearly two months. (Source: CRISIL Report)

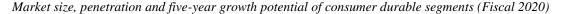
The festival season provided the real boost to the industry. The pent-up demand and increased requirement accelerated the demand for household appliances in the third quarter. Footfall across brick and mortar ("**B&M**") stores got a boost. Most of the stores could reach 70.00% to 80.00% of their pre-pandemic business in the third quarter. As large appliances are primarily bought from B&M stores, the increased footfall improved demand for consumer durables. The trend continued in the fourth quarter as well. Further, heat wave in India during January and February boosted RAC sales. (*Source: CRISIL Report*)

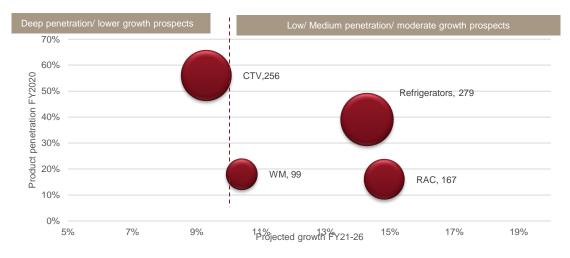
Despite the increased traction in the second half of the year, the significant decline in the first and second quarters impacted overall industry sales for Fiscal 2021. CRISIL Research estimates the industry to have decreased by approximately 16.00 to 18.00% year-on-year to approximately ₹665.00 billion in Fiscal 2021. (Source: CRISIL Report)

However, going ahead, demand is expected to bounce back with the likely improvement in economy. CRISIL Research expects healthy growth in demand for household appliances in the long term, in tandem with sustained economic recovery. Growth will be driven by better affordability, shorter replacement cycles, ownership of multiple units (in case of CTVs) and lower penetration levels (in case of RACs and WMs). On a lower base of Fiscal 2021, the market size of the large appliances industry is expected to increase at a CAGR of 12.00% to 14.00% during Fiscals 2021 to 2026. (*Source: CRISIL Report*)

Consumer durable penetration in India

India lags global average in consumer durable penetration. Household penetration of consumer durables in India remains lower than that of many other developed as well as developing nations. Only 16.00% households in India own an RAC compared with above 60.00% in China, Japan and the United States. For WMs, penetration in India is approximately 18.00% as against global average of less than 50.00%. Even in the case of TVs, the most penetrated product, India's level is around 56.00% compared with less than 95.00% for Brazil, another developing nation. (Source: CRISIL Report)





Note: The size of a bubble indicates the size of the industry, while the value near the bubble chart indicates the product market size in ₹ billion in Fiscal 2020 Penetration of a consumer durable product = Total number of the product (say TV) sold in a. country / total number of large households Source: Industry and CRISIL Research

Segmental growth trends

Over Fiscals 2015 to 2020, highly penetrated CTV segment logged the lowest CAGR of 3.50%, while RACs and WMs, with low penetration, reduced at a CAGR of 10.00%. In Fiscal 2021, the RAC segment is expected to be most affected, followed by the refrigerator segment. The TV segment is expected to be the least impacted demand increased during the lockdown. Increased need for hygiene is expected to support WMs. Demand for other hygiene related electronics such as air purifiers have gained traction over the last five years due to deterioration in air quality across top cities in India. COVID-19 pandemic is expected to further support increasing penetration of air purifiers in future. (Source: CRISIL Report)

Going ahead, on a low base of Fiscal 2021, the least penetrated RAC segment is expected to grow at a CAGR of 16.00% to 18.00% CAGR over Fiscals 2021 to 2026. The CTV and refrigerator segments are expected to increase at a slower CAGR of 12.00% to 15.00%. Despite lower penetration, WMs are expected to grow at 10.00% to 12.00% CAGR from a relatively higher base of Fiscal 2021. (*Source: CRISIL Report*)

Key demand drivers for consumer durables in India

The low penetration of consumer durables suggests higher scope for market growth in the future. Following are the key growth drivers for India's consumer durables industry:

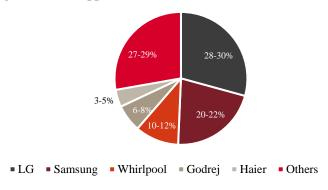
- Changing demographics Increase in the number of nuclear families, rising urbanization and growing rural connectivity.
- Rising per-capita income Improving affordability, growth in rural income and multiple ownerships of consumer products.
- Improving power situation Improving rural electrification will boost demand for consumer durables.

- Changing lifestyles and perception of products Changing consumer perception about the utility of products (such as ACs) as utilities rather than luxury items, rising cost of household labor, increase in the number of working women and better water supply in semi-urban cities have pushed up growth of washing machine sales. The trend is expected to continue.
- Growth of multiple sales channels Growth of e-commerce, large organized retailers and omni-sales channels managed by large organized retailers have increased retailers' reach and visibility.
- Increasing product range and options A wide variety of choices at different affordable price points have attracted first-time buyers. This also helps gain repeat customers. A significant share of customers of B&M retail shops are repeat customers unlike online retail, where repeat customers' proportion is relatively lower.
- Technological advancement Advance in technology is not only attracting new buyers but also shortening of holding cycle of consumer durables among existing customers. With the availability of advanced resolution technologies such as HDR, 4K, OLED, increased penetration of OTT (Over-the-top) platforms and larger screens at affordable price ranges are driving customers to replace their existing devices to get better viewing experience. Technological advancements such as smart home appliances and Internet of Things (IoT) enabled devices are already influencing the western market considerably. They are likely to promulgate a shift in the industry dynamics in the mid to long term even in India, led by increasing access to high-speed internet and rising popularity of OTT platforms.
- Multiple financing options Easy and flexible financing options have increased buyers' affordability. Easy availability of finance at 0% interest has been a major driver of the consumer durables industry growth in the past few years. While EMI loans have always been available through banks, overall finance penetration remained low until the entry of NBFCs, due to the absence of EMI finance option at points of sale (retail shops), slower processing time, high interest rates and processing fees.

(Source: CRISIL Report)

Large household appliances competitive landscape

Large household appliances market, Fiscal 2020: Rs 801 billion



LG leads large household appliances demand with 28.00% to 30.00% share in value terms, followed by Samsung (20.00% to 22.00%) and Whirlpool (10.00% to 12.00%). Other leading brands in large household appliances include Voltas, Blue Star, IFB, Sony, Daikin and Hitachi (*Source: CRISIL Report*).

DECORATIVE AESTHETICS INDUSTRY

Details and views on demand is limited to the below mentioned components and application segments have been provided: (Source: CRISIL Report)

Aesthetic components	Two-wheelers	Passenger vehicles	Consumer durables
Logos	✓	✓	√
Decals	✓	✓	
Stickers, aluminium badges	✓	✓	√
IML/IMD	✓	✓	√
Optical plastics	✓	✓	
Chrome-plated parts	✓	✓	√
Appliques	√	√	
Overlays			✓

Logos

Logos are the brand and model logos featured on automobiles and consumer durables play a critical role for OEMs to achieve

desired brand visibility. OEMs use logos to convey their brand values with customers, and, therefore, regularly explore creative ways of designing logos. Logos are available in varied constructions, ranging from the type of material used with respect to their visual appeal. For example –









- *Metallic badges:* These logos or stickers are designed on aluminum, nickel plates. These badges find applications in automobiles and consumer durables. Few prominent examples include Whirlpool, LG, and Dell logos.
- *Domes stickers:* These are printed pressure-sensitive labels that have a thick, dome-shaped clear polyurethane coating. For example, Ford logo is designed as dome sticker.
- Chrome-plated logos: Chrome-plated logos are nothing but logos manufactured by chrome plating of injection moulded logos. This is the most widely adopted type of logos in India and used in applications such as Suzuki, Hyundai logo of Maruti Suzuki and Hyundai models, respectively. Similarly Swift, i20 model logos are designed as chrome-plated logos.
- 3D lux logos: These logos are manufactured by thermoforming composite polymer film and filling them with a filler material. The thermoforming film gives the logo a metal-like finish. The technology allows 3D lux logos to be designed in chrome, satin or colored finishes using various types of polymer materials. 3D lux logos not only provide application flexibility on curved surfaces but also score higher over chrome-plated logos on account of their environment friendliness. 3D lux products are considered to be more environmental friendly as well as premium as compared to chrome plated products. Therefore, several environmentally conscious OEMs, especially the global ones, have started preferring 3D lux technology to comply with environmental norms. For example, a wing logo in Honda Motorcycles, Royal Enfield logos on fuel tank of Royal Enfield bikes are designed in 3D lux technology in the Indian market.

(Source: CRISIL Report)

Decal/graphic stickers

Decal stickers are printed on vinyl films for decorative purposes on automobiles, particularly two-wheelers in India. Within two-wheelers, economy and executive segment motorcycles and mostly basic scooters produced in India have decal finishes. (*Source: CRISIL Report*)





Manufacturers find decal stickers a cost-effective way to decorate and distinguish seemingly similar two-wheeler models. Particularly, in premium motorcycles, OEMs have greater flexibility to deploy suitably designed moulded plastic components as decorative elements along with decals, whereas OEMs use decals as a cost-effective option to decorate affordable segment two-wheelers passenger vehicles and other automobile vehicle segments such as tractors, commercial vehicles. OEMs also use graphic stickers for branding purpose, which generally include technology branding. (Source: CRISIL Report)

Decals can be used on various parts of motorcycles such as fuel tank, side panel, rear panel, engine cover, fairing, fender, tyres, etc. Along with enhancing the visual appeal, decals provide desired durability, abrasive resistance, ultra violet (UV) resistance, adhesive strength to withstand extreme weather conditions in automobile applications. Vehicle OEMs experiment using colours, textures and thicknesses to get desired visual and performance characteristics. (Source: CRISIL Report)

IMD/IML parts







IMD/IML is a process for decorating or labelling injection moulded plastic parts or components during the plastic injection moulding cycle. IMD/IML techniques allow for the integration of decoration/labelling activities in the plastic injection moulding process. IMD/IML processes produce high quality and visually appealing parts. These processes offer more durable and long-lasting decorations compared to traditional moulding and decorating techniques, such as painted/ printed injection moulded parts. (Source: CRISIL Report)

In the IML process, a plastic film is printed with decorative pattern, formed, cut to size and then inserted in the injection moulding tool. During the injection moulding process, the film becomes an integral part of the injection moulding plastic,

giving it a decorative look. While, in the IMD process, the printed pattern on the roller gets transferred on the injection moulded plastic. Unlike in IML, in IMD, the film does not become an integral part of moulded plastic. IMD is generally preferred where large volumes of flat decorated parts are to be made. (Source: CRISIL Report)

As offering differentiated user experience is gaining prominence in automobile and consumer durable applications, OEMs are exploring innovative and better ways of decorating plastic parts in their products. For instance, car manufacturers are deploying dual tone finishes, wood or other special finishes in the vehicle in dashboards, door trims or centre consoles. These special finishes are manufactured using IMD/IML processes. Similarly, in refrigerators and washing machines manufacturers are exploring IMD/IML parts to give better visual appeal to their products. Use of IMD/IML is expected to increase as it is a superior technology to other traditional aesthetic products. (Source: CRISIL Report)

Optical plastics

Optical plastics are high-quality plastic parts that allow a display to be clearly visible without any distortion and also used to provide mechanical protection to thin-film transistor ("TFT") screen without impacting the visibility of underlying display device. Optical plastics are typically made of acrylics/polycarbonate material, providing desired mechanical strength, along with optical parameters covering transmission, haze and in high end applications, require anti-reflective, anti-glare, anti-finger print properties. Optical plastics come in varying sizes, depending on varied applications in two-wheelers and passenger vehicles. Currently, OEMs are deploying 6 to 12 inch sized TFT screens across models. Demand for optical plastics are rising driven by following factors:

- Advancement in technology: Improved data connectivity with the
 proliferation of 4G technology, increased consumer exposure to
 smartphone technology, and rising customer expectations for
 convenience and seamlessness in the vehicle accessibility of smartphone
 applications is driving growth of in-vehicle infotainment in passenger
 vehicles.
- Passenger vehicles

 Two wheelers
- Wider coverage: Modern infotainment systems allow managing and playing audio content, utilising navigation for driving, hands free call answering, parking assist, social networking, etc. OEMs are increasingly deploying TFT screens in vehicles, providing a convenient user interface for customers.
- Need for bigger display screens: Further, not only passenger car models with infotainment screens are increasing in India, but screen sizes are also proliferating, in line with global trends. Most of the popular models are offering 7 to 10 inch infotainment screens in India across different models. As OEMs are keen on integrating functions, screen sizes are expected to increase further, such as air-conditioning and climate control, seat adjustment and seat heating/cooling, within the same infotainment cluster. Globally, OEMs are keen on deploying 15 inch screens. Demand for optical plastics is slated to increase, driven by a rise in the penetration of the touch-based infotainment system and greater OEM preference for larger screen.

(Source: CRISIL Report)

Chrome-plated parts

These are injection moulded parts coated with chrome to make the product visually more appealing. The usage of chrome parts has been increasing rapidly, especially in passenger vehicles, as OEMs are trying to distinguish models and variant by creating visual appeal with such parts. Several parts on the exterior and the interior of the passenger can be chrome-plated. On exterior, vehicle parts, such as bumper inserts, tailgate garnishes, door handles, finger guard, mirror covers, headlight cover, fog lamp cover,



tail light covers, chrome windows, front grille, tailgate etc., can be chrome-plated. Similarly, in-vehicle interiors, inner-door handles, HVAC, gear, infotainment areas can be decorated with chrome-plated components. Customers are also spending incrementally on chrome-plated accessories to decorate their cars beyond standard model configurations offered by OEMs. Recognising this trend, OEMs are likely to increase the usage of chrome-plated component content. In addition to passenger vehicles, chrome-plated parts are also finding applications in two-wheelers and consumer durables, such as refrigerators and washing machines. Chrome plated parts are being used in door handles of refrigerators and front load washing machine rings and embellishments for interior trays and racks currently. (Source: CRISIL Report)

Appliques/automobile dials

The instrument clusters in automobiles is the key source of vehicle information for drivers and immensely adds to the visual appeal of the overall product. These dials have a cluster of gauges, fuel level indicators, engine RPM, speedometers, engine temperature, safety warnings, trip configuration, driving efficiency indicators, etc. This information is critical for drivers and needs to be structured clearly, allowing high readability. Instrument clusters are designed as: (a) fully analogue; (b) fully digital; and (c) hybrid (digital and analogue). (Source: CRISIL Report)





Two wheeler

Passenger vehicle

Automobile dials find usage only in analogue or hybrid instrument clusters. Automotive dials are designed as high-quality functional, aesthetic plastic plates. Automotive dials are polyester or polycarbonate plates with printed graphics. (Source: CRISIL Report)

These dials are available in following configuration in varied shapes and sizes, as per model requirements: (a) two-dimensions (2D) printed; and (b) three-dimensions (3D) printed. (Source: CRISIL Report)

High-quality and precise markings and tell tales requiring use of inks that do not fade over time are key requirements of automobile dials. Compared to 2D dials, 3D dials are manufactured using complex printing techniques along with high pressure thermo forming on plastics materials, such as polycarbonate involving printing of graphics in several passes through the printing machine. Therefore, realisation for an automobile dial manufacturer is greater in 3D dials compared with 2D. OEMs are increasingly preferring 3D dials over 2D, led by enhanced graphical image quality and higher resolution. (Source: CRISIL Report)

Automobile dials find applications in the entire automobile spectrum, including two-wheelers, three-wheelers, passenger vehicles, commercial vehicles, tractors and farm equipment and construction equipment. (Source: CRISIL Report)

2D dials find applications primarily in two-wheelers, three-wheelers and commercial vehicle models in India. While only select passenger vehicle models currently deploy 3D dials, usage of 3D dials is expected to increase in the future. (Source: CRISIL Report)

Usage trends

Passenger vehicles

- In Indian market global players such as Hyundai, Kia Motors and M&M have switched to 3D dials from 2D dials in a select model. 3D dials are being deployed across popular models such as i20, i10 Neos, Venue, Creta, Santro, Seltos, Sonet and Scorpio to name a few.
- Moreover, globally 3D dials are expected to migrate towards digital instrument clusters, driven by the integration of digitised components in vehicles. Digital clusters offer the capability to customise display contents, aiding better interactivity with the user
- In India, although penetration of 3D dials is much lower currently; enhanced customer demand, better user experience and price affordability of components with pick up in local manufacturing of 3D dials is likely to drive penetration 3D dials in future.
- Few models have hybrid instrument clusters consisting of both analogue (3D dials) and digital displays. Whereas, ultra-premium segment vehicles, high-end variants of affordable models such as KWID have started featuring fully digital instrument clusters.
- In future, the instrument cluster and infotainment will be merged, offering a more premium product with a wider range of embedded functionality.

(Source: CRISIL Report)

• Two-wheelers

Key models in executive, premium two-wheeler motorcycles and scooters produced in India already deploy hybrid instrument clusters, whereas electric two-wheelers feature fully digital instrument clusters. Popular two wheeler models such as Hero Passion Pro, Bajaj Pulsar 125, Hero Glamour, Activa 125 already have hybrid instrument clusters. Whereas electric two wheelers such as Ather 450X, TVS iQube, Bajaj Chetak have fully digital instrument clusters. (Source: CRISIL Report)

Although fully digital instrument clusters which use IMD/optical plastics are likely to replace analogue instrument clusters which use printed automobile dials; the shift is expected to be gradual and happen only over the mid- to long-term horizon. (Source: CRISIL Report)

Overlays

Overlays are simple and effective solutions for designing aesthetically appealing and durable human-machine interface (HMI). (Source: CRISIL Report)





Traditional overlay

Capacitive overlay

Overlays find a wide range of applications in consumer durables, consumer electronics, medical devices, industrial control panels, etc.

Overlays are laid on control panels having printed circuit boards with buttons. Overlays are designed as tactile or capacitive overlays. (Source: CRISIL Report)

Tactile overlays: When the user presses specific areas on overlays, underlying buttons on printed circuit board assembly ("PCBA") get pressed and specific functions are triggered in the device/equipment. (Source: CRISIL Report)

Alternately, the newer generation of consumer durables feature a capacitive touch screen. Such screens allow users to select functions with a finger touch. In tactile touch applications, overlays are designed as printed sheets made of polyvinyl chloride, polyester, polycarbonate, which are then assembled on PCBA. Capacitive overlays are made of plastic materials, such as polyvinyl chloride, polyester, polycarbonate or tempered glass. Capacitive overlays are gaining preference among consumer durables manufacturers due to their technological and aesthetic superiority to tactile overlays. Overlay manufacturers make higher realisation in capacitive overlays compared with tactile overlays. Similarly specialised overlays called food grade overlays find application in the interior of the refrigerator. A food grade overlay make use of non-toxic or food compatible plastics such as PET (polyethylene terephthalate), inks and adhesives for manufacturing of these overlays. Food grade overlays are preferred in applications where overlays are likely to come in close contact with food substances. (Source: CRISIL Report)

Overlays are preferred for their ruggedness and decorative flexibilities. Overlays offer resistance to low impact, spills, moisture, weathering and UV, abrasions and chemical washing. (Source: CRISIL Report)

With advances in technology, these applications are likely to migrate to even more specialised technologies, such as printed electronics or IME. Printed electronics are electrical components and devices produced by several printing processes. In printed electronics, electrically conducive inks replace PCBs in low current applications. Due to their superior aesthetic attributes, IME usage is likely to gain traction in consumer durables as well as automobiles. (Source: CRISIL Report)

Demand review and outlook for specific decorative aesthetic components

Many of these other applications are high volume demand generators. Below table depicts volume demand for some these products in India.

Equipment name	Average Annual demand in India (Fiscal 2018 to 2020) (in million units)
Ceiling fans	61
Mixers and grinders	12-13
Water purifiers	2.2-2.3
Air purifiers	0.2-0.3
Water heaters	3.5-4.0
Microwave ovens/ OTG	1.2-1.4
Vacuum cleaners	0.4-0.45
Video game console	0.07-0.09
Digital blood pressure monitors (for self-monitoring)	1-1.2
Digital thermometers	2.7-3
Power banks	30-35

Source: CRISIL Research estimates.

Review of decorative aesthetic components demand

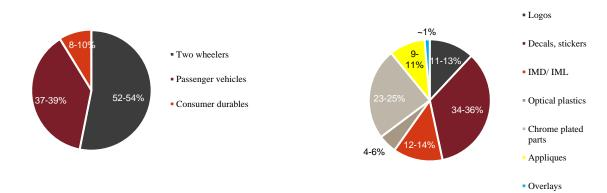
CRISIL Research estimates the size of the decorative aesthetic market in India catering to OEMs at approximately ₹19.9 billion in Fiscal 2021. The demand for decorative aesthetics was approximately ₹22.6 billion in Fiscal 2020. The decorative aesthetics

demand in Fiscal 2021 declined due to a drop in underlying demand from two wheeler, passenger vehicle and large consumer durables industry. The domestic production for two-wheelers, passenger vehicles and large consumer durables declined by approximately 13.00%, approximately 10.00% and approximately 19.00%, respectively, in Fiscal 2021 due to the pandemic. (Source: CRISIL Report)

Two-wheelers alone accounted for approximately 52.00% to 54.00% of decorative aesthetic market demand in Fiscal 2021, while passenger vehicles and consumer durables formed approximately 37.00% to 39.00% and approximately 8.00% to 10.00%, respectively. (Source: CRISIL Report)

Break-down of decorative aesthetic demand by application segment, Fiscal 2021: approximately ₹19.9 billion

Break-down of decorative aesthetic demand by aesthetic components, Fiscal 2021: approximately ₹19.9 billion



Note: The decorative aesthetics demand of $\[\]$ 19.9 billion only includes demand for aesthetics from two wheeler, passenger vehicles, large consumer durables (refrigerators, washing machine, air conditioners and TVs); demand for aesthetics in other applications will be over and above $\[\]$ 19.9 billion Source: SIAM and CRISIL Research

The demand for decorative aesthetic in Fiscal 2021 was led by decals, stickers and aluminum badges (forming approximately 34.00% to 36.00% of demand), followed by chrome-plated parts (approximately 23.00% to 25.00%), IMD/IML (12.00% to 14.00%) and appliques (9.00% to 11.00%). (Source: CRISIL Report)

Decorative aesthetics opportunity in global passenger vehicle industry

CRISIL Research estimates opportunity for decorative aesthetics across major passenger vehicle markets such as US and EU (26 countries in the EU, European Free Trade Association and United Kingdom) at USD 2.7 billion in calendar year 2019. The future global demand for aesthetics will be driven by rising vehicle sales and incremental premiumization opportunities in vehicle aesthetics. US and EU together accounted for 32.00% of global passenger car sales in calendar year 2019. (Source: CRISIL Report)

Top 10 global passenger vehicle markets sales excluding India in calendar year 2019



Source: OICA

Demand outlook for decorative aesthetic components

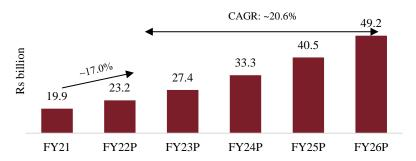
The aesthetics component industry in India generated ₹19.9 billion in revenue in Fiscal 2021 and the industry is projected to grow at a CAGR of approximately 20.00% to reach approximately ₹49.2 billion by Fiscal 2026. The demand for aesthetic components is expected to grow by approximately 17.00% in Fiscal 2022, as the demand and production of two-wheelers, passenger vehicles and consumer durables recover from the pandemic shock. (Source: CRISIL Report)

Global aesthetic component industry in US and EU (inclusive of UK) generated USD 2.7 billion in calendar year 2019 from passenger vehicle segment. Global aesthetic component industry growth is expected to be driven by growing premiumization and rise in adoption of electric vehicles over next five years. (Source: CRISIL Report)

Automotive sales and production are cyclical and are sensitive to changes in general economic conditions and other factors beyond the control of automobile OEM or component suppliers such as consumer demand, consumer confidence, inflation,

employment and disposable income levels, credit availability, interest rate levels, demographic trends, technological changes, increasing environmental, health and safety regulations, changes in government policies, political instability, fuel prices, product mix shifts favoring other types of vehicles, disruptions in the automotive supply chain, labor relations and general industry conditions, any of which may negatively affect the demand for vehicles and, as a result, products and services. (Source: CRISIL Report)

Decorative aesthetic market in India (₹ billion)



Note: P - projected Source: SIAM, CRISIL Research

Two-wheelers and passenger vehicles will continue to dominate the demand accounting for approximately 45 to 47.00% of the decorative aesthetic market each in Fiscal 2026 whereas consumer durables will contribute approximately 8.00% to 9.00% to the overall demand. Demand for decorative aesthetics is expected to grow fastest in passenger vehicles at a CAGR of approximately 25.00%, followed by a CAGR of 19.00% and 16.00% in consumer durables and two-wheelers respectively during Fiscals 2021 to 2026 period. (Source: CRISIL Report)

Break-down of decorative aesthetic demand by application segment, Fiscal 2026P: approximately ₹49.2 billion

Break-down of decorative aesthetic demand by aesthetic components, Fiscal 2026P: approximately ₹49.2 billion



Note: P - projected

Source: SIAM and CRISIL Research

Aesthetic products	Aesthetic market CAGR (Fiscal 2021 to 2026)
Logos	19.00%
Decals, stickers	13.00%
IMD/ IML	32.00%
Optical plastics	31.00%
Chrome plated parts	23.00%
Appliques (two-wheelers and passenger vehicles)/ appliques (passenger vehicles)	6.00%/14.00%
Overlays	17.00%
Total	20.00%

The demand for decorative aesthetic in Fiscal 2026 will be led by decals, stickers and aluminum badges accounting for approximately 25.00% to 27.00%, followed by IMD/IML (approximately 20.00% to 22.00%), chrome-plated parts (26.00% to 28%) and optical plastics (7.00% to 9.00%). IMD/IML and optical plastic are expected to be the fastest growing aesthetic component categories with market share gain in overall aesthetic demand over the stipulated period. (Source: CRISIL Report)

Key trends and growth drivers

Superior demand for decorative aesthetics will be driven by the following factors:

Growth in the underlying application segments

India is one of the fastest growing market for passenger vehicles and consumer durables in the world. CRISIL Research projects two-wheelers and passenger vehicle production to grow at a CAGR of 10.00% to 12.00% each, over Fiscals 2021 to 2026. Even the demand for consumer durables is expected to grow at a 10.00% to 12.00% CAGR over the same period. India is one of the fastest-growing markets in the world for passenger vehicle, two-wheeler and consumer durables. Demand for passenger vehicles is expected to be aided by low current penetration, rising disposable income, increment and improvement in road connectivity. Whereas demand for two-wheelers is also expected to be aided by rising disposable income, increment and improvement in road connectivity. Production of passenger vehicles and two-wheelers will be aided by the emergence of India as an export hub to developed as well as developing economies. Whereas, the demand for consumer durables will be driven by low current penetration, especially in case of room ACs, washing machines, rising disposable income and improvement in the standard of living, rising urbanisation and nuclearisation of families. (Source: CRISIL Report)

In addition, India has emerged has manufacturing hub for key global OEMs which are increasingly considering to cater to their global customer base with passenger vehicles manufactured in India. Indian passenger vehicle exports which accounted for approximately 13.00% of domestic passenger vehicle production in Fiscal 2021, are projected to grow at a CAGR of 11.00% to 13.00% between Fiscals 2021 and 2026. Similarly, aesthetic product suppliers are expected to gain from export potential of other automobile segments such as two wheelers, three wheelers, tractors, and commercial vehicle as well as consumer appliances in future. (Source: CRISIL Report)

Shift towards premium products/variants

Consumers are increasingly preferring premium, aesthetically superior and technology savvy products, driven by rising disposable income and exposure to developed markets. Consumers are emotionally attached with discretionary products, such as passenger vehicles, two-wheelers, where such products often symbolize their lifestyle. Therefore, consumers are increasingly willing to pay for aesthetically superior and differentiated products. Consumer preference is shifting towards bigger cars. Demand for small cars have declined from approximately 63.00% in 2015 to approximately 53.00% in 2021. In addition, the demand for mid and top variants of passenger vehicle models has seen a gradual increase over years. CRISIL Research further expects the contribution of mid plus top variant to increase 5.00% to 10.00% in the small car segment, followed by 15.00% in the large car and UV segment by 2026. Notably, manufacturers of automobiles and consumer durables are not only trying to add features but also trying to increase the aesthetic value of their products. (Source: CRISIL Report)

Increasing penetration of superior aesthetic products across product categories

The value content of the decorative aesthetic across the applications with increasing penetration and intensity of superior aesthetics across two wheelers, passenger vehicles and consumer durables. For instance, the penetration of optical plastics, chrome-plated parts, IML/IMD parts is currently limited to specific variants across select models across passenger vehicles. (Source: CRISIL Report)

Below are a few examples of increasing penetration and rising intensity.

- Optical plastics: Currently penetration of touch based navigation system is limited in India. Only premium models or higher variants of certain models feature touch navigation system. For instance in Swift only ZXi and ZXi+ variants feature a 7 inch touch screen, whereas LXi and VXi have traditional audio interface. In the near future, OEMs are likely to make touch screens as a standard offering across majority models in mid and top variants with improvement in technology, internet connectivity and increasing customer preference for such features. With increasing penetration of touch based navigation systems, demand for optical plastics will get a proportionate demand fillip. The increasing penetration of optical plastics will therefore provide boost to revenues of aesthetic product manufacturers.
- Chrome plated parts: Over the last few years customers have shown a keen interest in decorating their vehicles with accessories bought from car dealers or aftermarket part dealers. Among these, chrome plated accessories such as door handles, mirrors, head light covers, front grill, fog lamp covers etc. are popular among customers. Vehicle manufacturers have also understood this behavior or preference and accordingly have started including these chrome plated accessories as standard fitment in certain model variants. The intensity of chrome plated accessories has gone up from mere inclusion of chrome plated inner door handles to front grill, trunk lid liner, head light/ tail light cover, outer door handles etc. over the years. The trend of increasing chrome plated part intensity in an OEM manufactured vehicle is likely to continue. As a result demand for chrome plated parts from OEMs is likely to grow rapidly in future. Molded gear knobs trims in Ford Eco Sport in vehicles sold in 2015 have been replaced with chrome plated gear knobs in vehicles sold in 2021. Even in consumer durables such as refrigerators and washing machines OEMs have started incorporating chrome plated parts such as door handles in case of refrigerators and door rings in case of washing machines as decorative components.

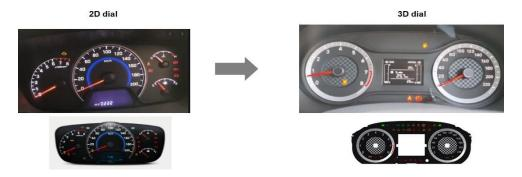
(Source: CRISIL Report)

Technology shift towards higher costing newer aesthetic products

Advancement in technology is resulting in use of newer and higher value aesthetic components in end industries and consequently increased realizations for aesthetic product manufacturers. Technologically superior aesthetic products are also gaining preference among vehicle or equipment manufacturers as it is not only helping them differentiate their product offerings from their competition but also create freshness in their offering. Even customers are showing appreciation for these aesthetically enhanced products. (Source: CRISIL Report)

Below are a few examples of impact of advancement in technology on decorative aesthetics market opportunity

• Shift from 2D to 3D appliques/dials: 3D dials are visually and aesthetically superior dials. These are incrementally being deployed by passenger vehicles manufacturers even in India. An aesthetic component manufacturer typically makes 2 to 3x realisation per unit of 3D dial compared to a unit of 2D dial. Following are a few examples of such a technological shift.




- Hyundai i10 Neos in 2021 features a speedometer with a 3D dial whereas older generation of Hyundai i10 had speedometers with 2D dials.
- Shift from analogue to analogue- digital appliques/ dials: Popular two wheeler models such as Hero Passion Pro, Bajaj Pulsar 125, Hero Glamour offer analogue- digital dials which cost around 6 to 8x times of pure analogue dial. Following are a few examples of such a technological shift.
 - Top variant of Suzuki Access in 2021 comes with fully digital speedometer which make use of optical plastics. In past even the top variant Suzuki Access featured an analogue speedometer where 2D dials were used.



- Top variants of TVS Jupiter and Honda Activa 125 have shifted to digital+ analogue speedometer. Models sold for instance in Fiscal 2015 had only 2-D dials.
- Shift from analogue to touch based navigation system in cars: Shift from analogue to touch based navigation technology has created a new opportunity for deployment of aesthetic products such as optical plastics. Depending upon vehicle segments, different sizes of screens are being deployed in vehicles. For instance, compared to a 7 inch screen in Swift, Creta features an 8 or 10 inch touch screen depending upon variant. OEMs are launching model facelifts with larger screen sizes compared to older versions. Therefore in addition to increasing penetration of optical plastics, demand for optical plastic is getting additional fillip due to increasing sizes of touch screens. An aesthetic component manufacturer makes around ₹350 to ₹500 per optical screen in a passenger vehicle depending upon size of the screen. Following are a few examples of such a technological shift. Optical plastics have opened altogether a new business opportunity for aesthetic product manufacturers. In vehicles with TFT displays with no touch option there is no aesthetic component supply opportunity.

TFT Display with no touch option

TFT Display with touch option (Optical plastics)



- In Fiscal 2015 even the top variant of Swift featured traditional infotainment system; in Fiscal 2021 ZX, ZXi variants of Swift feature 10.78 cm touchscreen infotainment system.
- Even in case of Hyundai i10 Grand, models sold in Fiscal 2017 featured traditional infotainment system; whereas in Fiscal 2021 Sportz, Turbo and Asta variants have 20.25 cm touchscreen infotainment system.
- Shift from chrome plated logos to 3D lux logos: Aesthetic superiority of 3D lux logos is driving global OEMs to shift from chrome plated logos to 3D-lux logo. An aesthetic component manufacturer makes 12.00% to 15.00% more realisation in case of a 3D-lux logo compared to chrome plated logo. Following are a few examples of such a technological shift.
 - For Shine motorcycle Honda Motorcycles has shifted from chrome plated logo to a 3D lux logo over the years.
- Shift from plain moulded components to IML/IMD components: Passenger vehicle OEMs are deploying IML/IMD dashboards to offer rich feel to their products. Customers are also finding vehicle interiors of such products to be more appealing as the parts have attractive, finer and softer finish. The penetration of IML/IMD dashboards are expected to increase especially in higher variants of models. IML/IMD dashboards cost around 1.5 to 1.6x times of non- IML/IMD dashboard per vehicle depending on vehicle category. Similar trend is visible in consumer durables where manufacturers are shifting to IML/IMD based components over traditional moulded components for better aesthetics. Following are a few examples of such a technological shift.
 - Dashboard trims in Ertiga and Ciaz in higher variants have been converted to IML designs from moldings in last three to four years.
 - Plastic moulded badges in wheels are shifting towards chrome plated and IML designed badges across OEMs such Toyota, VW and Tata Motors.
 - New generation Whirlpool double door refrigerators have started featuring IML decorated parts for superior aesthetic appeal. Such components were not existent in past models.
- Shift from traditional overlays to capacitive touch overlays: Consumers are increasingly showing preference touch interfaces over traditional interfaces due to better convenience and usage experience. Appliance manufacturers are therefore gradually shifting to capacitive overlays in fully automatic washing machines. Decorative aesthetic manufacturer makes 1.8 to 2x realisation in capacitive overlays compared to traditional overlays



Traditional overlay

Capacitive overlay

Certain technological developments such as the emergence of heads-up display (HUD) are however likely to impact the demand for decorative aesthetic products, such as appliques, in a longer run. However, considering cost and nascence of technology, HUD is unlikely to have any impact on demand for appliques over the next 5-10 years.

- Decorative aesthetics in the electric vehicles: Rising EV adoption is likely to benefit decorative aesthetic industry in terms of higher realizations on account of propensity for high value aesthetic component incorporation in EVs compared to internal combustion vehicles.
 - Electric vehicle adoption is likely to pick over Fiscal 2021 to Fiscal 2026 driven by following factors such as: (a) growing awareness levels and concern regarding environmental issue; (b) improvement in charging infrastructure;

(c) reduction battery prices and resultant improve total cost of ownership parity of electric vehicle; and (d) entry of main stream vehicle manufacturers and availability of wider product choices to customers.

Electric vehicle penetration outlook (penetration is expressed as number of electric vehicles sold as a % of total two wheelers or passenger vehicles sold in domestic market)

Vehicle category	EV penetration				
	Fiscal 2021	Fiscal 2026			
Two wheelers	Approximately 1.00% Approximately 8.00%				
Passenger vehicles	Approximately 0.20%	Approximately 4.00%			

Source: CRISIL Research

- Decorative aesthetics a powertrain technology agnostic industry

Increasing adoption of electric vehicles or cleaner fuels (CNG, Hybrid, LNG) or increasing stringency in emission norms (for example, shift from BS-IV to BS-VI norms) does not have any adverse impact on decorative aesthetic demand across two wheeler or passenger vehicle applications.

- EV vehicles more evolved in terms of technological adoption compared to ICE vehicles

Global references indicate that EV models typically have better technology and aesthetic design compared to internal combustion engine based vehicles. For instance, EV typically have more connected features, larger and more number of screens compared to ICE vehicles. In India, Tata Nexon EV uses 3D-lux logos as opposed to a chrome plated logo used in Nexon ICE vehicles. Therefore rising EV adoption is likely to benefit decorative aesthetic industry due to adoption of advanced technology.

• Faster than underlying industry growth: As Indian market is currently under penetrated with respect to aesthetic content in the products in comparison to global counterparts across automobiles and consumer durables, growth of decorative aesthetics market in value terms is expected to surpass volume growth in demand for two wheeler, passenger vehicle and consumer durables over Fiscal 2021-26 period. Therefore while demand from two wheeler, passenger vehicle and consumer durable applications is expected to grow at CAGR of 10.00% to 12.00% each in volume terms over Fiscal 2020 to 2026 period, demand for aesthetics is expected to grow 1.6 to 1.8x, that is at a CAGR of approximately 20.00% over the same period. Any decorative aesthetic player having a manufacturing presence in India, therefore stands to benefit by robust underlying demand growth and increasing aesthetic value content across these application segments.

(Source: CRISIL Report)

Competitive scenario

Suppliers of decorative aesthetic are expected to deliver high precision aesthetic products adhering to high quality control norms set by the OEMs managing requirements of higher number of stock keeping units (SKUs). Aesthetics being key focus area for consumers as well as OEMs, decorative aesthetic product suppliers are also expected to partner with OEMs and contribute towards bringing timely innovations in the field of aesthetics. As a result supplier on boarding process in automobile and consumer durable industry is often stringent and time consuming. These factors result into high barriers for entry of new suppliers to OEMs. Certain segments within the aesthetics industry, particularly decals, graphics and logos, are highly commoditized and have low barriers to entry or exit, leading to a market with a very high degree of fragmentation. (Source: CRISIL Report)

Product portfolio coverage and application segment coverage of key players

Company				Decorativ	e aesth	etic product co	verage				Ap	plicat	ion
		Traditional aesthetic products					Advance technology products			ducts	segment		
												vera	
Particulars	Logos	Decals	Stickers,	Chrome	2D	Traditional	3D	Capacitive	IML/	- I	2W	PV	CD
			aluminium	plated	Dials	Overlays	Dials	Overlays	IMD	plastics			
			badges	parts									
Classic	✓	✓			✓	✓	✓	✓			✓	✓	✓
Stripes													
Private													
Limited													
Galva Deco	✓			✓							✓	✓	
Parts Private													
Limited													
Kongovi	✓			✓								✓	
Private													
Limited													

Company				Decorativ	e aesthe	etic product co	verage				Ap	plicat	ion
		Traditional aesthetic products			Advance technology products			ducts	segment coverage				
Particulars	Logos	Decals	Stickers, aluminium badges	Chrome plated parts	2D Dials	Traditional Overlays	3D Dials	Capacitive Overlays	IML/ IMD	Optical plastics	2W	PV	CD
Monochem Graphics Private Limited	✓	√	√		✓	√	*	*			✓	✓	✓
Polyplastics Industries India Private Limited	*			√							√	√	
Pragati Industries Limited	√			√							✓	✓	
PRS Permacel Private Limited		✓	√								✓	\	
Our Company	√	√	√	√	√	√	√	✓	~	✓	√	√	√
Unique Labels Private Limited			√		√		*	*	√		✓	√	

Note: 2W (Two-wheelers), PV (Passenger vehicles) and CD (Consumer durables)

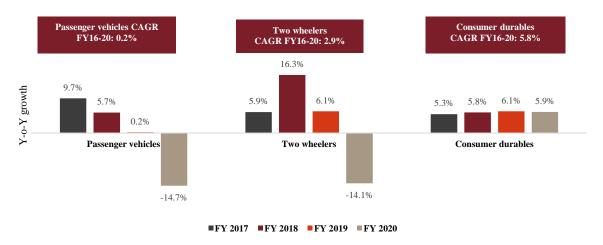
Source: Company websites

The Indian decorative aesthetics suppliers cater to leading automotive original equipment manufacturers such as Maruti Suzuki, Hyundai, Tata, Mahindra, Hero Motocorp, Honda Motorcycles, Ashok Leyland etc. In addition, decorative aesthetics suppliers also supply to global independent Tier-1 automotive component suppliers such as Marelli, Visteon, Continental, Pricol, Mindarika, Jay Ushin and Brembo. The industry also serves aesthetic requirements of consumer appliances companies such as Whirlpool, Electrolux, Panasonic, Samsung, LG, Godrej, Carrier, Voltas and Faber. (Source: CRISIL Report)

The Indian decorative aesthetics industry comprises of few players with diversified product portfolio having presence across most of the OEMs however there are several other enterprises which are into manufacturing of one/limited range of decorative aesthetics and are direct suppliers to OEM/ tier I component manufacturers suggesting the fragmented nature of business. (Source: CRISIL Report)

Polyplastics Industries India Private Limited, Classic Stripes Private Limited and our Company are the top three players in terms of revenue. Our Company is one of the leading decorative aesthetics supplier with widest product coverage across decorative aesthetics pertaining to major vehicle segments; namely, two-wheelers, passenger vehicles and consumer durables. (Source: CRISIL Report)

Growth across application segments in India



Note: Figures represent year-on-year production growth for passenger vehicles, two wheelers; year-on-year domestic sales growth for consumer durables Source: SIAM and CRISIL Research

^{*} Monochem Graphics Private Limited and Unique labels Private Limited offer dials and overlays however their websites do not clearly specify if these companies also offer 3D dials and capacitive overlays in specific

Summary financial indicators for key aesthetics industry players

Companies/Particulars	Operating income		Exports	Operating EBITDA margin	PAT margin	ROCE	ROE	Gearing ratio
	Fiscal 2020	CAGR Fiscal 2014-2020			Fiscal	2020		
	(₹ million)	(%)	(%)	(%)	(%)	(%)	(%)	(%)
Polyplastics Industries India	4,504.00	13.44	8.00	12.20	4.90	13.30	11.80	0.6
Private Limited								
Classic Stripes Private Limited*	3,588.00	1.50	0.00	28.90	11.80	26.30	19.20	0.5
Our Company	2,155.00	15.11	15.00	31.90	18.00	22.80	16.50	0.0
PRS Permacel Private Limited	1,351.00	8.61	0.00	1.90	(1.50)	2.70	(22.10)	3.6
Monochem Graphics Private	1,080.00	11.05	0.00	24.20	28.00#	17.90	13.20	0.00
Limited								
Galva Deco Parts Private Limited	1,070.00	23.61	0.0	22.70	(3.60)	6.10	(10.00)	2.90
Kongovi Private Limited	969.00	9.80	25.00	17.20	7.00	9.90	12.10	1.00
Average	2,102.43	9.37		19.20	8.80	14.40	6.10	1.20

Note: Financials reclassified as per CRISIL

Operating EBITDA: Indicates operating earnings before interest, taxes, depreciation and amortization which takes into consideration only operating income whereas non-operating income is excluded

Operating EBITDA margin: Operating EBITDA / Operating income

PAT margin: PAT/ Operating income
ROCE: PBIT/average of last two years total debt plus tangible net worth

ROE: PAT/ average of last two years tangible net worth

Gearing ratio: Adjusted total debt/ Adjusted tangible net worth

Source: Company reports, MCA, rating rationales, company websites, CRISIL Research

CAGR for period between Fiscals 2014 to 2020 period

includes non-operating income

OUR BUSINESS

Certain information in the following discussion, including information with respect to our plans and strategies, contains forward-looking statements that involve risks and uncertainties. Please see "Forward-Looking Statements" and "Risk Factors" on pages 22 and 24, respectively, for a discussion of certain factors that may affect our business, results of operations or financial condition. Our actual results may differ materially from those expressed in or implied by these forward-looking statements.

Unless otherwise indicated or the context requires otherwise, the financial information included herein is based on our Restated Financial Information. Our Proforma Condensed Consolidated Financial Information included in this Draft Red Herring Prospectus shows the impact of the Exotech Acquisition on our Company, its financial performance for the year ended March 31, 2021 and financial condition as at March 31, 2021, as if the acquisition had been completed at an earlier date selected in accordance with the SEBI ICDR Regulations. For further information, see "Financial Information" and "Proforma Condensed Consolidated Financial Information" on pages 174 and 270, respectively.

In this Draft Red Herring Prospectus, unless specified otherwise, any reference to the "the Company" or "our Company" refers to S.J.S. Enterprises Limited, on a standalone basis, and a reference to "we", "us" or "our": (1) for any period prior to April 1, 2021 is a reference to our Company on a standalone basis, and (2) for any period after April 1, 2021 is a reference to our Company together with our Subsidiary, on a consolidated basis, reflecting the effects of the Exotech Acquisition. Additionally, please refer to "Definitions and Abbreviations" on page 1 for certain terms used in this section.

The industry related information contained in this section is derived or extracted from the CRISIL Report which has been commissioned, and paid for, by our Company for the purposes of confirming our understanding of the aesthetics industry exclusively in connection with the Offer. Neither we nor the BRLMs nor any other person connected with the Offer has independently verified this information. See "Industry Overview" on page 90 for more information relating to the markets covered by the CRISIL Report and the size of the aesthetics industry. Also see "Risk Factors—46. This Draft Red Herring Prospectus contains information from industry sources including the industry report commissioned from CRISIL. Investors are advised not to place undue reliance on such information." on page 47.

OVERVIEW

Our Company is one of the leading players in the Indian decorative aesthetics industry in terms of revenue in Fiscal 2020 and as at March 31, 2021, offered the widest range of aesthetics products in India, according to the CRISIL Report. We are a "design-to-delivery" aesthetics solutions provider with the ability to design, develop and manufacture a diverse product portfolio for a wide range of customers primarily in the automotive and consumer appliance industries. Our Company supplied over 115 million parts with more than 6,000 SKUs in Fiscal 2021 to around 170 customers in approximately 90 cities across 20 countries. We differentiate ourselves on the basis of the wide range of our product portfolio, quality of our product offerings, our product design and development capabilities and the strength of our relationships with customers located across various industries globally.

In addition to manufacturing aesthetics products that cater to the requirements for two-wheeler, passenger vehicle and consumer appliance industries, we also manufacture a wide range of aesthetics products that cater to the requirements of the commercial vehicles, medical devices, farm equipment and sanitary ware industries. Our product offerings include decals and body graphics, 2D appliques and dials, 3D appliques and dials, 3D lux badges, domes, overlays, aluminium badges, "In-mould" label or decoration parts ("IML/IMD(s)"), lens mask assembly and chrome-plated, printed and painted injection moulded plastic parts. We also offer a variety of accessories for the two-wheelers' and passenger vehicles' aftermarket under our "Transform" brand.

Our key customer base includes:

- well-known automotive original equipment manufacturers ("OEMs") such as Suzuki, Mahindra & Mahindra, John Deere,
 Volkswagen, Honda Motorcycle, Bajaj Auto, Royal Enfield and TVS Motors;
- Tier-1 automotive component suppliers such as Marelli, Visteon and Mindarika;
- well-known consumer durables/appliances manufacturers such as Whirlpool, Panasonic, Samsung, Eureka Forbes, Godrej and Liebherr;
- medical devices manufacturers such as Sensa Core; and
- sanitary ware manufacturers such as Geberit.

We have developed long-standing relationships with several customers. As at March 31, 2021, our Company's relationship with its 10 largest customers in terms of revenue averaged approximately 15 years. We believe that this is attributable to our collaborative design and product development approach and high product quality. We also credit our customer loyalty to our ability to offer "design-to-delivery" aesthetics solutions with the use of sophisticated equipment and application of new techniques.

In Fiscals 2021, 2020 and 2019, sales to OEMs contributed 69.94%, 69.75% and 74.26%, respectively and sales to Tier-1 suppliers contributed 29.70%, 29.88% and 25.60%, respectively, to our Company's revenue from operations in those periods. In Fiscals 2021, 2020 and 2019, sales of products and services to two-wheeler OEMs and Tier-1 suppliers for contributed

58.01%, 61.29% and 69.99% and sales of products and services to passenger vehicle OEMs and Tier-1 suppliers contributed 16.63%, 14.73% and 10.22%, to our Company's revenue from operations, respectively, with a majority of the remaining portion being contributed by sales to consumer appliance manufacturers. Our Subsidiary, Exotech, which we acquired on April 5, 2021, caters to requirements in the two-wheelers, passenger vehicles, consumer durables/appliances, farm equipment and sanitary ware industries for chrome-plated, printed and painted injection moulded plastic parts. The acquisition has enhanced our product suite and customer base and provided us cross-selling opportunities to our existing and future customer base.

According to the CRISIL Report, the demand for aesthetics in India is expected to grow at a CAGR of approximately 20.00% over the Fiscal 2021 to Fiscal 2026 period to reach approximately ₹49.20 billion by Fiscal 2026 and is expected to surpass volume growth in demand for two-wheelers, passenger vehicles and consumer durables over that period. We expect the global aesthetics industry to follow a similar trend. According to the CRISIL Report, the aesthetics products industry is expected to benefit from the increasing use by consumers of premium, aesthetically superior and technologically advanced products, which are characterized by relatively higher pricing and higher growth potential. According to the CRISIL Report, use of technologically advanced and higher value aesthetic products in end industries is contributing to increased realizations for aesthetic product manufacturers. Examples of this trend include use of IML/IMD components in passenger vehicles interiors, 3D appliques instead of 2D appliques in passenger vehicles and hybrid analogue-digital dials instead of analogue dials in two-wheelers.

With significant experience in the aesthetics industry and track record of supplying premium products, we believe that we are well positioned to benefit from these growth trends. We have demonstrated the ability to offer premium products through our design capabilities. For instance, we successfully diversified our product portfolio with IMLs/IMDs, 3D appliques, lens mask assemblies and optical plastics in anticipation of, and to benefit from, these trends.

We manufacture our products from modern manufacturing facilities located in Bengaluru and Pune in India, with the facility in Pune acquired as part of the recent acquisition of our Subsidiary. As at March 31, 2021, the annual production capacity of the Bengaluru and Pune facilities was 208.61 million and 29.50 million products, respectively. In Fiscal 2021, our Company and our Subsidiary produced 91.94 million and 15.60 million products, respectively, resulting in capacity utilization rates of 44.07% and 52.88% respectively, and their revenue from operations during Fiscal 2021 were ₹2,516.16 million and ₹685.26 million, respectively. Our Company incurred capital expenditure in Fiscals 2018 and 2019 for its Bengaluru facility, with advanced equipment and technology systems. As a result, we believe that the annual production capacity at our Bengaluru facility can be increased to 208.61 million products without significant additional capital expenditure.

Our Company has a strong focus on new product development ("NPD"). It has a dedicated NPD team and an in-house styling studio with design, development, engineering and technological capabilities, which enables us to co-design new products with customers in the product development process. We also conceptualize new designs at the design studio in our Company's Bengaluru facility. Our products are subject to stringent quality checks and testing in laboratories at our facilities. We have an established supply chain and a well distributed delivery mechanism. Our Company has implemented systems for ERP and our Subsidiary has implemented automation and centralized control through supervisory control and data acquisition ("SCADA") system.

We have received various awards and recognitions from our customers, including for excellence in supply, quality, performance, delivery and price competitiveness, which is a testimony to the value we offer our customers. Our Company has received awards from Automotive Component Manufacturers Association of India ("ACMA") and recognition from the Quality Circle Forum of India ("QCFI"), an industry body.

K.A. Joseph, our Managing Director and one of our Promoters, has over 34 years of experience in the aesthetics printing business and has been instrumental in the establishment and growth of our business. Sanjay Thapar, our Chief Executive Officer, has over 30 years of experience in the automotive industry and has been associated with our Company since 2015. He has led, and has shaped, our Company's product strategy and international business expansion in recent years. We have a professional management team with extensive experience across various industries and a proven track record of performance. As at March 31, 2021, our Company had 488 permanent employees and our Subsidiary had 100 permanent employees. Our Company also received the "Great Workplace" award in the category of "Small and Mid-Sized Organizations" by Great Place to Work Institute, India in 2020 and 2019. See "History and Certain Corporate Matters—Awards, certifications, accreditations and recognitions received by our Company" on page 147 for further details.

Set out below is a summary of our Company's financial and operational performance, for the periods indicated.

Particulars	Proforma Fiscal 2021	Fiscal 2021	Fiscal 2020	Fiscal 2019
Revenue from operations (₹ million)	3,201.42	2,516.16	2,161.73	2,372.52
FCFF (₹ million)	635.53	456.42	367.37	(73.25)
EBITDA (₹ million)	935.39	797.04	686.09	643.19
EBITDA Margin (%)	29.22	31.68	31.74	27.11
Profit for the year (" PAT ") (₹ million)	519.81	477.65	412.85	376.01
PAT Margin (%)	16.24	18.98	19.10	15.85

Particulars	Proforma Fiscal	Fiscal 2021	Fiscal 2020	Fiscal 2019
	2021			
RoE (%)	16.49	15.15	14.76	15.76
RoCE (%)	26.80	31.63	26.44	28.28
Ratio of EBITDA to net cash flow generated from	-	1.38	1.18	1.80
operating activities				
FCFF to EBITDA ratio (%)	67.94	57.26	53.55	(11.39)
FCFF to PAT ratio (%)	122.26	95.55	88.98	(19.48)

See "Management's Discussion and Analysis of Financial Condition and Result of Operations—Non-GAAP Measures" on page 237 for the definitions and the manner of calculation of FCFF, EBITDA, EBITDA Margin, PAT Margin, RoE and RoCE.

Despite the initial impact of the COVID-19 pandemic that resulted in a slowdown in the automotive and consumer appliance industries, our Company was able to grow its overall business and operations in Fiscal 2021, with its revenue from operations aggregating ₹2,516.16 million, reflecting a year-on-year growth of 16.40%. There has been a second wave of COVID-19 in India which has had a temporary impact on our business and operations, as well as the business and operations of our customers and suppliers. It is difficult for us to predict the impact that the second wave of COVID-19 pandemic will have on us, our customers or suppliers in Fiscal 2022 and future operating periods and we continue to monitor its impact. We, however, believe that our Company will not experience the same effects on its business, operations and financial performance as a result of the second wave of COVID-19 compared to those that it did during the first wave of COVID-19 in the first quarter of Fiscal 2021. The industries that we cater to may also experience comparatively improved business conditions in Fiscal 2022, according to the CRISIL Report. For further details, see "—*Impact of the COVID-19 Pandemic*" on page 138.

COMPETITIVE STRENGTHS

Leading aesthetics solution provider with an extensive suite of premium products in a growing industry

According to the CRISIL Report, our Company is one of the leading decorative aesthetics suppliers with the widest product coverage across decorative aesthetics pertaining to major vehicle segments such as two-wheelers, passenger vehicles and consumer appliances. In addition, we also manufacture a wide range of aesthetics products that cater to the requirements of the commercial vehicles, medical devices, farm equipment and sanitary ware industries. Customers prefer to work with aesthetics suppliers with an established track record and the ability to offer a wide array of products and capabilities.

According to the CRISIL Report, aesthetics products industry in India generated ₹19.90 billion in revenue in Fiscal 2021 and the industry is projected to grow at a CAGR of approximately 20.00% to reach approximately ₹49.20 billion by Fiscal 2026. The global aesthetics products industry is also expected to follow a similar trend. The demand for aesthetics in India in Fiscal 2021 was led by decals, stickers and aluminium badges (approximately 34.00% to 36.00% of demand), followed by chromeplated parts (approximately 23.00% to 25.00%), IMD/IML (12.00% to 14.00%) and appliques (9.00% to 11.00%).

In Fiscal 2021, our Company supplied over 115 million parts with more than 6,000 SKUs in Fiscal 2021 to around 170 customers in approximately 90 cities across 20 countries. Our product offerings include decals and body graphics, 2D appliques and dials, 3D appliques and dials, 3D lux badges, domes, overlays, aluminium badges, IML/IMD, lens mask assembly and chrome-plated, printed and painted injection moulded plastic parts. We also offer a variety of accessories for the two-wheelers' and passenger vehicles' aftermarket under our "Transform" brand. We have developed capabilities to engineer products across multiple substrates (or materials such as plastic and metal), from styling and tooling to injection moulding, lens moulding, highend printing, metal forming and plastic chrome-plating. We believe that the Exotech Acquisition is synergistic to our business and provides us with opportunities to cross-sell our products across a diversified customer base, while expanding into the growing chrome-plated parts business.

According to the CRISIL Report, driven by rising disposable income and exposure to developed markets, consumers increasingly prefer premium, aesthetically superior and technologically advanced products for two-wheelers, passenger vehicles and consumer durables, and are increasingly willing to pay a higher price for such products. Accordingly, manufacturers of automobiles and consumer durables are focusing on improving the overall aesthetics of their products. This has also led to a growing trend towards the use of superior aesthetics products such as optical plastics and chrome-plated parts. Advancement in technology is resulting in use of newer and higher value aesthetic products in end industries, and consequently, increased realizations for aesthetic product manufacturers. In this regard, we have successfully anticipated the shift towards premium aesthetics products and diversified our product portfolio with evolving technology trends.

We have demonstrated the ability to differentiate our offerings and believe that we are well positioned to continue to benefit from the increasing trend of premiumization across the automotive and consumer appliances industries. For instance, we successfully anticipated the shift towards premium aesthetics products and diversified our product portfolio. We began offering IML/IMD, 3D appliques, lens mask assemblies and optical plastics to meet the increasing demand from our customers and have been customizing products for our customers based on their needs.

We supply our products to customers in India as well as outside India (i.e., rest of the world). In Fiscals 2021, 2020 and 2019, 16.05%, 14.89% and 9.82%, respectively, of our Company's revenue from operations were derived from sales to customers outside India (i.e., rest of the world).

Strong manufacturing capabilities supported by an established supply chain and delivery mechanism

We manufacture our aesthetics products from manufacturing facilities located in Bengaluru and Pune in India spread across an area of approximately 235,000 and 68,350 square feet, respectively. As at March 31, 2021, the annual production capacity of our Company's and our Subsidiary's manufacturing facility was 208.61 million and 29.50 million products, respectively and their capacity utilization rates were of 44.07% and 52.88%, respectively, in Fiscal 2021, and their revenue from operations during Fiscal 2021 were ₹2,516.16 million and ₹685.26 million, respectively. Our Company incurred capital expenditure in Fiscals 2018 and 2019 for its Bengaluru facility, and we believe its annual production capacity can be increased to 208.61 million products without significant additional capital expenditure. Also, our Bengaluru facility has additional land to undertake further expansion, if required, to capitalize on the growth of our industry.

Our Company's Bengaluru manufacturing facility is flexible, allowing us to interchange capacity and product mix across various product categories and industries based on customer and operational requirements, enabling us to offer a diverse range of products and services to our customers. This optimizes our machine productivity and operational efficiency and de-risks our business model.

We believe that our focus on adopting new technologies, process improvement and automation has resulted in enhanced productivity and operational efficiency. Our manufacturing facilities are compliant with environment, health and safety management systems and are IATF and ISO certified. Our Bengaluru facility is LEED Gold certified by the U.S. Green Building Council, generates renewable solar energy of approximately 2MW and has an ISO class 7 dust-free clean room which is required for manufacturing certain high-precision products. We seek to continuously update and improve quality in line with the requirements of our customers. Our quality assurance and quality control teams monitor the quality of raw material we procure, our manufacturing processes and the end products we deliver.

Our Company has a sales and marketing team of 35 personnel. We have long-term relationships with our suppliers and equipment vendors. Our products weigh less and are easier to transport. This allows us to centralize our delivery and serve customers from our facilities and warehouses. The strength of our delivery mechanism is demonstrated by our Company's ability to supply our products to around 170 customers in approximately 90 cities across 20 countries, which is supported by seven warehouses located in states of Haryana, Uttarakhand, Maharashtra, Karnataka and Tamil Nadu in India. Our Subsidiary delivers its products to approximately 60 locations in western, southern and central India, and has a warehouse located in Tamil Nadu. We believe that our supply chain, manufacturing capabilities and delivery mechanism enable us to meet just-in-time delivery schedules of our customers, particularly during the critical launch period of a model, and have contributed to the overall growth of our business.

Strong innovation and product design and development capabilities

We offer a customized set of solutions to our customers, including collaborative design and product development, which along with innovation and adoption of new technologies has been important to our business model and growth. Our designers conceptualize and co-develop new designs for our customers at the design studio within our Company's Bengaluru facility which has advanced equipment. We possess in-house design, development and engineering capabilities which, we believe, encourages innovation and improves efficiency in our manufacturing processes.

As at March 31, 2021, our Company had a team of 46 personnel for NPD, representing approximately 9.43% of its total on-roll manpower as at that date. This included a dedicated design and development team of six personnel, which primarily works on the design, development and prototypes of new products and certain product upgrades. Our Subsidiary also has a design department which includes computer-aided-design ("CAD") engineers, program managers and tooling managers to manage any new product lifecycle. We have developed capabilities to engineer products using multiple material substrates (or materials such as plastic and metal) and processes, from injection moulding to metal forming, with support (for analysis, simulation and equipment supply) from dedicated suppliers that adhere to our stringent quality standards.

Our NPD process focuses on quality, cost, development and delivery across various phases, including simulation, validation, launch, stabilization and production. This has allowed us to develop premium products and diversify our product range. For instance, according to the CRISIL Report, our Company is the one of the few aesthetics product manufacturers in India to offer advanced technology products such as capacitive overlays and optical plastics. Over the last few years, our Company has introduced new, premium products, some of which were developed in-house, such as IML/IMDs (which are used in interior panels for vehicles and in consumer appliances), aluminium badges, 3D dials, tactile overlays and lens mask assemblies. Our Subsidiary also has the capability to develop rapid prototypes to support its customers. Our Subsidiary manufactures approximately 50 to 60 injection moulding tools per year to meet the customization requirements of the customers.

Our Company has collaborated with customers from early stages of design and product development to engineering and manufacturing. For example, our Company collaborated with Suzuki to design and develop aesthetics for its Swift, Ertiga and

WagonR passenger vehicle models. Other customers with whom our Company has collaborated on conceptualizing and designing aesthetics include Honda Motorcycle, Royal Enfield, TVS Motors, Eureka Forbes, Bajaj Auto and Whirlpool. We believe that this has also helped us strengthen our product design and development capabilities and become a "design-to-delivery" destination for our customers.

Long-standing customer relationships

Our key customer base includes automotive OEMs, global Tier-1 automotive component suppliers, consumer durables/appliances manufacturers, medical devices manufacturers and sanitary ware manufacturers.

We have developed long-standing relationships with several customers. As at March 31, 2021, our Company's relationship with its 10 largest customers in terms of revenue averaged approximately 15 years. We believe that this is attributable to our collaborative design and product development approach and high product quality. We also credit our customer loyalty to our ability to offer "design-to-delivery" aesthetics solutions with the use of sophisticated equipment and application of new techniques. Our Company also been able to attract new customers and significantly expand its customer base over the last three fiscal years in India and abroad.

We typically enter into a customer relationship for a specific product line, seeking to demonstrate the quality and cost efficiency of our product and services. Thereafter, in order to increase share of our business with customers, we pursue cross-selling opportunities and seek to expand to other product lines and geographic areas with the customer and its related entities.

For example, our Company successfully expanded its offerings to a leading Tier-1 global independent supplier of products for the automotive industry, with whom it established a relationship for the supply of 2D dials in India. Our Company initially began exporting these products to the Portugal branch of the customer. Recently, our Company expanded its product offerings and geographical reach to this customer including in the U.S., Brazil, Mexico, Russia, Slovakia, Thailand, Tunisia and Vietnam. Contribution of sales to this customer to our Company's revenue from operations increased to ₹416.76 million in Fiscal 2021 from ₹122.37 million in Fiscal 2019. In another example, our Company started supplying PU domes to a leading international manufacturer of consumer appliances and expanded its business over the years to become a key supplier of IMLs/IMDs, overlays and aluminium badges to the Indian branch of the manufacturer with a large share of its business in Europe, the Middle East and Africa. Contribution of sales to this customer to our Company's revenue from operations increased to ₹359.97 million in Fiscal 2021 from ₹262.27 million in Fiscal 2019. We have also successfully entered into the U.S. business of this customer.

We meet regularly with our customers to review our performance in a number of other areas such as quality, delivery and cost. We have received several awards from our key customers including Whirlpool, Suzuki, Honda Motorcycle and Samsung, for supplier excellence, quality performance, price competitiveness, support and valuable contribution.

Strong financial position and track record of financial performance

Over the years, the growth of the automotive and consumer appliances industries was impacted by factors such as demonetization in Fiscals 2017 and 2018, the banking and credit issues in Fiscals 2018 and 2019, the transition to Bharat Stage VI emission standard for all categories of vehicles in Fiscals 2019 and 2020. While these factors and the performance of the automotive and consumer appliance industries also impacted our Company's growth trajectory, our Company was able to grow its revenue from operations during these periods. Our Company's EBITDA, EBITDA Margin, RoE and RoCE have remained relatively stable during these periods. Our Company has demonstrated growth that surpassed the average performance on these parameters from other peer companies operating in the Indian aesthetics industry in Fiscal 2020.

According to the CRISIL Report, the domestic production for two-wheelers, passenger vehicles and large consumer durables declined by approximately 13.00%, 10.00% and 19.00%, respectively, in Fiscal 2021 due to the impact of the COVID-19 pandemic. Despite the resultant slowdown in these industries and the temporary effects of COVID-19 on its operations, our Company was able to grow its overall business and operations, with a growth of 16.40% in revenue from operations to ₹2,516.16 million in Fiscal 2021 from ₹2,161.73 million in Fiscal 2020, a 16.17% growth in EBITDA to ₹797.04 million in Fiscal 2021 from ₹686.09 million in Fiscal 2020 and a 15.70% growth in profit for the year to ₹477.65 million in Fiscal 2021 from ₹412.85 million in Fiscal 2020.

See "—Overview" on page 114 for details of our Company's financial performance in Fiscals 2021, 2020 and 2019 and "Industry Overview—Summary financial indicators for key aesthetics industry players" on page 112 for details in relation to average financial performance of the aesthetics industry in Fiscal 2020.

As at March 31, 2021, our Company had a strong balance sheet with total equity of ₹3,152.16 million and low leverage levels, with borrowings (current and non-current) of ₹92.07 million, which only comprised working capital facilities. As at March 31, 2021, the aggregate of our Company's cash and cash equivalents of ₹216.12 million, bank balance other than cash and cash equivalents of ₹159.94 million and investments in mutual funds of ₹814.66 million was ₹1,190.72 million. Our Company's cash flows from operating activities were ₹579.38 million, ₹582.67 million and ₹358.27 million in Fiscals 2021, 2020 and 2019, respectively.

Experienced and qualified management team

We benefit from the experience and industry expertise of our senior management. K.A. Joseph, our Managing Director and one of our Promoters, has been instrumental in the establishment and growth of our business. He has been associated with our Company for the last 34 years. K.A. Joseph oversees our manufacturing operations and has significant experience in the aesthetics industry. Sanjay Thapar, our Chief Executive Officer, has over 30 years of experience in the automotive industry and has been associated with our Company since 2015. He has led, and has shaped, our Company's product strategy and international business expansion in recent years.

We have a professional management team with extensive experience across various industries and a proven track record of performance. This team has been instrumental in the development of our Company's strategy and business. Our Company has a team of professionals across senior and mid-level management, including Amit Kumar Garg, our Company's Chief Financial Officer, R. Raju, our Company's Chief Marketing Officer and Sadashiva Baligar, our Company's Chief Operating Officer. The average experience of our mid-level management is approximately 21.3 years, including in operations, business development, quality assurance, customer relationships, finance and human resource management. Our recently acquired Subsidiary has a team of senior employees with significant experience in industries in India and abroad.

We place emphasis on the strength of our workforce. As at March 31, 2021, our Company and our Subsidiary had 488 and 100 permanent employees, respectively. Our Company also received the "Great Workplace" award in the category of "Small and Mid-Sized Organizations" by Great Place to Work Institute, India in 2020 and 2019.

OUR BUSINESS STRATEGY

Leverage market position to capitalize on favourable industry trends

The Indian aesthetics products industry generated ₹19.90 billion in revenue in Fiscal 2021, according to the CRISIL Report. According to that report, as the Indian market is currently under penetrated with respect to aesthetic content in the products in comparison to global counterparts across automobiles and consumer durables, the growth of the Indian decorative aesthetics market in value terms is expected to surpass volume growth in demand for two-wheeler, passenger vehicle and consumer durables over the Fiscal 2021 to Fiscal 2026 period. Accordingly, while demand in India from two-wheelers, passenger vehicles and consumer durables is expected to grow at a CAGR of 10.00% to 12.00% each in volume terms over the Fiscal 2021 to Fiscal 2026 period, the demand for aesthetics is expected to grow faster, i.e., at a CAGR of approximately 20.00% over the same period to reach approximately ₹49.20 billion by Fiscal 2026 and we expect the global aesthetics industry to follow a similar trend. The demand for aesthetic products is expected to recover and grow by approximately 17.00% in Fiscal 2022, as the demand and production of two-wheelers, passenger vehicles and consumer durables recover from the impact of the COVID-19 pandemic.

According to the CRISIL Report, some of the emerging industry trends include, among others, the use of visually and aesthetically superior 3D appliques instead of 2D appliques in passenger vehicles, use of hybrid analogue-digital dials instead of analogue dials in two-wheelers, use of touch-based navigation systems instead of analogue based navigation systems in passenger vehicles, leading to higher demand for optical plastics, shift from plain moulded components to visually appealing IML/IMDs in passenger vehicles, use of aesthetically superior 3D lux logos/badges instead of chrome-plated logos in two-wheelers and use of capacitive touch overlays instead of traditional overlays in consumer appliances.

Another growth trend in the global aesthetic products industry, according to the CRISIL Report, is expected to be driven by growing premiumization and rise in adoption of electric vehicles ("EVs") over next five years. According to the CRISIL Report, the rising EV adoption is likely to benefit the decorative aesthetic industry in terms of higher realizations on account of propensity for high value aesthetic product incorporation in EVs compared to internal combustion vehicles.

We believe that with our experience in the aesthetics industry and track record of supplying premium products, we are well positioned to take advantage of favourable trends in this industry. We believe that our growth in recent periods is the result of growth in our share of business with our existing customers, gaining new customers, expansion of our product portfolio and geographic expansion of our business, among others. These factors, combined with our favourable market position, enhances our ability to respond to emerging industry trends towards more premium, customized and technologically sophisticated aesthetic products.

We plan to continue to leverage our market leadership and diverse product offerings in order to capitalize on these industry trends and enhance our focus on premium products. We also intend to continue enhancing our operational efficiencies, to increase economies of scale, better absorb our fixed costs, reduce our other operating costs and strengthen our competitive position.

Focus on development and introduction of new technologies and advanced aesthetic products

According to the CRISIL Report, driven by rising disposable income and exposure to developed markets, consumers increasingly prefer the use of premium, aesthetically superior and technologically advanced products, which are characterized

by relatively higher pricing and higher growth potential compared to the traditional aesthetic products and the aesthetic products industry growth is expected to benefit from this growing global trend. In addition, advances in technology is resulting in use of newer and higher value aesthetic products in end industries, which is in turn contributing to increased realizations for aesthetic product manufacturers.

Our design and development skills, engineering capabilities and domain knowledge have enabled us to foray into certain advanced product categories and technologies which often have high entry barriers and few competitors. For example, our Company has, over the last few years, successfully diversified its product offering from traditional aesthetics products such as decals, logos, 2D appliques and domes to advanced products such as 3D lux logos/badges, 3D appliques, lens mask assemblies, optical plastics, "In-mould" electronics ("IME(s)") and IMLs/IMDs. We have also recently started offering products that use chrome-plated, printed and painted injection moulded plastic parts, such as wheel covers, radiator grills and door handles, following the acquisition of our Subsidiary. According to the CRISIL Report, aesthetics such as IML/IMD, chrome-plated parts and optical plastics will constitute approximately 20.00% to 22.00%, 26.00% to 28.00% and 7.00% to 9.00%, respectively, of the market demand for aesthetics by Fiscal 2026.

We intend to develop and introduce IMEs and internet of things (IOTs) enabled solutions which allow integration of electronic chips and circuit boards within a plastic injection moulded part. These are finding increasing use in two-wheelers, passenger vehicles and consumer durables as they are durable and offer resistance to spills, moisture, weather conditions, offer higher aesthetic value and allow assembly of electronic components within a smaller surface area which helps reduce the size of products. For instance, such products also contribute in reduction of the overall weight of vehicles, and find application in EVs. With these new products, we aim to expand our sales to customers including in industries such as consumer durables/appliances and medical devices.

We will continue to enhance our product styling, customization, design and development capabilities. We will continue to leverage and build our capabilities to innovate and develop new products, increase the application of our products across industries to proactively address evolving customer preferences.

Increase our share of business with existing customers and acquire new business

We intend to strengthen our relationships with our existing customers and explore opportunities to grow by expanding the array of our existing products that we supply to our customers and gain new customer contracts by developing products aligned with their needs. We have demonstrated the ability to grow, adapt and integrate our products in response to our customers' needs. Our Company's robust account management processes resulted in an increase in the number of customers with whom it had over ₹100.00 million in yearly annual sales from five in Fiscal 2016 to eight in Fiscal 2021 and, as a result, deepening their relationship with our Company and us becoming an integral part of their supply chain.

We intend to continue focusing on increasing our customer base by marketing our existing products to customers who currently do not purchase our products. Given the shift towards premium and customized products and to respond to the needs of our customers, we will continue to pursue business related to premium and customized products and help in differentiating our offering from our competition. We have also increased our customer base in the past through new products and segments as well as through acquisitions and we see potential to increase our business by pursuing cross-selling opportunities. For example, with the acquisition of our Subsidiary, we have expanded our product offerings and augmented our customer base. We recently secured business for chrome-plated products with a leading consumer appliance manufacturer.

We have focused, and intend to continue to focus, on OEMs specializing in producing and marketing premium passenger vehicles and related Tier-1 suppliers as well as consumer appliance manufacturers. Due to the nature of their products, passenger vehicles and consumer appliances offer more opportunities for integration of aesthetic products such as IML/IMD interior components, instrument clusters, and optical plastics for touch based navigation systems, chrome-plated parts and accessories and capacitive touch overlays.

According to the CRISIL Report, two-wheelers and passenger vehicles will continue to dominate the demand accounting for approximately 45.00% to 47.00% of the decorative aesthetic market each in Fiscal 2026 whereas consumer durables will contribute approximately 8.00% to 9.00% to the overall demand. Demand for decorative aesthetics is expected to grow fastest in passenger vehicles at a CAGR of approximately 25.00%, followed by a CAGR of 19.00% and 16.00% in consumer durables and two-wheelers, respectively. In addition to automotive, consumer durables/appliances, medical devices, farm equipment and sanitary ware industries, which we currently focus on, we also intend to pursue opportunities in other industries such as outdoor equipment and FMCG.

Increase geographical footprint and increase exports

In Fiscals 2021, 2020 and 2019, 16.05%, 14.89% and 9.82%, respectively, of our Company's revenue from operations were derived from the sale of products to customers outside India (i.e., rest of the world). We intend to increase our presence in existing geographies and enter new geographies based on current customer relationships. Over the last three fiscal years, our Company sold its products to around 170 customers in approximately 90 cities across 20 countries, including in North America,

Italy, Russia, Japan, Thailand, South Africa and Poland. We expect our revenues to continue to increase from markets located outside India.

India is well placed to cater to increasing global demand in the automotive sector since it is an established global OEM sourcing base and is also a preferred designing and manufacturing base. Approximately 13.00% of passenger vehicles manufactured in India in Fiscal 2021 were exported, according to the CRISIL Report, and the Indian passenger vehicle exports are projected to grow at a CAGR of 11.00% to 13.00% between Fiscal 2021 and Fiscal 2026. Aesthetic product suppliers are expected to gain from export potential of two-wheelers, three-wheelers, tractors and commercial vehicles as well as consumer appliances in the future.

We believe that there are growth opportunities in certain select international markets, particularly in Europe and North America, and we can benefit from the opportunity offered by global OEMs and Tier-1 suppliers in the automotive industry and the customer appliances industry. We also intend to focus on expanding our penetration in the two-wheeler automotive segment in Asia.

Integrate our Subsidiary and enhance opportunities

Our Company completed the Exotech Acquisition on April 5, 2021 which has enhanced our product portfolio, increased our manufacturing capabilities and increased our customer base.

According to the CRISIL Report, while chrome-plated parts constituted the second largest product segment within the overall aesthetics market in India in Fiscal 2021, it is expected to be the largest product segment within the overall aesthetics market in India in Fiscal 2026. In addition, the trend of increasing chrome-plated part intensity in a vehicle is likely to continue. As a result, demand for chrome-plated parts from OEMs is likely to grow rapidly in future. According to the CRISIL Report, the demand for chrome-plated parts comprised 23.00% to 25.00% of the total demand in India for decorative aesthetics in Fiscal 2021, which is expected to increase to 26.00% to 28.00% of the total demand in India for decorative aesthetics by Fiscal 2026. We expect to leverage our existing capabilities, product offerings and customer base to capitalize on this market opportunity. We have started offering products that use chrome-plated, printed and painted injection moulded plastic parts, such as wheel covers, radiator grills and door handles, following the acquisition of our Subsidiary. We expect that the combination of decorative printing and injection moulding with plastic chrome-plating capabilities will help us provide diversified aesthetic products to customers. The acquisition has also helped reduce the risk of product substitution for us. For example, we would be able to attract and retain customers that may consider switching 3D lux badges with chrome-plated plastic parts.

Exotech's customers include leading passenger vehicles automotive OEMs and Tier-1 suppliers and customers in the two-wheelers, passenger vehicles, consumer appliance, farm equipment and sanitary ware industries. This provides us the opportunity to cross-sell our Company's existing products as well as our Subsidiary's products across a diversified customer base.

We will continue to take steps towards the integration of our Subsidiary's business, including integration of employees, uniformity of business processes and sourcing of raw materials to achieve benefits of economies of scale.

Expand our business through strategic inorganic growth opportunities

Although we intend to continue to grow organically, we believe that inorganic growth opportunities in India or outside India may act as an enabler for growing our businesses. We intend to continue to evaluate, and selectively pursue, inorganic opportunities where products, resources, capabilities, operations and strategies are complementary and that will diversify our product portfolio, provide us access to a wider customer base, help us expand into new markets and geographies and consolidate our existing capabilities. These opportunities could be by way of strategic alliances, acquisitions, joint ventures, technological collaborations, partner tie-ups and other strategic and business combinations.

DESCRIPTION OF OUR BUSINESS

Our Company designs, develops and manufactures aesthetic products that we supply to automotive OEMs which manufacture and assemble two-wheeler and passenger vehicles and Tier-1 automotive component suppliers as well as consumer appliance industries. Our Subsidiary manufactures chrome-plated, printed and painted products injection moulded plastic parts catering to aesthetic requirements of two-wheelers, passenger vehicles, consumer appliance, farm equipment and sanitary ware industries.

Our Company's sale of products and services constituted 99.64%, 99.62%, and 99.86% of its revenue from operations in Fiscals 2021, 2020 and 2019, respectively. Set forth below is a breakdown of our Company's revenue from operations, for the periods indicated.

	Fisca	1 2021	Fiscal	1 2020	Fiscal	1 2019
	Amount	Percentage of	Amount	Percentage of	Amount	Percentage of
		total		total		total
	(₹ million)	(%)	(₹ million)	(%)	(₹ million)	(%)
Revenue from contract with customers						
Sale of products	2,477.69	98.47	2,131.47	98.60	2,357.94	99.39
Sale of services	29.46	1.17	22.14	1.02	11.16	0.47
Sub-total	2,507.15	99.64	2,153.61	99.62	2,369.10	99.86
Other operating revenues						
Export incentive benefit	3.82	0.15	3.33	0.15	-	-
Scrap sales	5.19	0.21	4.79	0.22	3.42	0.14
Sub-total	9.01	0.36	8.12	0.37	3.42	0.14
Total	2,516.16	100.00	2,161.73	100.00	2,372.52	100.00

In accordance with the SEBI ICDR Regulations, this Draft Red Herring Prospectus includes the Proforma Condensed Consolidated Financial Information of our Company to show the impact of the Exotech Acquisition on our Company, its financial performance for the year ended March 31, 2021 and financial condition as at March 31, 2021, as if the acquisition had been completed at an earlier date selected in accordance with the SEBI ICDR Regulations. For further details, see "*Proforma Condensed Consolidated Financial Information*" on page 270. Set forth below is a breakdown of our revenue from operations in Fiscal 2021, which have been derived from the Proforma Condensed Consolidated Financial Information.

	Proforma F	iscal 2021
	Amount	Percentage of total
	(₹ million)	(%)
Revenue from contract with customers		
Sale of products	3,162.45	98.78
Sale of services	29.46	0.92
Other operating revenues		
Scrap sales	5.69	0.18
Export incentive benefit	3.82	0.12
Total	3,201.42	100.00

Set forth below is a breakdown of our Company's revenue from sale of products and services, across the customer categories that our Company caters to, for the periods indicated.

	Fiscal 2021		Fiscal	2020	Fiscal 2019		
	Amount	Percentage of total	Amount	Percentage of total	Amount	Percentage of total	
	(₹ million)	(%)	(₹ million)	(%)	(₹ million)	(%)	
Automotive OEMs and Tier-1 suppliers							
Two-wheelers	1,459.70	58.01	1,324.93	61.29	1,660.48	69.99	
Passenger vehicles	418.35	16.63	318.37	14.73	242.55	10.22	
Others	9.10	0.36	8.12	0.38	3.42	0.14	
Consumer appliance manufacturers	629.10	25.00	510.31	23.61	466.07	19.64	
Total	2,516.16	100.00	2,161.73	100.00	2,372.52	100.00	

Set forth below is a breakdown of our Company's revenue from operations by geography based on location of customers, for the periods indicated.

	Fiscal 2021		Fiscal	1 2020	Fiscal 2019		
	Amount	Percentage	Amount	Percentage	Amount	Percentage	
		of total		of total		of total	
	(₹ million)	(%)	(₹ million)	(%)	(₹ million)	(%)	
India	2,112.31	83.95	1,839.90	85.11	2,139.60	90.18	
Rest of the world (exports)	403.85	16.05	321.83	14.89	232.92	9.82	
Total	2,516.16	100.00	2,161.73	100.00	2,372.52	100.00	

Our Subsidiary's revenue from operations primarily comprises revenue from sale of automobile components, other components and tools and moulds. Our Subsidiary's revenue from operations in Fiscal 2021 was ₹685.26 million. Set forth below is a breakdown of our Subsidiary's revenue from operations in Fiscal 2021.

	Revenue from operations	Percentage of total
	(₹ million)	(%)
Automobile components	565.13	82.47
Other components	70.08	10.23
Tools and moulds	50.05	7.30
Total	685.26	100.00

Automobile components include wheel covers, monograms and name plates. Other components include bath fittings and sanitary ware. Tools and moulds include customized fixtures and injection moulded tools prepared for customers.

Manufacturing Facilities

Our Company manufactures aesthetic products from a manufacturing facility located in Bengaluru, India, spread across an area of approximately 235,000 square feet. The facility was commissioned in 2018 and is located on land leased from the Karnataka Industrial Area Development Board ("**KIADB**"). This facility is ISO, IATF and LEED Gold certified.

Our Subsidiary operates a manufacturing facility in Pune, India, spread across 68,350 square feet. The facility was commissioned in 2015 and is located on land leased from a third party. The facility has a paint line and a fully automated chrome-plating line. The facility is also ISO and IATF certified.

Our equipment and technology comply with standards prescribed by our customers. Several of our manufacturing processes are fully or partially automated. We have implemented systems for ERP and automation at our facilities. Our Subsidiary has also implemented systems for centralized control through SCADA for hardware and software.

Our Bengaluru facility is well designed and requires minimal movement of material and products across different manufacturing processes before the final product is ready. Our Bengaluru facility also has epoxy-coated floors and meets ISO class 7 dust-free clean room specifications which is critical to produce aesthetic products.

Manufacturing Capacity and Capacity Utilization

Details of the annual installed capacity, actual production and capacity utilization of our Company's Bengaluru facility and our Subsidiary's Pune facility, for the periods indicated, are set out below.

Bengaluru facility

Particulars	Customer Industry	Installed Capacity as at March 31,		Actual Production in Fiscal		Capacity Utilization in Fiscal				
		2021	2020	2019	2021	2020	2019	2021	2020	2019
		(million)		(million)		(%)				
Dials	Automotive (two wheeler and passenger vehicles)	12.93	11.01	11.00	5.70	7.08	7.83	44.04	64.32	71.16
Consumer durables / appliances ("CD/A")	CD/A	22.16	18.45	18.45	9.86	9.85	10.55	44.49	53.43	57.20
Decals	Automotive and CD/A	134.80	134.80	131.96	60.42	67.83	65.24	44.82	50.32	49.44
3D lux badges	Automotive and CD/A	19.87	16.78	16.78	7.91	8.31	8.81	39.78	49.53	52.49
Aluminium badges	Automotive and CD/A	15.53	14.40	14.40	6.71	4.42	4.15	43.21	30.68	28.84
IMLs/IMDs	Automotive and CD/A	3.32	1.84	1.42	1.35	0.75	0.10	40.72	40.84	6.75
Total		208.61	197.28	194.02	91.94	98.25	96.69	44.07	49.80	49.83

^{*} As certified by G. Shankar Rao, Chartered Engineer, by certificate dated July 20, 2021. Please see assumptions and notes set out below. Pune facility

Particulars	Customer Industry	Installed Capacity as at March 31,		Actual Production in Fiscal			Capacity Utilization in Fiscal			
		2021	2020	2019	2021	2020	2019	2021	2020	2019
			(million)			(million)			(%)	
Chrome plating	Automotive and CD/A	19.70	19.70	19.70	10.24	10.99	14.81	51.99	55.81	75.17
Moulding	Automotive and CD/A	7.47	7.47	7.47	4.61	4.62	6.12	61.72	61.79	81.84
Painting	Automotive and CD/A	2.33	2.33	2.33	0.75	0.77	1.02	32.07	33.06	43.99
Total		29.50	29.50	29.50	15.60	16.38	21.95	52.88	55.53	74.40

^{*} As certified by G. Shankar Rao, Chartered Engineer, by certificate dated July 20, 2021. Please see assumptions and notes set out below.

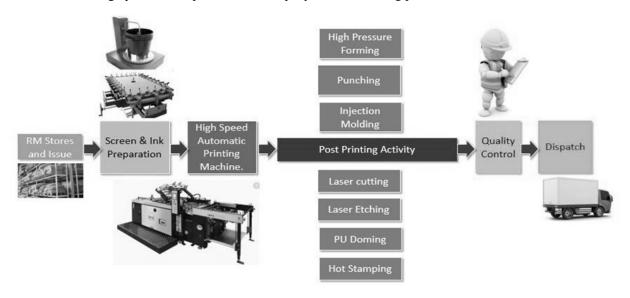
Assumptions and Notes:

- (1) Quantities given are in numbers of components being manufactured or produced, under each vertical (category).
- Assumes 303 working days per year and 18 machine-working hours (taking into consideration 85% efficiency) per day involving work during all the three working shifts in a day.
- (3) Assumes that the supporting manpower would be arranged by our Company as and when required to achieve the required installed capacity.
- (4) Since the machine technical data sheet is not available for most of the machines, each machine cycle time is assumed to be practically working to determine the installed capacity. Under different conditions, the installed capacity could be higher by 15% to 25%.

- (5) Capacities are calculated based on the floor-wise dedicated set up of machines. Based on the orders and production schedule, such set up of machines could be modified in order to meet higher production requirements.
- (6) Assumes that each printing machine is fungible with any product, i.e., two-wheelers, passenger vehicles, consumer durables/appliances or any other product.
- (7) Installed capacity is determined primarily on the basis of available printing machines.
- (8) Installed capacity determination depended on scheduled maintenance activities and assumes smooth working of all the machines in tandem
- (9) Lunch time, tea time, shift changeover time of the workmen have been considered in calculating the working hours.

Key Manufacturing Capabilities

Set out below is a graphical description of our Company's manufacturing process.



Brief details of the key capabilities involved in the manufacture of our products are described below.

For aftermarket products and other products, our Company has capabilities across various technology processes, including screen printing, injection moulding, high pressure forming, laser etching, metal forming, nickel plating, PU doming, hot stamping, milling, laser cutting, punching, blanking and lamination. With the acquisition of our Subsidiary, we have also added plastic chrome-plating and painting capabilities and enhanced our injection moulding capabilities. See "—*Key Products*" on page 126 for a description of our key product offerings.

Prototyping / tooling

Concept design and styling / mood board interpretation capability

Our team of qualified product designers interacts with customers and helps in concept design and styling. We also share feedback forms with our customers to review our product quality performance which helps us in understanding customer specific requirements. Our designers put together "mood boards" based on our customers' requirements for a particular product and drive the selection of the design for the final product based on these "mood boards".

Rapid prototyping and tooling

We have a dedicated prototype-tooling centre at our Bengaluru facility. We are equipped with 3D printing technology to promptly make products. We rely on our prototyping capabilities as well as our network of suppliers to deliver products within stipulated turnaround time. For instance, our 3D badges are typically delivered to customers within three days from the date of the sales order.

Program management process

Our Company has dedicated program management teams for each vertical. Tools of program management throughout the program life cycle are used, which include controlling, planning and monitoring the program, managing risks and issues and taking corrective measures. We also focus on early engagement with customers and regular interaction to confirm that their requirements are addressed.

Reliability and repeatability testing capability

The on-site labs at each of our facilities is equipped for quality control and quality assurance. See "—Quality Control and Quality Assurance" on page 130. Reliability and repeatability testing are conducted at the beginning of a program and is also carried out periodically thereafter until the end of the program.

Plastics / injection moulding

Injection moulded plastic products

Polymer or plastic granules are melted in injection moulding machines. This melted plastic is injected into tools with cavities that are customized to the specifications of the product being manufactured. The melted plastic takes the shape of the cavity within the tool. The part is then cooled, removed from the tool and either inspected and tested for quality control and packaged for dispatch to customers or taken for further processing.

Thermoforming

We have high pressure thermoforming capabilities at our Bengaluru facility, to handle and shape plastic to manufacture products such as IML/IMDs. We are also able to control and consistently achieve the optimum level of graphics distortion required for the "3D effect" and apply this technique to manufacture our 3D lux badges, appliques and dials.

Optical grade lens moulding

We manufacture optical grade lenses out of polycarbonates and acrylic. We have an ISO class 7 certified clean room located in the moulding and printing section of our Bengaluru facility which is used for lens moulding and lens mask assembly. We have also developed a process in-house to minimize the stress on such lenses and achieve performance of the product.

High-end printing

We have automated printing lines for screen printing. We also have a supplier base for printing machines, inks and substrates (or materials such as plastic and metal).

We use specialized inks that display different shades at different viewing angles. We also use metallic and chrome inks, which are used to render a "chrome finish" to a product without chrome-plating. We also use ultraviolet ("UV") inks, which helps in providing a "3D effect" for certain products. For overlays, we use conductive inks which provide actuation in control panels for user interface with the machine.

Our Company maintains a library of various ink series to help our development teams as well as our customers determine preferred product requirements. In addition to different kinds of plastics, we also have the ability to print ink on polycarbonates, acrylic, polyester, polyvinyl chloride ("PVC") and composites.

Metal forming

We have metal stamping capabilities, in particular aluminium stamping. Our tool design for aluminium forming allows us to achieve uniform levels of forming with mass production. We use special inks to print on metals, providing multi-colour finishing while also meeting the quality requirements of our customers.

Surface finishing

We also have hot stamping or hot foiling machines. Using heat and pressure, the hot foiling machine applies and transfers the foil to the relevant area on the surface of the product.

PU doming

Polyurethane liquid components are mixed in the required proportion and poured through nozzles in the required quantity on the plastic surface. These parts are baked in a temperature-controlled oven to cure or harden the layer of polyurethane.

Chrome-plating

At our Pune facility, injection moulded plastic parts that require chrome-plating are cleaned and transported for chrome-plating using jigs. These parts are put through various processes of chrome-plating such as cleaning, etching, neutralizing and activation to convert a part of the surface to a conductive surface for deposition of metal. The parts are coated or finished with various metals, including nickel (thin nickel, bright nickel, semi-bright nickel, satin nickel micro-porous nickel or high-sulphur nickel), copper and chrome. The parts are rinsed after each step of the process to confirm that there is no contamination of chemicals across tanks. This entire process is fully automated and controlled through the centralized SCADA system.

Painting

At our Pune facility, injection moulded plastic parts that require painting are cleaned and loaded on a conveyor system. The conveyor system transports the plastic parts across a series of paint booths where paint is sprayed automatically on the parts. Paint is mixed and filled in pressurized pots located in the paint booths. Depending on customer requirement and specifications, plastic parts can have up to three layers of paint (primer, base coat and lacquer coat). The painted parts are then loaded on another conveyor system for time and temperature-controlled drying in an oven.

Other Technologies

We have two-axis and three-axis laser cutting machines, high pressure forming machines and machines for micro-embossing on metal and plastic.

Key Products

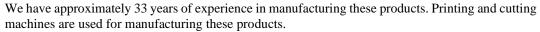
Our product portfolio is diverse, and we manufacture a wide range of aesthetics products catering to the two-wheelers, passenger vehicles, commercial vehicles, consumer durables/appliances, medical devices, farm equipment and sanitary ware industries. In Fiscal 2021, our Company supplied over 115 million parts with more than 6,000 SKUs in Fiscal 2021 to around 170 customers in approximately 90 cities across 20 countries.

Our product offerings include decals and body graphics, 2D appliques and dials, 3D appliques and dials, 3D lux badges, domes, overlays, aluminium badges, IMLs/IMDs, lens mask assembly and chrome-plated, printed and painted injection moulded plastic parts. Also see "—*Key Manufacturing Capabilities*" on page 124 for brief details of our key capabilities involved in the manufacture of our products.

Decals and body graphics

Decals and graphics are used in two-wheelers and passenger vehicles and are applied to the body of a vehicle to enhance its appearance. We collaborate closely with our customers for the development, manufacture and supply of these parts.

The features of our decals and graphics include weather resistance, with up to five years of outdoor life, easy cleaning and high gloss. We also offer multi-coloured graphics that appear to enhance colours when viewed from certain angles.







2D appliques and dials

2D appliques and dials are used in two-wheelers and passenger vehicles as speed or revolutions-perminute ("RPM") indicators in speedometer clusters. Specialized ink and light-emitting diodes ("LED") are used for these products. They also enhance the appearance of a vehicle because of the different colours. We collaborate closely with our customers for the development, manufacture and supply of these parts.

Since we use specialized illuminating ink, our 2D appliques and dials provide the flexibility to adjust illumination without fine-tuning the associated hardware. We have also leveraged our strong technical capabilities to confirm the balancing of colours in appliques and dials and offer various finishes for these products, such as glossy, matte and velvet.

We have approximately 25 years of experience in manufacturing these products. Printing and cutting machines are used for manufacturing these products.





3D appliques and dials

New generation vehicles tend to use aesthetically superior 3D appliques and dials. Specialized ink and LEDs are used for these products. They also enhance the appearance of a vehicle due to the different colours and a "3D effect" in the speedometer. We have to the ability to collaborate closely with our customers for the development, manufacture and supply of these parts. Our Company is the exclusive supplier of these products to top Korean passenger vehicle OEMs in India.



We are able to control and consistently achieve the optimum level of graphics distortion required for the "3D effect" and apply this technique to manufacture these complex products.

Further, since we use specialized illuminating ink, our 3D appliques and dials provide the flexibility to adjust illumination without fine-tuning the associated hardware. We have also leveraged our technical capabilities to balance colours in appliques and dials and offer various finishes for these products, such as glossy, matte and velvet.



3D lux badges

3D lux badges are typically used in two-wheelers and passenger vehicles to showcase a customer's logo or brand. These products are complex, with different finishes, colours, shapes and curvatures. We collaborate closely with our customers for the design, development, customization, manufacture and supply of these parts.



We are able to control and consistently achieve the optimum level of graphics distortion required for the "3D effect" and apply this technique to manufacture our products. We offer various finishes for these products, such as glossy, matte, velvet, chrome, and gold, with multiple colour and shade options. We are also able to leverage on our other capabilities and integrate additional features, such as PU doming and chrome-plating, depending on the customers' requirements.



Our products are weather resistant and fuel resistant, which gives us a competitive advantage. We have approximately 11 years of experience in manufacturing these products. High pressure forming, tooling, printing and cutting machines are used for manufacturing these products to ensure minimal colour overlap with micro-forming technology.

Domes

Domes are typically used in two-wheelers and passenger vehicles and consumer appliances to showcase a customer's logo or brand with special embossing effects and different colours and shapes. We collaborate closely with our customers for the design, development, customization, manufacture and supply of these parts.



We offer multiple colour options for these products, since we have developed techniques for microembossing while ensuring product consistency.

Our products are weather resistant and fuel resistant, detergent resistant and can be applied on almost any surface, which gives us a competitive advantage.

We have approximately 30 years of experience in manufacturing these products. Printing and micro-embossing machines are used for manufacturing these products to ensure minimal colour overlap with micro-embossing technology.



Overlays

Overlays are used in consumer appliances control panels and work as the interface between users and machines. We collaborate closely with our customers for the design, development, customization, manufacture and supply of these parts.

We offer multiple material, colour, finish and thickness options, including different colours with different finishes using brush patterns and other processes developed in-house.



We use quality material that sustains up to one million pushes of embossed buttons in control panels and our products are detergent resistant, which gives us a competitive advantage.

We have approximately 30 years of experience in manufacturing these products. Printing, precision embossing and tooling machines are used for manufacturing these products, with a partially automated adhesive cutting and pasting process, to ensure minimal colour overlap with micro-embossing technology.



Aluminium badges

Aluminium badges are used in two-wheelers and passenger vehicles and consumer appliances mainly as brand displays or to communicate special instructions on hard surfaces. These products are typically tamper-proof. We collaborate closely with our customers for the design, development, customization, manufacture and supply of these parts.

Whitfool

We have developed a tooling and tool selection process for embossing on metals such as aluminium with competitive cycle times. The tools and processes are customized based on the requirements of customers, which provides flexibility and feasibility to our customers. Our choice of adhesive for these products is also a key differentiating factor, which gives us a competitive advantage. We offer multiple material, colour, finish and thickness options, including different colours with different finishes using brush patterns and other processes developed in-house.



We have approximately four years of experience in manufacturing these products. Printing, milling, precision embossing and tooling machines are used for manufacturing these products, with a partially automated adhesive cutting and pasting process, to ensure minimal colour overlap with micro-embossing technology.

IMLs/IMDs

IML/IMDs are used in many products, such as control panels in vehicles and consumer appliances, branding logos and decorative plastics. According to the CRISIL Report, use of IM/IMDs is expected to increase as it is of superior technology compared to other traditional aesthetic products and it is also expected



to be the biggest beneficiary in terms of market share gain over the period between Fiscal 2021 and Fiscal 2026. We collaborate closely with our customers for the design, development, customization, manufacture and supply of these parts.

We manufacture touch-sensitive control panels with conductive and non-conductive ink. We also offer multiple colour, finish and thickness options. We utilize our precision forming, injection moulding, ink selection and printing capabilities, as well as our in-house product design and tooling capabilities, to provide all the facilities required for such products under one roof and ensure quality and timely delivery for our customers. We also leverage our network of tooling vendors to deliver products within a short lead time.

We have approximately three years of experience in manufacturing these products. Printing, thermoforming, high pressure forming and injection moulding tools and machines, together with 3D trimming tools and machines, are used for manufacturing these products.



Lens mask assembly

Lens mask assembly is used as a digital speedometer and information system for two-wheelers. An optical lens printed with special weatherproof ink insert moulded in the plastic housing to withstand extreme climatic conditions is used by two-wheeler manufacturers to mask the digital instrument cluster display. We collaborate closely with our customers for the design, development, customization, manufacture and supply of these parts.



We manufacture digital cluster masks that are designed to avoid water entrapment and fog-related issues inside clusters. We also offer an anti-glare finish using a specialized etching process with the support of our tool vendors.

We have been supplying these parts for the last two years to OEMs in India and outside India. Customized printing machines and customized tools for lens inset moulding are used for manufacturing these products.



Chrome-plated and painted products

Wheel covers

Wheel covers primarily make wheels of passenger vehicles more stylish. We make parts of wheel covers for passenger vehicles.



Monograms

Monograms typically represent the logo or identity of the customer. We make monograms for two-wheelers, passenger vehicles and tractors.



Nameplates

Nameplates provide the name of the model. Other details, including the type of engine of a vehicle could also be included on a nameplate. We make nameplates for two-wheelers, passenger vehicles and tractors.



Rear and front appliques

Deck lid handles are fitted on the deck lid of a car. They generally have features such as builtin license plate illumination lamps or rear cameras and can be made in various finishes such as painted, chrome-plated and moulded. We make rear and front appliques for passenger vehicles.



Radiator grills

Radiator grills allow air to circulate inside the engine compartment to cool the radiator and form a significant part of the aesthetics of a vehicle. These products are be made with components that are chrome-plated and/or hot-foiled, depending on the customer's requirements. We make radiator grills and related parts for passenger vehicles.



Bumper parts

Add-on parts of bumpers such as chrome trims form an important part of the stylistic features of a vehicle. These trims can be part of the front or the rear bumpers. We make parts of bumpers for passenger vehicles.



Bezels

Bezels are the surrounding portion of head lamp assemblies as well as fog lamp assemblies and generally have a bright chrome finish and our Subsidiary makes bezels for two-wheelers, passenger vehicles and agricultural machinery (tractors).



Door handles

Door handles secure the doors of passenger vehicles and consumer appliances such as refrigerators. We make interior and exterior door handles for passenger vehicles in painted and bright chrome as well as satin chrome.



Instrument panel housings

Instrument panel housing is the plastic injection moulded frame around which the various instrument clusters of the tractor are housed.



Aftermarket accessories - "Transform"

We offer a variety of aftermarket accessories under our "Transform" brand to enhance the appearance of two-wheelers and passenger vehicles, including vehicle body graphics, PU dome logos and badges, 3D lux badges for door edge protectors, chrome handles and bumper grills.





We have approximately three years of experience in manufacturing these products.

To cater to the needs of our customers, we offer various technology processes, including screen printing, injection moulding, high pressure forming, laser etching metal forming nickel plating. PLI doming hot stamping milling laser of

etching, metal forming, nickel plating, PU doming, hot stamping, milling, laser cutting, punching, blanking and lamination.

With the acquisition of our Subsidiary, we have also added plastic chrome-plating and painting capabilities and enhanced our injection moulding capabilities. See "—*Key Manufacturing Capabilities*" on page 124 for details in relation to these processes.

Set forth below is a breakdown of our Company's revenue from sale of key products, as a percentage of revenue from sale of products, for the periods indicated.

Revenue from	Fiscal 2021		Fiscal	1 2020	Fiscal 2019		
	₹2,477.69 million		₹2,131.4′	7 million	₹2,357.94 million		
Sale of products	Product	Percentage of	Product	Percentage of	Product	Percentage of	
	revenue	total	revenue	total	revenue	total	
	(₹ million)	(%)	(₹ million)	(%)	(₹ million)	(%)	
Decals and body graphics	885.81	35.75	794.80	37.27	1,166.52	49.47	
2D appliques and dials	173.98	7.02	193.33	9.07	182.05	7.72	
3D appliques and dials	193.83	7.82	89.10	4.18	-	-	
3D lux badges	446.26	18.01	442.28	20.75	568.40	24.10	
Domes	71.89	2.90	65.03	3.05	55.84	2.37	
Overlays	400.52	16.16	333.44	15.64	293.21	12.43	
Aluminium badges	75.38	3.04	71.73	3.36	59.29	2.51	
IMLs/IMDs	52.26	2.11	35.96	1.69	0.68	0.03	
Lens mask assembly	104.14	4.20	67.26	3.15	5.98	0.25	
Nickel badges	73.63	2.97	38.54	1.80	25.97	1.10	

Quality Control and Quality Assurance

Given the visual and aesthetic nature of our products, we continuously monitor the quality of our products. Our Company's quality assurance team of approximately 37 personnel and quality control personnel within operations team monitor the quality of raw material we procure, our manufacturing process and the end products we deliver. Our products are inspected at multiple levels in order to comply with quality standards and to confirm compliance with stringent customer specifications.

Our quality control equipment includes machines such as vision systems, coordinate measuring machines, a climatic chamber, salt spray testers and thickness, impact and strength tested for checking the quality and performance of our products.

In particular, we test the quality of the plastic resins we purchase as raw material at the lab located at our Pune facility. The thickness of paint and plating of finished products are also tested. Various other tests, including checks for thermal and environmental performance of the finished products are also conducted. We are also required under certain customer contacts to have our products tested at accredited external testing agencies in addition to compliance with relevant environmental laws such as the E-Waste (Management) Rules, 2016.

The products that our Subsidiary manufactures require high degrees of precision and measurement for assembly with the other components used by a customer to make the ultimate end-product. This is tested using tools called "checking fixtures" which are made based on a customer's specifications. Our Subsidiary also makes these checking fixtures, or injection moulding tools, which are then used to test the products manufactured for the relevant customer.

The products manufactured by our Subsidiary are also tested at the customers' laboratories, upon delivery. If required by the customers, the products are also tested at independent laboratories certified by the National Accreditation Board for Testing and Calibration Laboratories prior to delivery.

We are subject to regular quality audits by our customers. Our Company's quality assurance team handles all customer complaints by performing a structured root cause analysis of defects and then communicates with customers to implement an improvement plan until the defects are either eliminated or brought within acceptable limits. We also provide key customers with warranties on our products against manufacturing defects, in accordance with the terms of the relevant agreement. Our products manufactured for customers in the automotive industry are subject to compliance with the restriction of certain hazardous substances (RoHs) and international material data system (IMDS) guidelines.

Also, see "Risk Factors—13. We are subject to strict quality requirements and any failure by us or our suppliers to comply with quality standards may lead to cancellation of existing and future orders, product recalls, product liability, warranty claims and other disputes and claims." on page 33.

Design and Development

We have in-house development, designing, engineering and technological capabilities. Our Company has set up a design studio at our Bengaluru facility. As at March 31, 2021, our Company had a team of 46 personnel for NPD, representing approximately 9.43% of our Company's total on-roll manpower as at that date, and included a dedicated design and development team of six personnel. Our Subsidiary also has a design department which includes CAD engineers, program managers and tooling managers to manage any new product lifecycle using CAD software, mould flow analysis software and other programs.

Set out below is a graphical representation of our Company's NPD process.

PHASE 1 Plan & Define	PHASE 2 Product Design and Development	PHASE 3 Process Design and Development	PHASE 4 Product & Process Validation	PHASE 5 Feedback Assessment & Corrective action.
 Voice of Customer Business Plan & Marketing Strategy Product Reliability Studies Customer Inputs Preliminary BOM & Process Flow Chart Product Assurance Plan 	 Design for Manufacturing feasibility Prototype Build Engineering Specification Tooling requirement Special Product & process characteristics Team Feasibility Commitment 	 Process Flow chart Product & Process Quality System Review PFMEA Pre-launch Control Plan MSA Plan Preliminary Process Capability Study Plan 	 Significant Production run Measurement System Analysis Production Part Approval Production Validation Testing Packaging Evaluation Quality Planning Sign-off 	 Reduced Variation Improved Custome Satisfaction Improved Delivery and Service Effective use of Lesson Learnt and best practices

The NPD process followed by our Subsidiary is similar and typically starts with a customer sending data and specifications. This data is analysed by business development engineers at our Subsidiary and if required, further data is requested from the customer. A feasibility study is then performed with respect to the process, capabilities required for manufacturing the product and quality control requirements, based on which feedback is provided to the customer and appropriate modifications are discussed. If the product is found commercially viable, quotations for components, tools and fixtures are submitted to the customer for approval. Terms are negotiated with the customer and the program commences upon receipt of a purchase order from the customer. Each program is handled by a program manager and a customer focus team.

The design-to-delivery lead time for our Company's products, depending on the nature and complexity of the product and the manufacturing process, typically ranges from approximately 15 days to six months.

We are focused on developing innovative products. Our Company has introduced several new products which were developed in-house. These include IMLs/IMDs (which are used in interior panels for vehicles and in consumer appliances), aluminium badges, 3D appliques and dials and lens mask assemblies and optical plastics. For details of these products, see "—*Key Products*" on page 126. We are also in the process of developing products such as IMEs and illuminating emblems.

We offer ourselves as a "design-to-delivery" aesthetics solutions provider to our customers. In addition to manufacturing products, we offer design, product development and customization solutions to our customers. With an experienced styling team that works with our customers' marketing, design and engineering teams, we offer multiple aesthetic possibilities using a wide array of technologies. Our equipment such as 3D printers, milling machines and wire cutting machines and our design software capabilities provide us the designing and tooling capabilities. In addition, support from our dedicated suppliers provides us mould flow and simulation and advanced tooling capabilities. These allow us to anticipate and develop solutions and provide timely value-added services to such customers at critical stages of the process, reduces our product development cycle and enhances quality of our products.

Our Subsidiary also has the capability to develop rapid prototypes. Our Subsidiary also manufactures approximately 50 to 60 injection moulding tools per year to meet the customization requirements specified by the customer.

Our Company has successfully designed, developed and commercialized certain products, technologies and materials for our customers. For example, our Company collaborated with Suzuki to design and develop graphics for its Swift, Ertiga and WagonR passenger vehicle models. Other customers with whom our Company has collaborated on conceptualizing and designing graphics in the past include Honda Motorcycle, Royal Enfield, TVS Motors, Eureka Forbes, Bajaj Auto and Whirlpool.

Customers

We cater to a broad range of customers both in India and outside India. As at March 31, 2021, our Company sold products to around 170 customers in approximately 90 cities across 20 countries, including those with end-use in India, North America, Italy, Russia, Japan, Thailand, South Africa and Poland. In Fiscals 2021, 2020 and 2019, 16.05%, 14.89% and 9.82%, respectively, of our Company's revenue from operations were derived from sales to customers outside India (i.e., rest of the world). Our Subsidiary caters to a range of customers in India. As at March 31, 2021, our Subsidiary sold products to more than 70 customers including those with end-use in automotive, agricultural machinery and sanitary ware industries.

We typically participate in a rigorous vendor selection processes with our customers for securing business. The process starts with customer-specific audits, inviting them to see our manufacturing facilities and capabilities or participation in industry conferences and marketing events. Customers then conduct an initial feasibility study and based on their confirmation, formal requests-for-quotes ("**RFQs**") are issued. We are generally required to submit a detailed technical proposal including technical information such as product features, performance specifications, compliance with legal and regulatory requirements, proposed development timeline, product validation plan, performance and durability expectations and prototype quantity.

We may be required to develop and supply concept prototypes for the customer based on the initial design plans. Once the prototype is confirmed to have met the customer's specifications and clears the testing phase, we are awarded the program. We invest in securing new customer relationships through this vendor selection process, as it enables us to better understand our customers' design and performance needs, and demonstrates our capabilities in providing end-to-end, integrated and technologically enabled customized aesthetic solutions for our customers.

Once we are successful in converting the RFQ process into firm orders, it generally leads to a long-term relationship with such customer as the cost to the customer for switching vendors after qualification in the RFQ process is typically high. We typically execute standard terms and conditions or master purchase agreements with our customers followed by program-specific statement of work and open purchase orders, which is consistent with market practice in our industry. Under the statement of work, our customers provide us with program-specific sourcing confirmations, including specific part numbers, volume projections of their requirements for the specific program, program life and supply locations. Open purchase orders generally contain the commercial terms of supply for the program, including price, delivery location and certain incoterms. Delivery schedules are released and refreshed regularly by customers throughout the program.

Our key customer base includes: (a) well-known automotive OEMs such as Suzuki, Mahindra & Mahindra, John Deere, Volkswagen, Honda Motorcycle, Bajaj Auto, Royal Enfield and TVS Motors; (b) Tier-1 automotive component suppliers such as Marelli, Visteon and Mindarika; (c) well-known consumer durables/appliances manufacturers such as Whirlpool, Panasonic, Samsung, Eureka Forbes, Godrej and Liebherr; (d) medical devices manufacturers such as Sensa Core; and (e) sanitary ware manufacturers such as Geberit.

Out of customers accounting for more than 10% of the revenue from operations in Fiscal 2021, sales to our Company's top customer accounted for 21.49%, 23.99% and 33.59% of its revenue from operations in Fiscals 2021, 2020 and 2019, respectively. Our Company's top 10 customers accounted for 87.33%, 86.40% and 85.66% of its revenue from operations in Fiscals 2021, 2020 and 2019, respectively and 88.69%, 87.62% and 86.18%, respectively, of the revenue from sale of products during those periods.

The table below sets forth a breakdown of our Company's revenue from sale of products across the top 10 customers, as a percentage of its revenue from operations, for the periods indicated.

	Revenue from ope	erations (₹ million)		Fiscal 2021	Fiscal 2020	Fiscal 2019	
		2,516.16	2,161.73	2,372.52			
Customer	End-Industry	End-Use Country	Number of Years of	Percentage of Revenue from Operations			
	Segment		Customer		(%)		
			Relationship*				
Customer 1	Two-wheelers	India	18	21.49	23.99	33.59	
Customer 2	Two-wheelers	India	12	11.86	15.41	16.28	
Customer 3	Two-wheelers	India	15	11.26	7.56	7.22	
Customer 4 (global)	Consumer appliances	Europe, Mexico and	12	7.48	6.07	5.64	
		Russia					
Customer 5	Consumer appliances	India	25	6.83	8.04	5.41	
Customer 6	Two-wheelers	India	12	3.87	4.69	5.22	
Customer 7	Two-wheelers	India	12	3.29	4.05	3.94	
Customer 8	Passenger vehicles	India	24	10.58	6.71	3.17	
	and two-wheelers						
Customer 9 (global)	Passenger vehicles	Russia, ASEAN,	13	5.99	6.28	1.99	
	and two-wheelers	Brazil, Mexico and					
		Europe					
Customer 10	Consumer appliances	India	18	4.70	3.59	3.19	

^{*} From the initial year of commencement of customer relationship with no more than a period of 12 months without any sales orders.

In Fiscals 2021, 2020 and 2019, sales of products and services to two-wheeler OEMs and Tier-1 suppliers for contributed 58.01%, 61.29% and 69.99% and sales of products and services to passenger vehicle OEMs and Tier-1 suppliers contributed 16.63%, 14.73% and 10.22%, to our Company's revenue from operations, respectively. During those periods, sales of products and services to consumer appliance manufacturers contributed 25.00%, 23.61% and 19.64% to our Company's revenue from operations, respectively.

As at March 31, 2021, our Company's relationship with its 10 largest customers in terms of revenue averaged approximately 15 years. Our Company experienced an increase in the number of customers with whom it had over ₹100.00 million in yearly annual sales from five in Fiscal 2016 to eight in Fiscal 2021 and, as a result, deepening their relationship with our Company and us becoming an integral part of their supply chain.

We typically enter into a customer relationship for a specific product line, seeking to demonstrate the quality and cost efficiency of our product and services. Thereafter, in order to increase share of our business with customers, we pursue cross-selling opportunities and seek to expand to other product lines and geographic areas with the customer and its related entities. Our Company also organizes shows and site-visits to showcase new products and technologies. For further details, see "—Sales and Marketing" on page 134. Our Company engages in continuous learning and benchmarks products with those of competitors and submits samples of products to maintain engagement with key customers. Our Company follows efficient practices horizontally across similar products to attract customers.

Our Company has received supplier excellence, quality performance, price competitiveness, support and valuable contribution and several other awards from our key customers over the years, including Whirlpool, Suzuki, Honda Motorcycle and Samsung. We are considered as a preferred supplier by many of our customers and are also the single source supplier in certain product categories for certain customers.

Set out below are certain examples where our Company has been able to add new product categories to offerings to existing customers as well as new locations.

Customer	End-Industry	Locations Served at	Locations Served as	Products Offered at	Products Offered as
Customer	Segment	Start of Relationship, with Year of Commencement	at March 31, 2021	Start of Relationship	at March 31, 2021
Godrej	Consumer appliances	Mumbai in 1993	Mumbai, Mohali, Shirwal and Chennai	CD/A	CD/A
Whirlpool India	Consumer appliances	Pune in 1997	Puducherry, Pune and Faridabad	CD/A	3D lux badges, CD/A, aluminium Badges and IML/IMD
Visteon India	Passenger vehicle	Chennai in 1998	Chennai	Dial	Dials and IML/IMD
Customer A	Passenger vehicle and two-wheeler	Gurugram in 1998	Gurugram, Chennai, Manesar, Narsapur and Gujarat	Dials	Dials
TVS Motors	Two-wheeler	Hosur in 2004	Hosur, Rudrapur and Mysuru	Decal	3D lux badges, decal and CD/A
Samsung	Consumer appliances	Noida in 2004	Chennai and Noida	CD/A	CD/A
Customer B	Passenger vehicle and two-wheeler	Gurugram in 2004	Chennai and Gurugram	Dial	Dial
Honda Motorcycle	Two-wheeler	Gurugram in 2007	Narasapur, Gurugram, Tapukara and Gujarat	Decal	3D lux badges, decal and CD/A
Visteon	Passenger vehicle	Portugal in 2009	Brazil, USA, Thailand, Russia, Slovakia, Tunisia, Portugal, Vietnam and Mexico	Dial	Dials and IML/IMD
Marelli	Passenger vehicle and two-wheeler	Gurugram in 2009	Gurugram	Dials	Dials
Suzuki	Two-wheelers	Gurugram in 2009	Gurugram	Decal	Decal
Customer C	Passenger vehicle	Bengaluru in 2009	Bengaluru	Dial	Dial
Bajaj Auto	Two-wheeler	Pune in 2010	Pune, Aurangabad and Rudrapur	3D lux badges	3D lux badges, decal and CD/A
Royal Enfield	Two-wheeler	Chennai in 2010	Chennai	Decal	3D lux badges and decal
Customer D	Two-wheeler	Surajpur, Uttar Pradesh in 2010	Chennai and Uttar Pradesh	Decal	Decal
Whirlpool	Home Appliances	Italy in 2010	Italy, Poland, Slovakia, USA and Turkey	CD/A	3D lux badges, CD/A and aluminium badges
Customer E	Commercial vehicles	Hosur in 2011	Hosur and Chennai	3D lux badges	3D lux badges and decal
Customer F	Consumer appliances	Thailand in 2014	Thailand	CD/A	CD/A
Customer G	Passenger vehicle	Chennai in 2014	Chennai	Decal	Decal
Customer H	Two-wheeler	Chennai in 2015	Chennai	IML/IMD	IML/IMD
Customer I	Passenger vehicle	Chennai in 2016	Chennai	3D lux badges	3D lux badges

Customer	End-Industry	Locations Served at	Locations Served as	Products Offered at	Products Offered as
	Segment	Start of	at March 31, 2021	Start of	at March 31, 2021
		Relationship, with		Relationship	
		Year of			
		Commencement			
Customer J	Two-wheeler	Italy in 2016	Italy	CD/A	CD/A
Eureka Forbes	Consumer appliances	Bengaluru in 2018	Bengaluru, Solan and	IML/IMD	IML/IMD
			Dehradun		

Raw Materials, Components and Suppliers

We use a variety of raw materials to manufacture our aesthetic products. The principal raw materials and components used for manufacturing aesthetic products by our Company are plastics, aluminium, plastic polymers such as PVC, inks, chemicals and adhesives. Our Company's total cost of raw materials, accounted for 38.36%, 39.07% and 39.96% of its revenue from operations in Fiscals 2021, 2020 and 2019, respectively. The principal raw materials used by our Subsidiary are polymer granules, chemicals, paints, copper, nickel, tapes and packing materials. Our Subsidiary's total cost of raw materials, accounted for 54.56% of its revenue from operations in Fiscal 2021.

We typically purchase our requirements for raw materials and components used in our products from qualified sources in quantities sufficient for our needs. However, we procure certain raw materials from a limited set of suppliers.

Purchases from our Company's top 10 suppliers constituted 62.48%, 64.26% and 78.53% of the total cost of raw materials in Fiscals 2021, 2020 and 2019, respectively. In Fiscal 2021, approximately 33.74% of the raw materials that our Company sources are imported from vendors outside India whereas the remaining 66.26% of raw materials and components are procured from Indian vendors. Our Subsidiary purchases raw materials from India.

Our Company has long-term relationships of 10 years or more with several of key suppliers. We generally do not sign any agreement with one-time vendors whereas we place purchase orders with regular suppliers and may enter into arrangements with certain identified vendors. We do not enter into any long-term volume commitment for procuring materials. These practices are consistent with the nature of our commitments with our customers and therefore does not expose us to any major risk from fluctuation in the prices of materials.

We have a rigorous vendor evaluation, selection and quality control process to confirm that we partner with suppliers who have the ability to comply with our quality standards, delivery schedules and other contractual obligations. Generally, we select suppliers based on total value delivered by them (including total price, quality, delivery and technology), taking into consideration their production capacities and financial condition. In order to comply with quality standards on an ongoing basis and to avoid supply disruptions, we also provide training and guidance to the suppliers to upgrade their manufacturing processes.

Utilities

Power and Fuel

We use electricity for our operations. Our Company's total costs for power and fuel constituted 2.06%, 2.62% and 2.26% of its revenue from operations in Fiscals 2021, 2020 and 2019, respectively. We purchase utilities for our operations from the local utility companies in the jurisdictions where we operate. Our Company also generates electricity from roof top solar panels for captive consumption, which accounted for 29.41% and 16.93% of our Company's total electricity requirements in Fiscals 2021 and 2020, respectively.

Water

We primarily source water from bore wells and the local industrial development authority for our operations. We also have effluent treatment plants at our manufacturing facilities for the treatment of waste-water and its reuse, in compliance with applicable regulatory requirements.

Sales and Marketing

Our Company's sales and marketing team of 35 personnel include a business development team of 12 personnel that focuses on building customer relationships, business development and supporting our program-specific management teams. The business development team is responsible for identifying new customers, new markets, new technologies and forging local and global partnerships with OEMs and Tier-1 suppliers within the automotive, consumer appliance and allied industries. A business development strategy based on the market and our requirements is also designed by our sales and marketing team.

Our Subsidiary has a team comprised of a senior manager and an engineer for managing sales and marketing functions. Sales forecasts are prepared based on orders and requests received from customers prior to the beginning of each month. Such sales forecasts are used as input for an ERP system to prepare job orders and purchase orders that enable our Subsidiary to fulfil the

customers' requirements. Stocks and inventory are maintained for raw material as well as finished goods to confirm a smooth production cycle and delivery to customers without delay.

The sales and marketing team closely coordinates with our NPD team and our customers' marketing, design and engineering teams to understand their style, design and other technical requirements. Their degree of involvement varies depending upon a customer's requirements and ranges from designing of products from inception, including providing inputs on the type of materials to be used to proposing unique features, submitting prototypes based on customers' requirements and proposing new specifications to improve the existing design.

We adopt a strategy of early engagement with customers to increase the probability of new business and strengthen our relationship. Our Company conducts technology shows for customers to showcase new products and possibilities in the aesthetics sphere. These shows also include mock-ups of end products with features that could enhance product appeal. R&D, styling, purchasing, marketing and other top management executives representing our customers attend these shows. This helps us build early customer engagement and strengthen our position as their supplier of choice for our products.

We also work with customers on co-designing by proposing ideas, technology and designs from the conceptual stage of product development. Key account managers are assigned to serve specific customers for one or more products and are responsible for servicing existing business and for identifying and winning new business.

Distribution

Storage

Our Company's distribution channel consists of seven warehouses. These are located in Gurugram in Haryana, Rudrapur in Uttarakhand, Aurangabad and Pune in Maharashtra, Kanchipuram in Tamil Nadu and Mysuru in Karnataka in India. Our Company also has a warehouse adjoining our manufacturing facility in Bengaluru, located within the same premises. Our Subsidiary leases a warehouse in Hosur in Tamil Nadu to cater to the requirements of one of its largest customers, TVS Motors.

Our manufacturing facilities and warehouses in India are located close to the automotive and engineering clusters where several of our customers are based. Our warehouses work as our delivery points to key customers enabling us to meet their just-in-time delivery schedules, drives economies of scale and logistical efficiencies for our customers insulating them from supply disruptions and enhance our engagement with them. Our warehousing arrangements are flexible in nature and therefore storage space can be increased or decreased depending on our requirements.

Transportation

Our Company's supply chain and logistics team of 14 personnel handles supplies of our products to our customers. This team is responsible for end-to-end coordination with customers, the production planning team and the dispatch team. For our operations in India, we typically move finished goods to our customers by road within their delivery schedules. In a few cases, our customers may directly pick up the goods at our manufacturing facilities or warehouses, and in such cases our customers handle these arrangements. For our customers located outside India, we generally export our products through sea shipments and, by air in certain circumstances to allow operation of customer production lines without interruption. Costs associated with the transportation of our products are generally included in the purchase price.

Certifications, Awards and Accreditations

We have been recognized by our customers and industry organizations for our excellence in business. For details in connection with certifications and awards received by our Company, see "History and Certain Corporate Matters—Awards, certifications, accreditations and recognitions received by our Company" on page 147.

Our Bengaluru facility is certified for international quality and environmental management systems such as IATF 16949:2016, ISO 9001:2015 and ISO 45001:2018. Our Pune facility is also certified for international quality and environmental management systems such as IATF 16949:2016 and ISO 14001:2015.

Competition

The Indian decorative aesthetics industry is comprised of a few players with diversified product portfolios having presence across most OEMs, however there are several other enterprises which manufacture one or a limited range of decorative aesthetics and are direct suppliers to OEMs and Tier-1 suppliers, evidencing the fragmented nature of the industry. Certain segments within the aesthetics industry, particularly decals, graphics and logos, are highly commoditized and have low barriers to entry or exit, leading to a market with a certain degree of fragmentation. We believe that the principal competitive factors in our markets include customer relationships, technology, reliability, price, design capability, quality of products and services, delivery timelines, development and program/model launch support and the ability to understand evolving industry trends as well as the ability to anticipate, understand and address customer requirements.

We compete worldwide with a number of other Indian and foreign manufacturers that produce and sell similar aesthetic products. Many of our competitors are larger and have greater financial and other resources than our Company as well as other economic advantages as compared to our business, such as patents, existing underutilized capacity, lower labour costs, lower health care costs, lower tax rates and, in some cases, export or raw materials subsidies. In addition, a number of our major automotive OEMs and consumer appliance manufacturers may commence manufacture of competing aesthetic products for their own use and for others. Other customers could elect to manufacture products to meet their own requirements or to compete with us. For many products, our competitors may enjoy local or other economic advantages not available to us. Also, see "Risk Factors—5. We operate in a highly competitive industry and increased competition may lead to a reduction in our revenues, reduced profit margins or a loss of market share." on page 28.

According to the CRISIL Report, our principal competitors in India include Polyplastics Industries India Private Limited, Classic Stripes Private Limited, PRS Permacel Private Limited, Monochem Graphics Private Limited, Galva Deco Parts Private Limited, Pragati Industries Private Limited, Unique Label Private Limited and Kongovi Private Limited. For further details, see "Industry Overview" on page 90.

Information Technology

Our IT systems are vital to our business. We also have an information technology policy in place. We have implemented ERP systems for various modules, including accounts, production cycle, customer relationship management, inventory and warehousing, sales and marketing and invoicing. We have cloud based disaster recovery systems in place. Our Subsidiary has implemented SCADA systems at our Pune facility. We aim to continuously upgrade our systems for efficiency and to reduce redundancies. The key objectives of our IT policy include providing reliable, secure and easily accessible IT infrastructure to meet the business needs of the organization, planning, implementing and maintaining corporate IT assets and an IT service helpdesk and supporting and improving our technological applications.

Intellectual Property

Our Company has obtained trademark registrations in India, including for the word mark "SJS" and the logo of our Company under Class 16. Our Company has also registered the domain name for its website. For further details, see "Government and Other Approvals—Intellectual Property Rights" on page 285. Also see "Risk Factors—30. Any failure to protect and leverage our intellectual property rights could adversely affect our competitive position, business, financial condition and results of operation." on page 41.

Environment, Health and Safety

We are subject to extensive health, safety and environmental laws, regulations and production process safety and environmental technical guidelines which govern our processes and facilities. For further details, see "Key Regulations and Policies" on page 140.

In 2019, our manufacturing facility was LEED Gold rated by the U.S. Green Building Council. Our Bengaluru facility is certified for international quality and environmental management systems such as IATF 16949:2016, ISO 9001:2015 and ISO 45001:2018. Our Pune facility is also certified for international quality and environmental management systems such as IATF 16949:2016 and ISO 14001:2015.

We have effluent water treatment units to treat waste-water and enable reuse at our manufacturing facility. We have undertaken various initiatives on energy efficiency, renewable energy and water conservation through rain-water harvesting to reduce our carbon footprint. Our Subsidiary intends to set up a recycling facility to reuse the liquid effluent generated during manufacturing operations.

We are subject to customer evaluations for environment and safety requirements. We take initiatives to reduce the risk of accidents at our manufacturing facilities including by providing training and safety manuals to our employees and conducting safety audits periodically. We conduct regular health and safety trainings for our employees. We also carry out regular fire drills. In the event of an incident, we carry out an investigation and develop and implement corrective actions across all processes, manufacturing lines, plants and sites. We have a code of conduct which allows employees to report any to the management any incidents that adversely affect the environment and health and safety of employees.

Human Resources

Our work force is a critical factor in maintaining quality and safety, which strengthen our competitive position. Our personnel policies are aimed towards recruiting talented individuals, facilitating their integration, and promoting the development of their skills. Recruitment of personnel in different categories is carried out by our human resources department.

As at March 31, 2021, our Company had 488 full-time employees with an average tenure of 8.2 years. Our Company's average attrition rate in the last three Fiscals was 13.29% with respect to its total workforce. As at March 31, 2021, all of our Company's employees were located in India. The following table shows a break-down of our Company's employees by division/function:

Division/Function	As at March 31, 2021
Operations (including 3D lux badges, dials, decal, consumer appliance and IML/IMD)	260
NPD	46
Quality assurance	37
Sales and marketing	35
Maintenance	24
Finance, accounts and human resources	24
Pre-press and ink laboratory	18
Stores	15
Supply chain and logistics	14
Procurement and costing	7
Research and development and tooling	6
Information technology	2
Total	488

Our employees are not unionized into any labour or workers' unions and we have not experienced any major work stoppages due to labour disputes or work stoppages.

As at March 31, 2021, our Subsidiary had 100 permanent employees.

Insurance

Our business, including our manufacturing operations, are subject to various risks inherent in the aesthetics industry such as risk of equipment failure, work accidents, fires, theft, calamities, other force majeure events and other hazards that may cause personal injury, loss of life, damage to property and equipment and environmental damage. Our insurance coverage includes, *inter-alia*, protection from fire, burglary, marine cargo sales turn over policy to cover various risks during the transit of goods and insurance policies for our employees such as group medi-claim insurance policy, group personal accident insurance policy and employees compensation insurance. We also maintain a directors' and officers' management liability and company reimbursement insurance policy for all our Directors. Also see "Risk Factors—37. Our insurance coverage may not be adequate to protect us against all material risks." on page 44.

Real Property

Our Registered and Corporate Office and Bengaluru facility are located on land leased from the KIADB for a period of 99 years from June 19, 2015 spread across an area of approximately 235,000 square feet. Further, as at March 31, 2021, our Company had seven warehouses located in the states of Haryana, Uttarakhand, Maharashtra, Karnataka and Tamil Nadu in India. These warehouses are located on land leased from various third parties, including the KIADB, with the terms of the leases ranging from 33 months to 36 months. In addition, our Company also owns the land in Bengaluru on which its earlier manufacturing facility was located, which is currently idle and can be used for any future growth activities. Our Subsidiary's Pune facility is located on land leased from a third party for a period of nine years from June 15, 2013, spread across an area of approximately 68,350 square feet. Our Subsidiary also leases a warehouse in Tamil Nadu.

Also see "Risk Factors—17. Certain of our properties, including the land on which our Registered and Corporate Office and manufacturing facility in Bengaluru are located, are leased from the KIADB. Certain warehouses are also leased from third parties. We operate one of our warehouses pursuant to an arrangement with a customer. Failure to comply with the conditions of use of such land, renew existing leases, relocate our operations on commercially reasonable terms or continue the arrangement with our customer could adversely affect our business, operations and financial condition. We are also involved in a dispute with respect to a parcel of land owned by us." on page 35.

Corporate Social Responsibility

Our Company has adopted a corporate social responsibility policy ("CSR Policy") in accordance with the requirements of applicable law. Our Board has also constituted a CSR Committee. For further details, see "Our Management" on page 152.

The CSR Policy is aimed at demonstrating care for the community through a focus on education and skill development, health and wellness, environmental sustainability including biodiversity, energy and water conservation, among other things. Also embedded in this objective is support to the disadvantaged and marginalized sections of society by providing opportunities to improve their quality of life. Our Company has undertaken various active CSR initiatives to contribute to the community in which we have operations. We see our CSR strategy as a means of further aligning our business to the global sustainable development agenda.

Our Company's recent CSR initiatives include programs for:

• Education: Construction of an 'Anganwadi' school, construction of classrooms at a state government school and distribution of educational material.

- *Healthcare*: Sponsoring free eye surgery for under-privileged people, sponsoring treatment for poor and needy, promoting healthcare among children, women, elderly and differently abled, health research, sponsoring cancer treatment for a patient and sponsoring treatment to needy patients suffering from burns injury.
- Hunger eradication: Distribution of food to people in need at various places such as railway stations, bus stands, roads
 etc. through a campaign called "Let's Feed the Needy" and sponsoring mid-day meal to students through Akshay Patra
 Foundation.
- *COVID-19 pandemic relief*: Distribution of food packets to people in need in and around the premises of our Bengaluru facility for almost one month and contribution to the Prime Minister's Central Assistance and Relief in Emergency Situations Fund.
- Others: Programs for welfare of brick lane workers, training for paralympic athletes and setting up of reverse osmosis (RO) plant in a village.

Impact of the COVID-19 Pandemic

The current outbreak of a novel strain of coronavirus (COVID-19) has adversely impacted the global economy and has contributed to significant volatility in global financial markets and led to operational challenges. The World Health Organization declared the outbreak of COVID-19 as a public health emergency of international concern on January 30, 2020 and a pandemic on March 11, 2020. India imposed a nationwide lockdown beginning on March 25, 2020, which has been subject to successive extensions. While there have been multiple relaxations and calibrated easing of lockdown measures by the Government, lockdowns and other similar restrictions have been reintroduced by most state governments in India from time to time, including in the states of Karnataka and Maharashtra. Also see "Risk Factors—1. The coronavirus disease (COVID-19) and the measures taken by the Government to curb its spread could materially and adversely affect our business, financial condition and results of operations. The extent to which the COVID-19 pandemic will impact our business, operations and financial performance is uncertain and cannot be predicted." on page 24.

During Fiscal 2021, on account of the government restrictions in India due to COVID-19 pandemic, our Registered and Corporate Office and operations at our manufacturing facilities in Bengaluru was closed for a period of two weeks pursuant to the directives from the central/local authorities. On easing of restrictions imposed pursuant to the initial lockdown and upon classification of our Company under the essential services category prescribed by the state government, we resumed operations at our manufacturing facilities in a phased manner as per the Government of India and state government's directives after making arrangements to meet the government's requirements on sanitization, people movement and social distancing. We have published and implemented preventive measures for COVID-19, including in terms of our interactions with customers and suppliers.

Our Company has set up an Occupational Health Centre for monitoring possible cases of the pandemic and providing facilities for recovery. A full-time nurse has been deployed at our Bengaluru facility as part of this initiative. Our Subsidiary has set up an internal committee with senior management personnel to implement safety measures for COVID-19. Our Company has divided the entire organization into four zones to track and control the movement of workers. Our Company has also identified and deployed an "Emergency Response Team" to ensure disinfection of the workplace on a daily basis, ensure availability of PPE kits and disinfectants, monitor employees' health, maintain social distancing and create awareness to prevent the spread of the disease. A number of other measures have also been implemented, including social distancing, temperature checks for workers, sanitization of vehicles and premises, contact tracing and use of disposable utensils in canteens. Awareness programs and training are also regularly conducted.

The effects of the COVID-19 pandemic caused us to modify some of our business practices, including implementation of a work from home regime for certain executives, to the extent possible, and cancellation of physical participation in certain meetings, events and conferences, or substitution with virtual participation. During various lockdowns, we continued paying salaries/wages to all employees and outsourced manpower. The COVID-19 pandemic resulted in a slowdown in the automotive and consumer appliance industries as well as minor disruptions in the supply of raw materials from our domestic and international suppliers. Such disruptions in operations impacted our business performance during the first quarter of Fiscal 2021. While our Company was able to grow its overall business and operations, with a growth of 16.40% in revenue from operations to ₹2,516.16 million in Fiscal 2021 from ₹2,161.73 million in Fiscal 2020. However, operations of our Subsidiary were adversely impacted by the COVID-19 pandemic in Fiscal 2021.

There has been a second wave of COVID-19 in India since April 2021. As a result, our business and operations, as well as the business and operations of our customers and suppliers, were temporarily affected during this period. This may also affect the underlying assumptions and estimates with respect to demand for our products and services in the future or our ability to meet demands of our customers and may increase our costs of production. Given the continuously evolving nature of the pandemic, there is considerable uncertainty regarding any escalation of the impact of COVID-19 on the global and the Indian economy and industries in which our customers operate. Events beyond our control may unfold in the future, which makes it difficult for us to predict the impact that COVID-19 will have on us, our customers or suppliers in Fiscal 2022 and future operating periods and we continue to monitor its impact. We, however, believe that our Company will not experience the same effects on its business, operations and financial performance as a result of the second wave of COVID-19 compared to those that it did during

the first wave of COVID-19 in the first quarter of Fiscal 2021. The industries that we cater to may also experience comparatively improved business conditions in Fiscal 2022, according to the CRISIL Report.
139
137

KEY REGULATIONS AND POLICIES

Given below is an indicative summary of certain relevant laws and regulations as prescribed by the Government of India or State Governments which are applicable to our Company and our Subsidiary. The information in this section has been obtained from various legislations, including regulations promulgated by regulatory bodies, which are available in the public domain. The description of the applicable regulations as given below has been provided in a manner to provide general information to the investors and may not be exhaustive and is neither designed nor intended to be a substitute for professional legal advice. The statements below are based on the current provisions of applicable law, which are subject to change or modification by subsequent legislative, regulatory, administrative or judicial decisions.

We are a "design-to-delivery" aesthetics solutions provider with the ability to design, develop and manufacture a diverse product portfolio. We operate through our manufacturing facilities located in Bengaluru, Karnataka and Pune, Maharashtra. For further details, see "Our Business" on page 114.

Under the provisions of various Central Government and State Government statutes and legislations, our Company and our Subsidiary are required to obtain and periodically renew certain licenses or registrations and to seek statutory permissions to conduct our business and operations. For further details, see "Government and Other Approvals" on page 284.

Given below is a brief description of certain relevant legislations that are currently applicable to the business carried on by us.

I. Key Regulations applicable to our Company and Subsidiary

The key laws applicable to our Company and Subsidiary include:

Factories Act, 1948

The Factories Act, 1948, as amended (the "Factories Act"), defines a "factory" to cover any premises which employs 10 or more workers on any day of the preceding 12 months and in which a manufacturing process is carried on with the aid of power or any premises where at least 20 workers are employed, and where a manufacturing process is carried on without the aid of power. Each State Government has enacted rules in respect of the prior submission of plans and their approval for the establishment of factories and registration/licensing thereof. The Factories Act provides for imposition of fines and imprisonment of the manager and occupier of the factory in case of any contravention of the provisions of the Factories Act.

Shops and Establishments Legislations in various states

Under the provisions of local shops and establishments legislations applicable in the states in which establishments are set up, establishments are required to be registered as prescribed under the respective legislations. Such legislations regulate the working and employment conditions of the workers employed in shops and establishments including commercial establishments and provide for fixation of working hours, rest intervals, overtime, holiday, leave, termination of service, maintenance of shops and establishments and other rights and obligations of the employers and employee. Our locations/units have to be registered under the shops and establishments legislations of the state where they are located.

Legal Metrology Act, 2009 ("LM Act")

The LM Act seeks to establish and enforce standards of weights and measures, regulate trade and commerce in weights, measures and other goods which are sold or distributed by weight, measure or number and for matters connected therewith or incidental thereto. The LM Act makes it mandatory to obtain a license from the Controller of Legal Metrology by any person who manufactures sells or repairs any weight or measure. All weights or measures in use or proposed to be used in any transaction, are required to be verified and stamped at such place and during such hours as the Controller of Legal Metrology may specify, on payment of prescribed fees. Various penalties have been provided for contravention of the provisions of the LM Act. The penalty of using a non-standard weight or measure may attract a fine of up to $\ge 20,000$ and a subsequent offence may lead to penalties and imprisonment extending to three years along with fine. In case a person imports any weight or measure without being registered under the LM Act, he may be punished with fine which may extend to $\ge 25,000$. The LM Act also provides for provisions relating to compounding of offences.

Sale of Goods Act, 1930 (the "Sale of Goods Act")

The Sale of Goods Act governs contracts relating to sale of goods in India. The contracts for sale of goods are subject to the general principles of the law relating to contracts. A contract of sale may be an absolute one, or based on certain conditions. The Sale of Goods Act contains provisions in relation to the essential aspects of such contracts, including the transfer of ownership of the goods, delivery of goods, rights and duties of the buyer and seller, remedies for breach of contract and the conditions and warranties implied under a contract for sale of goods.

Motor Vehicles Act, 1988 ("MVA") and Central Motor Vehicles Rules, 1989 ("CMV Rules")

The MVA read with the CMV Rules is an umbrella legislation which regulates all aspects of road transport vehicles including licensing of drivers and conductors, registration of motor vehicles, control of motor vehicles through permits, licensing of driving schools, special provisions relating to state transport undertakings, traffic regulation and insurance. As per MVA and the CMV Rules, no person shall drive any motor vehicle in any public place or in any other place unless the vehicle is registered with the registering authority and the vehicle carries a registration mark displayed in the manner as specified in the MVA and the CMV Rules. The MVA and the CMV Rules also state that no person shall establish or maintain any driving school or establishment for imparting instructions for hire or reward in driving motor vehicles without a license in Form 11 granted by the licensing authority

Fire prevention and life safety measures

We are subject to the fire control and safety rules and regulations framed by the state governments of Maharashtra and Karnataka under the Maharashtra Fire Prevention & Life Safety Measure Act, 2006 and the Karnataka Fire Force Act, 1964 respectively.

Merchandise Exports from India Scheme ("MEIS")

The MEIS was introduced as a part of the 'Foreign Trade Policy' 2015-2020 ("FTP"), which is effective until September 30, 2021. The objective of MEIS is to promote the manufacture and export of notified goods or products by providing rewards to exporters. 'Duty Credit Scrips' are granted as reward and can be used for: (i) payment of customs duty for import of inputs or goods, and in case of defaults in export obligations; (ii) payment of central excise duties on domestic procurement of inputs or goods; and (iii) payment of composition fee or application fee under FTP, and for payment of value shortfall in export obligations, among other things.

The Directorate General of Foreign Trade ("**DGFT**") notified a list of products and corresponding list of export markets and rate of rewards, basis which rewards can be claimed. Reward is calculated on the basis of free on board ("**FOB**") value of exports. Further, exports of goods through courier or foreign post office using e-commerce, of FOB value up to Rs. 500,000 per consignment shall also be entitled for rewards under MEIS. In case the value of exports is more than Rs. 500,000 per consignment then the MEIS reward would be calculated basis FOB value of Rs. 500,000 only. The scheme also provides for categories of exports that are ineligible for grant of rewards.

Remission of Duties and Taxes on Exported Products Scheme ("RoDTEP Scheme")

The RoDTEP Scheme was implemented on January 1, 2021, to refund to exporters the embedded central, state and local duties/taxes that were not refunded under any other duty remission schemes. The refund will be credited in an exporter's ledger account with customs authorities and can be used to pay basic customs duty on imported goods. The credits can also be transferred to other importers.

The RoDTEP Scheme has been formulated to replace the existing MEIS.

Duty Drawback Scheme

Under Section 75 of Customs Act, 1962, the Central Government is empowered to grant duty drawback of the duty paid on imported goods which are used in the manufacture of exported goods. The Duty Drawback Scheme is a part of the FTP, which is effective until September 30, 2021. Under the scheme, customs and central excise duties chargeable on any imported materials or excisable materials used in the manufacture of exported goods, will be rebated.

Refund of duty is claimed as per all industry rates ("AIR"). AIRs are notified, generally every year by the Central Government in the form of a 'Drawback Schedule' based on the average quantity and value of inputs and duties (both customs and central excise) borne by export products. The AIR may be fixed as a percentage of FOB price of export product or as specific rates. All claims of duty drawback are filed with reference to the tariff items and description of goods given in the drawback schedule.

II. Key applicable intellectual property laws

The Copyright Act, 1957 ("Copyright Act")

The Copyright Act governs copyrights subsisting in original literary, dramatic, musical or artistic works, cinematograph films, and sound recordings, including computer programmes, tables and compilations including computer databases. Even while copyright registration is not a prerequisite for acquiring or enforcing a copyright in an otherwise copyrightable work, registration under the Copyright Act acts as a *prima facie* evidence of the particulars entered therein and helps expedite infringement proceedings and reduce delay caused due to evidentiary considerations.

Trade Marks Act, 1999 ("Trade Marks Act")

The Trade Marks Act provides for the application and registration of trademarks in India. The purpose of the Trade Marks Act is to grant exclusive rights to marks such as a brand, label, heading and to obtain relief in case of infringement of such marks. Application for the registration of trademarks has to be made Controller-General of Patents, Designs and Trade Marks who is a Registrar of Trademarks for the purposes of the Trade Marks Act. The Trade Marks Act prohibits registration of deceptively similar trademarks. It also provides for penalties for infringement, falsifying and falsely applying trademarks and using them to cause confusion among the public.

III. Environment Regulations

We are subject to various environment regulations as the operation of our establishments might have an impact on the environment in which they are situated. The basic purpose of the statutes given below is to control, abate and prevent pollution. In order to achieve these objectives, Pollution Control Boards ("PCBs"), which are vested with diverse powers to deal with water and air pollution, have been set up in each state. The PCBs are responsible for setting the standards for maintenance of clean air and water, directing the installation of pollution control devices in industries, and undertaking inspection to ensure that industries are functioning in compliance with the standards prescribed. These authorities also have the power of search, seizure, and investigation. As per the applicable state law, all industries are required to obtain consent orders from the PCBs. These consent orders are indicative of the fact that the industry in question is functioning in compliance with the pollution control norms and are required to be kept renewed.

The Environment Protection Act, 1986 (the "Environment Protection Act") and The Environment (Protection) Rules, 1986 (the "Environment Protection Rules")

The Environment Protection Act was enacted to act as an "umbrella" legislation designed to provide a framework for coordination of the activities of various central and state authorities established under previous laws. The Environment Protection Act authorises the Central Government to protect and improve environment quality, control, and reduce pollution.

The Environment Protection Rules framed under the Environment Protection Act lay down specific provisions regarding standards for emission or discharge of environmental pollutants, prohibition of carrying out industrial activities in certain geographical locations, procedures for function of environmental laboratories and submission of samples. The draft Environment (Protection) Amendment Rules, 2020 provide for regulations on use of membrane based water purification system which, if passed, shall be applicable to all filtration based purification or wastewater treatment system, where polymer based membrane is used and discarded at the end of its life.

Water (Prevention and Control of Pollution) Act, 1974 ("Water Act")

The Water Act prohibits the use of any stream or well for the disposal of polluting matter, in violation of the standards set down by the State Pollution Control Board ("State PCB"). The Water Act also provides that the consent of the State PCB must be obtained prior to opening of any new outlets or discharges, which are likely to discharge sewage or effluent. The Water Act prescribes specific amounts of fine and terms of imprisonment for various contraventions.

Air (Prevention and Control of Pollution) Act, 1981 ("Air Act")

The Air Act requires that any individual, industry or institution responsible for emitting smoke or gases by way of use of fuel or chemical reactions must apply in a prescribed form and obtain consent from the State PCB prior to commencing any activity. The consent may contain conditions relating to specifications of pollution control equipment to be installed. Within a period of four months after the receipt of the application for consent the State PCB shall, by order in writing and for reasons to be recorded in the order, grant the consent applied for subject to such conditions and for such period as may be specified in the order, or refuse consent. The Air Act prescribes penalties for contravention in terms of fine, imprisonment or both.

Hazardous and Other Wastes (Management and Transboundary Movement) Rules, 2016

Hazardous and Other Wastes (Management and Transboundary Movement) Rules, 2016, requires that every occupier of a facility who is engaged in handling of 'hazardous waste' and other wastes is required to obtain an authorization from State PCB. It places an obligation on the occupier to prevent, minimize, reuse, recycle, recover, utilize including co-processing, and safe disposal of the waste. It also makes the occupier responsible for safe and environmentally sound management of hazardous and other wastes. It makes the occupier liable for damages caused to environment or third parties. It also prescribes financial penalties for violation of provisions of the rules.

Plastic Waste Management Rules, 2016

Under the Plastic Waste Management Rules, 2016, all institutional generators of plastic waste, are required to *inter alia*, segregate and store the waste generated by them in accordance with the Solid Waste Management Rules, 2016, and handover segregated wastes to authorized waste processing or disposal facilities or deposition centers, either on its own or through the authorized waste collection agency.

E-waste (Management) Rules, 2016 ("E-Waste Rules")

The E-Waste Rules, apply to every manufacturer, producer, consumer, bulk consumer, collection centres, dealers, e-retailer, refurbisher, dismantler and recycler involved in manufacture, sale, transfer, purchase, collection, storage and processing of e-waste or electrical and electronic equipment listed in Schedule I appended to the E-Waste Rules. It also includes the components, consumables, parts, and spares which make the product operational.

The manufacturers, dealers, e-retailers, and refurbishers have been brought under the ambit of the E-Waste Rules to ensure that e-waste is effectively channelized and disposed of. The manufacturer has to undertake authorization from the concerned state pollution control board, collect the e-waste which is generated during the manufacturing process and channelize it for recycling or disposal, ensure that no damage is caused to the environment during storage and transportation of e-waste, maintain records of e-waste generated, and file annual returns to the concerned E-Waste Rules. The E-Waste Rules, have also prescribed the responsibilities of the dealer, refurbisher, and the state government to ensure that the e-waste is effectively channelized and disposed of.

Environment Impact Assessment Notification of 2006

The Ministry of Environment, Forests and Climate Change has notified the Environment Impact Assessment Notification of 2006 in September 2006. The notification makes it mandatory for various projects to get environment clearance.

IV. Labour legislations

In addition to the Factories Act, the employment of workers, depending on the nature of activity, is regulated by a wide variety of generally applicable labour laws. The following is an indicative list of labour laws which may be applicable to our Company due to the nature of the business activities:

- 1. Contract Labour (Regulation and Abolition) Act, 1970
- 2. Employees' Provident Funds and Miscellaneous Provisions Act, 1952
- 3. Employees' State Insurance Act, 1948
- 4. Minimum Wages Act, 1948
- 5. Payment of Bonus Act, 1965
- 6. Payment of Gratuity Act, 1972
- 7. Payment of Wages Act, 1936
- 8. Maternity Benefit Act, 1961
- 9. Industrial Disputes Act, 1947
- 10. Sexual Harassment of Women at Workplace (Prevention, Prohibition and Redressal) Act, 2013
- 11. The Industries (Development and Regulation) Act, 1951
- 12. Employees' Compensation Act, 1923
- 13. The Industrial Employment Standing Orders Act, 1946
- 14. The Child Labour (Prohibition and Regulation) Act, 1986
- 15. The Equal Remuneration Act, 1976
- 16. Apprentices Act, 1961 read with Apprenticeship Rules, 1992

The Occupational Safety, Health and Working Conditions Code, 2020 (enacted by the Parliament of India and assented to by the President of India) will come into force on such date as may be notified in the official gazette by the Central Government and different dates may be appointed for different provisions of the Occupational Safety, Health and Working Conditions Code, 2020. Once effective, it will subsume, inter alia, the Factories Act and the Contract Labour (Regulation and Abolition) Act, 1970.

The Code on Social Security, 2020 (enacted by the Parliament of India and assented to by the President of India) will come into force on such date as may be notified in the official gazette by the Central Government and different date may be appointed for different provisions of the Code on Social Security, 2020. Once effective, it will subsume, inter alia, the Employees' Compensation Act, 1923, the Employees' State Insurance Act, 1948, the Employees' Provident Funds and Miscellaneous Provisions Act, 1952, the Maternity Benefit Act, 1961 and the Payment of Gratuity Act, 1972.

The Code on Wages, 2019 (enacted by the Parliament of India and assented to by the President of India) will come into force on such date as may be notified in the official gazette by the Central Government and different date may be appointed for different provisions of the Code on Wages, 2019. Once effective, it will subsume the Equal Remuneration Act, 1976, the Minimum Wages Act, 1948, the Payment of Bonus Act, 1965 and the Payment of Wages Act, 1936.

The Industrial Relations Code, 2020 (enacted by the Parliament of India and assented to by the President of India) will come into force on such date as may be notified in the official gazette by the Central Government and different date may be appointed for different provisions of the Industrial Relations Code, 2020. Once effective, it will subsume the Trade Union Act, 1926, the Industrial Employment (Standing Orders) Act, 1946 and the Industrial Dispute Act, 1947.

V. Foreign Exchange Laws

Foreign Investment Regulations

Foreign investment in India is governed by the provisions of Foreign Exchange Management Act, 1999, as amended, along with the rules, regulations and notifications made by the Reserve Bank of India thereunder, and the consolidated FDI Policy, effective from October 15, 2020, issued by the DPIIT, and any modifications thereto or substitutions thereof, issued from time to time (the "Consolidated FDI Policy"). Under the current Consolidated FDI Policy, foreign direct investment in companies engaged in the manufacturing sector is permitted up to 100% of the paid-up share capital of such company under the automatic route, subject to compliance with certain prescribed pricing guidelines and reporting requirements.

Foreign Trade Regulations

Imports and exports are governed by the Foreign Trade (Development and Regulation) Act, 1992, as amended (the "FTDR") and the Export and Import Policy (the "EXIM Policy") formulated by the Central Government from time to time. FTDR provides for an Importer Exporter Code ("IEC") to be granted to those persons licensed

to carry out imports and exports, which may be suspended or cancelled in case of violation of the provisions of FTDR or the EXIM Policy.

Export Promotion Capital Goods Scheme, 2020

The Export Promotion Capital Goods Scheme (the "**EPCG Scheme**") provides that importers can benefit from reduced duties on the import of capital goods provided that they fulfil an export obligation to export a prescribed amount of their goods manufactured or services rendered (such amount being a multiple of the duty saved) within a specified period. Export obligations can be fulfilled by either through direct exports or through third parties. An EPCG authorization holder shall be liable to pay custom duties along with interest custom in the event of nonfulfillment of prescribed export obligations.

VI. Laws Relating to Taxation

In addition to the aforementioned material legislations which are applicable to our Company, some of the tax legislations that may be applicable to the operations of our Company include:

- 1. Income Tax Act 1961, the Income Tax Rules, 1962, as amended by the Finance Act in respective years;
- 2. Central Goods and Service Tax Act, 2017, the Central Goods and Service Tax Rules, 2017 and various state-wise legislations made thereunder;
- 3. The Integrated Goods and Service Tax Act, 2017 and rules thereof;

- 4. Customs and Central Excise Duties Drawback Rules, 2017;
- 5. Professional tax-related state-wise legislations;
- 6. Customs Act, 1962;
- 7. Customs Tariff Act, 1975;
- 8. Foreign Trade Policy 2015-20 as extended until March 31, 2021 vide Notification No 57/2015-20 dated March 31, 2020; and
- 9. Indian Stamp Act, 1899 and various state-wise legislations made thereunder.

HISTORY AND CERTAIN CORPORATE MATTERS

Brief history of our Company

Our Company was originally incorporated as a partnership firm in the name of "SJS Enterprises" pursuant to a deed of partnership dated June 10, 1987. Subsequently, pursuant to a deed of co-partnery dated March 25, 2005 and a certificate of incorporation dated June 21, 2005 issued by the RoC, SJS Enterprises was registered as a private limited company under the Companies Act, 1956 under Part IX of the Companies Act, 1956 in the name of "S.J.S. Enterprises Private Limited". Subsequently, our Company was converted into a public limited company, as approved by our Shareholders pursuant to a resolution dated April 28, 2021 and a fresh certificate of incorporation dated June 4, 2021 was issued by the RoC, consequent upon conversion, recording the change in the name of our Company to "S.J.S. Enterprises Limited".

Changes in the Registered Office

Except as disclosed below, there has been no change in registered office of our Company since the date of incorporation.

Date of change of Registered and	Details of change in the Registered and Corporate Office	Reasons for change in the Registered and Corporate Office
Corporate Office		Corporate Office
March 13, 2019	From No. 1, Thalagattapura, Kanakapura Main Road, Bangalore 560	Shift of our Registered and Corporate Office
	062, Karnataka, India to Sy. No. 28/P16 of Agra Village and Sy. No.	to move it closer to our manufacturing facility
	85/P6 of B.M. Kaval Village, Kengeri Hobli, Bangalore 560 062,	situated at Kengeri Hobli, Bengaluru and for
	Karnataka, India.	operational convenience
February 16, 2021	From Sy. No. 28/P16 of Agra Village and Sy. No. 85/P6 of B.M.	Rectification of the pin code of our Registered
	Kaval Village, Kengeri Hobli, Bangalore 560 062, Karnataka, India	and Corporate Office
	to Sy. No. 28/P16 of Agra Village and Sy. No. 85/P6 of B.M. Kaval	
	Village, Kengeri Hobli, Bangalore 560 082, Karnataka, India.	

Main objects of our Company

The main objects contained in our MoA are as follows:

- 1. "To carry on the business of manufacturers, providing of services or consultancy in relation to, dealers in, exporters and importers of all kinds of aesthetic, functional and/or decorative components, and human machine interface parts, for use in, or on, vehicles, appliances, machinery and equipment, products, furniture, home decoration items including, but not limited to, logos, decals, stickers, aluminium badges, in-mould labelling, in-mould decoration, optical plastics, chrome plated parts, appliques and overlays and to carry on the business of manufacturers, dealers in, exporters and importers of all kinds of machinery, products, components, tools, dies, fittings and raw materials required for all kinds of aesthetic, functional and/or decorative components, and human machine interface parts, for use in, or on, vehicles, appliances, machinery and equipment, products, furniture, home decoration items.
- 2. To carry on the business of printers in all its branches and kinds and to undertake printing orders specific to clients and for that purpose to establish printing press and deal with all kinds of printing material, equipment, machinery, special inks and the like.
- 3. To carry on the business of manufacturers of, dealers in, exporters, importers, distributors and stockiest of all kinds of inks, paints, waxes, resins synthetic resins, adhesive wax, glues, gums and compounds of all kinds and other formulations having adhesive properties and having commercial, domestic, industrial, packing and other applications."

The main objects as contained in our MoA enable our Company to carry on the business presently being carried out and proposed to be carried out by it.

Amendments to the MoA

Set out below are the amendments to our MoA in the last 10 years:

Date of Shareholders'	Particulars		
resolution/			
Effective date			
February 27, 2017	Clause V of the MoA was amended to reflect the increase in the authorized share capital of our Company from ₹30,000,000 divided into 3,000,000 equity shares of ₹10 each to ₹300,000,000 divided into 30,000,000 equity shares of ₹10 each.		
October 25, 2017	Clause V of the MoA was amended to reflect the increase in the authorized share capital of our Company from ₹300,000,000 divided into 30,000,000 equity shares of ₹10 each to ₹310,000,000 divided into 31,000,000 equity shares of ₹10 each.		

Date of	Particulars		
Shareholders'			
resolution/			
Effective date			
March 11, 2021	Clause V of the MoA was amended to reflect the increase in the authorized share capital of our Company from		
	₹310,000,000 divided into 31,000,000 equity shares of ₹10 each to ₹350,000,000 divided into 35,000,000 equity shares		
	of ₹10 each.		
April 28, 2021	Clause I of the MoA was amended to reflect the change in name of our Company from "S.J.S. Enterprises Private		
	Limited" to "S.J.S. Enterprises Limited" pursuant to conversion of our Company into a public limited company		
July 1, 2021	Clause I of the MoA was amended to align the main objects clauses of the MoA of our Company with the main business		
	and activities of our Company and the MoA was amended to align it with Table A of the Schedule I of the Companies		
	Act		

Major events and milestones of our Company

Calendar Year	Event
2021	Acquisition of Exotech
	Entry into chrome plating
2020	Entry into new product line - formed appliques segment
2018	New manufacturing facility commissioned with 235,000 sq. ft. area
	Entry into new product lines – IMD/ IML parts
2016	Entry into new product lines – aluminium badges
2015	Acquisition of majority stake by Evergraph
2010	Entry into new product lines in segments such as 3D lux badges
2006	Joint Venture with Serigraph, a US based commercial printing player
1987	Incorporated as a partnership firm in the name of "SJS Enterprises"

Awards, certifications, accreditations and recognitions received by our Company and our Subidiary

Calendar Year		Awards
2020	•	Received a certificate for "Great Workplace" in category of "Small and Mid-Sized Organizations" from Great Place to Work Institute, India.
2019	•	Received "Performance Award – Spare Delivery" from Suzuki Motorcyle India Private Limited.
	•	Received a certificate for "Great Workplace" in category of "Small and Mid-Sized Organizations" from Great Place to Work Institute, India.
	•	Received certificate for standard "IATF 16949:2016" for "Manufacture of Overlays, Logos, Name Plates, Dial Appliques, Self Adhesive Labels, In Mold Decoration and Injection Moulding Components" from TUV Rheinland Cert GmbH, Germany.
	•	Received certificate for standard "ISO 9001:2015" for "Manufacture of Overlays, Logos, Name Plates, Dial Appliques, Self Adhesive Labels, In Mold Decoration and Injection Moulding Components" from TUV Rheinland Cert GmbH, Germany.
	•	Received certificate for standard "ISO 14001:2015" for "Manufacture of Overlays, Logos, Name Plates, Dial Appliques, Self Adhesive Labels, In Mold Decoration and Injection Moulding Components" from TUV Rheinland Cert GmbH, Germany.
	•	Received certificate for standard "ISO 45001:2018" for "Manufacture of Overlays, Logos, Name Plates, Dial Appliques, Self Adhesive Labels, In Mold Decoration and Injection Moulding Components" from TUV Rheinland Cert GmbH, Germany.
	•	Received a "Gold" certificate for "Building Design and Construction: New Construction and Major Renovations" from Green Business Certification Inc.

Calendar Year		Awards
	•	Received the "Gold Award" from QCFI, Bengaluru chapter on Quality Concept.
	•	Awarded second position at the Second Zonal Kaizen Contest by ACMA (Southern Region).
2018	•	Received recognition for "Supply Chain Partnership" from Royal Enfield.
	•	Received the "Excellence Award" at the National Convention on Quality Concepts, Gwalior from QCFI.
	•	Received the "Gold Award" at the Chapter Convention on Quality Concept, Mysore.
	•	Awarded second position at the First Zonal Competition on Poka-Yoke by ACMA (Southern Region).
	•	Awarded third position at the First Zonal Kaizen Contest by ACMA (Southern Region).
	•	Awarded for "High Standard of Excellence" by John Deere.
2017	•	Received "Excellence Award for Cost" from Yamaha Motor India Group.
	•	Received "Whirlpool Supplier Award – Quality Excellence" from Whirlpool Corporation.
	•	Received "Certificate of Appreciation in recognition of Grade 'A' in Supplier Evaluation 2016".
	•	Received "Recognition Award" for valuable support and contribution from Honda.
	•	Received "Certificate of Appreciation in recognition of Grade A in Supplier Evaluation 2016" from Samsung.
2016	•	Received "Supplier Excellence Award" from Whirlpool Corporation.
	•	Received "Certificate of Appreciation for highest production of One Lakh Washers in September 2016" from Whirlpool Corporation.
	•	Received recognition for "Long-Standing Association" from Royal Enfield.
	•	Received the status of "One Star Export House" from Ministry of Commerce and Industry, Director General of Foreign Trade.
	•	Received the "Gold Award" from QCFI, Bengaluru chapter on Quality Concept.
	•	Received the "Gold Award" from QCFI at the Regional Convention on Quality Concept, Mysore.
	•	Received a "Certificate of Appreciation" from Mindarika Private Limited.
2015	•	Received "Excellence Award for Development" from Yamaha Motor India Group.
	•	Received "Award of Appreciation for Achieving 100% Delivery Rating" at Annual Supplier Conference 2015, from Uno Minda Group.
	•	Received "Vendor Performance Award – Cost Reduction Wave" from Suzuki Motorcycle India Private Limited.
2014	•	Received the "Gold Award" from QCFI, Bengaluru chapter at RCQC 2014
2013	•	Received "Best Supplier – Quality" from Toshiba Machine.
	•	Received "Certificate of Appreciation for Significant Contribution and Support Towards Localisation of Components" from Salcomp India.
	•	Received recognition for "Supply Chain Partnership" from Royal Enfield.
	•	Received the "Gold Award" from QCFI, Bengaluru chapter on Quality Concept.
2012	•	Received "Certificate of Appreciation for Significant Contribution and Support Towards Localisation of Components" from Salcomp India.
	•	Received "Recognition Award" for valuable support and contribution from Honda.

Time and cost over-runs

There have been no significant time and cost over-runs in the development, implementation of any of our plants or facilities, except in the ordinary course of business.

Defaults or re-scheduling/restructuring of borrowings

There have been no defaults or re-scheduling/ re-structuring in relation to borrowings availed by our Company from any financial institutions or banks.

Accumulated Profits or Losses

There are no accumulated profits and losses of our Subsidiary that are not accounted for by our Company in the Restated Financial Information.

Significant financial and strategic partners

As at the date of this Draft Red Herring Prospectus, our Company does not have any significant financial or strategic partners.

Details of guarantees given to third parties by our Promoter Selling Shareholders

Our Promoter Selling Shareholders have not given any guarantees to third parties on behalf of our Company.

Launch of key products or services, entry into new geographies or exit from existing markets

For details of key products or services launched by our Company, entry into new geographies or exit from existing markets, see "Our Business" on page 114.

Details regarding material acquisitions or divestments of business/ undertakings, mergers, amalgamations or any revaluation of assets, in the last 10 years

Except as disclosed below, our Company has not acquired any material business/ undertakings, and has not undertaken any mergers, amalgamations or any revaluation of assets, in the last 10 years.

Acquisition of Exotech pursuant to the Exotech SPA

The Exotech SPA was entered into among our Company, Exotech, Rajiv Kothari, Umesh Kothari and Exotech Exports and Investments Private Limited. On April 5, 2021, our Company acquired 100% equity shareholding of Exotech upon payment of consideration of ₹640.00 million, which was sourced primarily from sale of our Company's investments in mutual funds, pursuant to which Exotech became our Subsidiary. Our Company made this investment by acquiring from the existing shareholders of Exotech, 2,799,972 equity shares of ₹10 each held in its own name and 28 shares of ₹10 each held in the name of its nominee.

The representations and warranties provided by the sellers under the Exotech SPA in relation to Exotech pertain to, *inter-alia*, certain fundamental warranties, taxation matters, and certain other matters. The sellers have also provided fundamental representations and warranties in relation to, *inter-alia*, the power and authority of the sellers to execute the agreement, due authorization and execution of the agreement, delivery and performance of the agreement not conflicting with charter documents, applicable law, contracts and consents by which the sellers are bound and title to shares. Certain representations are qualified by the knowledge of the sellers or disclosures provided by the sellers.

Pursuant to the Exotech SPA, Rajiv Kothari has continued to be employed as the chief executive officer of Exotech in accordance with the terms of an employment agreement executed with Exotech.

The sellers have agreed to be jointly and severally liable for all indemnity claims which are received (i) in perpetuity for claims in relation to breach of fundamental warranties; (ii) within a period of seven years from the closing date for claims in relation to breach of tax warranties; and (iii) within a period of three years from the closing date for claims in relation to breach of all other warranties. Except in case of fraud, wilful misconduct, gross negligence, wilful breach of the Exotech SPA by the sellers and the breach of any fundamental warranties, the aggregate liability of the sellers towards our Company and Exotech (the "Exotech Indemnified Parties") is limited to 50% of the purchase price paid by our Company.

Other than in relation to certain specific indemnity matters, no indemnity claim can be made against the sellers unless the cumulative aggregate amount of the claim exceeds ₹25.00 million. If a claim exceeds this threshold, the sellers will indemnify the Indemnified Parties for the entire amount of the loss, and not just the loss in excess of the claim threshold. For calculation of the claim threshold, any individual claim which is less than ₹0.50 million is to be excluded and the sellers will not be liable for such loss.

Our Company has also agreed to indemnify the sellers for any breach of the Exotech SPA by our Company. Further, under the Exotech SPA, our Company and the sellers have agreed to non-compete and non-solicit obligations for a specified period after the termination of the agreement.

Holding Company

As at the date of this Draft Red Herring Prospectus, our Promoter, Evergraph is the holding company of our Company. For details, see "Our Promoters and Promoter Group" on page 169.

Our Subsidiary

As at the date of this Draft Red Herring Prospectus, our Company has one Subsidiary. Exotech has been categorised as a Material Subsidiary of our Company.

Exotech Plastics Private Limited ("Exotech")

Corporate Information

Exotech was incorporated on July 17, 1996 as a private limited company under the Companies Act, 1956. The CIN of Exotech is U25206MH1996PTC101162 pursuant to a certificate of incorporation issued by the Registrar of Companies, Maharashtra, Pune on December 18, 2009. The registered office of Exotech is located at Plot No. F-27 C, MIDC Ranjangaon Village Karegaon, Taluka Shirur, Pune 412 220, Maharashtra, India.

Nature of Business

Exotech is engaged in the business of, *inter alia*, manufacturing, assembling, producing, painting, chrome plating and other surface finishing processes for all types of components, spare parts, assemblies and accessories of plastic, and other materials including injection moulded items etc. for use in automotive, farm equipment, sanitary ware industry.

Capital Structure

The authorised share capital of Exotech is ₹38,000,000 divided into 3,800,000 equity shares of face value of ₹10 each. The issued, subscribed and paid up capital of Exotech is ₹28,000,000 divided into 2,800,000 equity shares of face value of ₹10 each.

Shareholding pattern

Our Company holds 2,799,972 equity shares of face value of ₹10 each (being 99.99% ownership in Exotech). Additionally, Sanjay Thapar, our Chief Executive Officer and Executive Director, holds 28 equity shares of face value of ₹10 each (being 0.001% of total share capital of Exotech) as a nominee, on behalf of our Company.

Joint Venture

As at the date of this Draft Red Herring Prospectus, our Company has no joint ventures.

Associate

As at the date of this Draft Red Herring Prospectus, our Company has no Associate Companies.

Shareholders' agreements and other agreements

Key terms of subsisting shareholders' agreements

Shareholders' agreement dated July 2, 2015 executed between our Company, Evergraph and K.A. Joseph, as amended on September 21, 2015 and September 14, 2020 ("S.J.S. Shareholders' Agreement")

Our Company has executed the S.J.S. Shareholders' Agreement, which sets out, *inter alia*, the *inter se* rights and obligations between our Promoters and provisions for the issue, transfer and disposal of the Equity Shares and management of our Company. Pursuant to the S.J.S. Shareholders' Agreement, our Shareholders have a pro rata pre-emptive right to subscribe to any further issue of securities by our Company. Further, so long as K.A. Joseph holds at least 10% of share capital of our Company, and his employment has not been terminated for cause, he has the rights to veto certain reserved matters. Each Promoter is also required to provide a right of first offer to the other Promoter in case it intends to transfer its shareholding in our Company. The S.J.S Shareholders' Agreement also includes, *inter alia*, board nomination rights, non-compete and non-solicit conditions applicable to K.A. Joseph and confidentiality and indemnity provisions.

The S.J.S Shareholders' Agreement was amended pursuant to the execution of the waiver and termination agreement dated July 1, 2021, executed between our Company, Evergraph and K.A. Joseph ("Waiver and Termination Agreement"). Pursuant to the said agreement, the parties have agreed that the S.J.S Shareholders' Agreement shall automatically stand terminated, without

any further action of the parties, from the date on which the Equity Shares are listed on a recognised stock exchange, pursuant to the Offer. However, (i) the right of K.A. Joseph to appoint two directors on the Board, so long as he holds at least 10% of the fully diluted share capital of our Company, and (ii) the right of Evergraph to appoint two directors on the Board, so long as it holds at least 10% of the fully diluted share capital of our Company, shall survive such termination, provided that approval of the shareholders of our Company, by way of a special resolution, is obtained post completion of this Offer, at the first shareholders' meeting held by our Company post completion of the Offer.

Letter agreement dated July 2, 2015 to record the mutual understanding between V. Srinivasan, S. Sivakumar, Daisy Joseph, K.A. Joseph, our Company and Evergraph ("Letter Agreement"), as amended by the waiver and termination letter dated July 6, 2021 entered into between Daisy Joseph, K.A. Joseph, Evergraph and our Company ("Waiver and Termination Letter")

The Letter Agreements sets out tag along and drag along rights held by the parties to the Letter Agreement. Pursuant to the Waiver and Termination Letter, Daisy Joseph, K.A., Joseph, Evergraph and our Company have agreed (i) to waive the tag along and drag along rights, and (ii) that the Letter Agreement shall automatically stand terminated on the date on which the Equity Shares are listed on a recognized stock exchange, pursuant to the Offer. Further, since V. Srinivasan and S. Sivakumar are not holding any Equity Shares, they are not bound by the terms of the Letter Agreement and were not required to execute the Waiver and Termination Letter.

Key terms of other subsisting material agreements

As on the date of this Draft Red Herring Prospectus, our Company has not entered into any material agreements other than in the ordinary course of business. For details on business agreements of our Company, see "Our Business" on page 114.

Agreements with Key Managerial Personnel, Directors, Promoters or any other employee

As on the date of this Draft Red Herring Prospectus, there are no agreements entered into by a Key Managerial Personnel or Director or any other employee of our Company, either by themselves or on behalf of any other person, with any shareholder or any other third party with regard to compensation or profit sharing in connection with dealings in the securities of our Company.

OUR MANAGEMENT

In terms of the Articles of Association, our Company is required to have not less than three Directors and not more than 15 Directors on the Board. As on the date of this Draft Red Herring Prospectus, our Board comprises of eight Directors including three executive directors, two non-executive Nominee Directors and three non-executive Independent Directors. Our Board includes one woman director.

The following table sets forth details regarding our Board of Directors as at the date of this Draft Red Herring Prospectus:

S. No.	Name, designation, address, occupation, date of birth, period and term of directorship and DIN	Age (years)	Other directorships
	Ramesh Chandra Jain	74	Frick India Limited;
	Designation: Chairman and Independent Director		Indoi Systems Private Limited;
	Address: No. 5305, DLF City, DLF Phase – 4, Galleria DLF – IV, Farrukhnagar, Gurgaon 122 009, Haryana, India		Kamdhenu Limited;
	Occupation: Professional		Modern Automotives Limited;
	Date of birth: December 22, 1946		The Hi-Tech Gears Limited; and
	Period and term : For a period of five years with effect from July 6, 2021 to July 5, 2026		The Hi-Tech Robotic Systemz Limited
	DIN: 00038529		
2.	K.A. Joseph	59	Exotech
	Designation: Managing Director		
	<i>Address:</i> No. 514, 1 st Cross, 12 th Main, 4 th Block, Koramangala, Bangalore 560 034, Karnataka, India		
	Occupation: Business		
	Date of birth : May 18, 1962		
	Period and term: For a period of five years with effect from April 1, 2020 to March 31, 2025		
	DIN : 00784084		
3.	Sanjay Thapar	62	Exotech; and
	Designation : Executive Director and Chief Executive Officer		• SCPL
	Address: A16, Padma Vilas Enclave, 18 Prince of Wales Drive, Wanwadi, Pune 411 040, Maharashtra, India		
	Occupation: Professional		
	Date of birth: January 8, 1959		
	Period and term: With effect from September 24, 2015 and eligible to retire by rotation		
	DIN : 01029851		
4.	Kevin K. Joseph	29	Nil
	Designation: Executive Director		
	<i>Address:</i> #514, 1 st Cross, 12 th Main, 4 th Block, Koramangala, Agara, Bangalore 560 034, Karnataka, India		
	Occupation: Business		
	Date of birth: March 9, 1992		
	Period and term: With effect from July 22, 2021 and eligible to retire by rotation		

S. No.	Name, designation, address, occupation, date of birth, period and term of directorship and DIN	Age (years)	Other directorships
2,00	DIN: 09206689	() 23222)	
5.	Kazi Arif Uz Zaman	50	Ascentios Advisors Private Limited
	Designation: Nominee Director*		
	<i>Address:</i> No. 34/4, 1 st Main 5 th Cross, Near Kothanur Bus stop, Anjanappa Layout, North Dr. Shivarama Karanth Nagar, Bangalore 560 077, Karnataka, India		
	Occupation: Professional		
	Date of birth: July 11, 1971		
	Period and term: With effect from September 24, 2015 and eligible to retire by rotation		
	DIN: 00237331		
6.	Vishal Sharma	42	Everhome India Private Limited;
	Designation: Nominee Director*		• Exotech;
	Address: A-148, Ground Floor, M2K Aura, Near Mayfield Gardens, Sector 47, Gurgaon 122 018, Haryana, India		Integris Health Private Limited
	Occupation: Professional		Interarch Building Products Private Limited;
	Date of birth: March 30, 1978		R&R Salons Private Limited; and
	Period and term: With effect from April 28, 2016 and eligible to retire by rotation		Transhealth Private Limited
	DIN : 01599024		
7.	Veni Thapar	50	RVR Corporate Consultancy Private Limited
	Designation: Non-Executive Independent Director		-
	<i>Address</i> : C-2/37, Safdarjung Development Area, South Delhi, Delhi 110 016, India		
	Occupation: Professional		
	Date of birth: January 11, 1971		
	Period and term : For a period of five years with effect from July 12, 2021 to July 11, 2026		
	DIN : 01811724		
8.	Matthias Frenzel	52	Nil
	Designation: Non-Executive Independent Director		
	Address: Lahälla 630, Kode 442 98, Sweden		
	Occupation: Professional		
	Date of birth: November 10, 1968		
	Period and term : For a period of five years with effect from July 6, 2021 to July 5, 2026		
	DIN: 09168925		

^{*} Kazi Arif Uz Zaman and Vishal Sharma are nominee directors appointed on behalf of Evergraph Holdings on our Board

Relationship between our Directors

Except Kevin K. Joseph, who is the son of K.A. Joseph, none of our Directors are related to each other.

Brief Biographies of Directors

Ramesh Chandra Jain is the Chairman and an Independent Director, of our Company. He holds a bachelor's (honors) degree in technology in mechanical engineering from the Indian Institute of Technology, Kharagpur and a master's degree in science (industrial engineering and administration) from the Cranfield Institute of Technology (now known as Cranfield University), United Kingdom. He has received the Society of British Aerospace Companies Prize in Aircraft Production, 1972-73 from the Cranfield University, United Kingdom. He has previously worked for 25 years in Eicher from where he retired as the group vice chairman. He has also worked in Hindustan Aeronautics Limited prior to Eicher.

He was the president of the Tractors Manufacturer Association, the chairman of the Confederation of Indian Industries, Haryana State Council and a director on various boards including, inter alia, Eicher Limited, Modern Steel Limited, Graziano Trasmissioni India Private Limited and Minda Sai Limited.

He has also previously been engaged by the Cabinet Secretariat to guide some of the Ministries of the Government of India in preparing their departmental strategies.

K.A. Joseph is the Managing Director of our Company. He holds a bachelor's degree in science from the Bangalore University and a post graduate diploma in business administration from the St. Joseph's College of Business Administration, Bangalore. He is one of the Promoters and co-founders of our Company. He has more than 34 years of experience in the aesthetics printing business. He leads the plant and manufacturing operations for our Company and has spearheaded our Company's technological and product innovation over the years. He has also helped design the new manufacturing facility into which our Company shifted its operations in 2018. He is also a director on the board of Exotech.

Sanjay Thapar is an Executive Director and Chief Executive Officer of our Company. He holds a first class (with distinction) bachelor's degree in science (mechanical engineering) from the Delhi College of Engineering, University of Delhi. He has over 30 years of experience in the automotive industry. He started his career with Tata Engineering and Locomotive Company Limited (now known as Tata Motors Limited). He was previously the president of Minda HUF Limited, the managing director of Minda Valeo Security Systems and the group chief strategy officer with the Ashok Minda Group. He leads the strategy, business development and finance functions for our Company and has played an instrumental role in formulating our sales strategy, building our customer base, deepening our customer relationships and developing new product offerings. He has led, and has shaped, our Company's product strategy and international business expansion in recent years.

Kevin K. Joseph is an Executive Director of our Company. He holds a bachelor's degree in mechanical engineering from the Visvesvaraya Technological University, Belgaum. He has previously worked with Tata Elxsi Limited as a senior design engineer and works at our Company as the Executive - Manufacturing.

Kazi Arif Uz Zaman is a Nominee Director of our Company. He holds a bachelor's degree of technology with honours in electrical engineering from the Indian Institute of Technology, Kharagpur and a post graduate diploma in management from the Indian Institute of Management, Ahmedabad. He is a chartered financial analyst (CFA) charter holder from the Association for Investment Management and Research (now known as CFA Institute, USA). He has over 25 years of experience and has previously worked with ANZ Grindlays Bank Limited/ Standard Chartered Grindlays Bank/ ANZ Capital Private Limited, ICICI Venture Funds Management Company Limited and Everstone Capital Advisors Private Limited where his last designation was managing director – private equity. He is presently a partner of GestAlt Network LLP.

Vishal Sharma is a Nominee Director of our Company. He holds a bachelor's degree in textile technology from the Indian Institute of Technology, Delhi and a post graduate programme in management from the Indian School of Business, Hyderabad. He is currently the managing director – investments and operations with Everstone Capital Advisors Private Limited. He has previously worked with Sapient Corporation (now known as Publicis Sapient) (a division of TLG India Private Limited) and Boston Consulting Group (India) Private Limited.

Veni Thapar is a Non-Executive Independent Director of our Company. She holds a bachelor's degree in commerce (honours) from the University of Delhi. She is a fellow member of the Institute of Chartered Accountants of India, has passed the final exam held by the Institute of Cost Accountants of India to qualify as a cost accountant and is a certified information systems auditor from the Information Systems and Audit Control Association. Further, she has completed the post qualification course in information systems audit from the Institute of Chartered Accountants of India. She is presently a partner of V K Thapar & Company, Chartered Accountants and is on the Board of Governors of the Indian Institute of Corporate Affairs for her second term. She has been on the board of Bank of India as a part-time, non-official director under the chartered accountant category.

Matthias Frenzel is a Non-Executive Independent Director of our Company. He holds a diploma engineering (FH) in mechanical engineering – material technology from the Technical College, Berlin and a master's degree in business administration from the Düsseldorf Business School GmbH. He has previously worked as the director (mechanics, electromechanics procurement supplier quality) with Visteon Electronics Germany GmbH, S-Y Systems Technologies Europe GmbH and Johnson Controls GmbH.

Confirmations

None of our Directors is, or was a director of any listed company during the last five years preceding the date of this Draft Red Herring Prospectus, whose shares have been, or were suspended from being traded on any of the stock exchanges during the term of their directorship in such company.

None of our Directors is, or was a director of any listed company which has been, or was delisted from any stock exchange during the term of their directorship in such company.

No consideration in cash or shares or otherwise has been paid or agreed to be paid to any of our Directors or to the firms or companies in which they are interested by any person either to induce them to become or to help them qualify as a Director, or otherwise for services rendered by them or by the firm or company in which they are interested, in connection with the promotion or formation of our Company.

None of our Directors have any interest in any property acquired in the three years preceding the date of this Draft Red Herring Prospectus or proposed to be acquired by our Company or in any transaction by our Company for acquisition of land, construction of building or supply of machinery.

Terms of appointment of Directors

1. Executive Directors:

K.A. Joseph

K.A. Joseph was first appointed as a Managing Director on the Board pursuant to a Board resolution dated May 7, 2015 and was re-appointed as a Managing Director for a period of five years with effect from April 1, 2020 pursuant to Board resolution dated June 24, 2020. He was paid a total remuneration of ₹24.12 million in Fiscal 2021. Our Board pursuant to a resolution dated June 24, 2020 approved the following remuneration payable to him for Fiscal 2021:

Remuneration	₹24.12 million per annum
Benefits	Car facility, loan facility, telecommunication facility and re-imbursement of hospitalization and major
	expenses (including mediclaim insurance premium)

Our Board and the Shareholders, pursuant to resolutions dated July 12, 2021 and July 22, 2021, respectively, have approved the following remuneration payable to him for Fiscal 2022:

Remuneration	₹26.53 million per annum
Benefits	Car facility, loan facility, telecommunication facility, travelling allowance, re-imbursement of
	hospitalization and major expenses (including mediclaim insurance premium) and re-imbursement of all
	other expenses actually and properly incurred by him in the course of discharging his official duties

Sanjay Thapar

Sanjay Thapar was appointed as an Executive Director on the Board pursuant to a Board resolution dated September 24, 2015 and Shareholder's resolution dated September 16, 2016. He was paid a total remuneration of ₹24.12 million in Fiscal 2021. Our Board pursuant to resolution dated June 24, 2020 approved the following remuneration payable to him for Fiscal 2021:

Remuneration	₹24.12 million per annum
Benefits	Company provided accommodation, car and air travel expenses

Our Board and the Shareholders, pursuant to resolutions dated July 12, 2021 and July 22, 2021, respectively, read with his employment agreement dated July 12, 2021 have approved the following remuneration payable to him for Fiscal 2022:

Remuneration	₹26.53 million per annum
Benefits	Car facility, loan facility, telecommunication facility, travelling allowance, re-imbursement of
	hospitalization and major expenses (including mediclaim insurance premium) and re-imbursement of all
	other expenses actually and properly incurred by him in the course of discharging his official duties

Kevin K. Joseph

Kevin K. Joseph was appointed as an Executive Director on the Board pursuant to a Board resolution dated July 19, 2021 and Shareholder's resolution dated July 22, 2021. As Kevin K. Joseph was appointed on our Board post March 31, 2021, he did not receive any remuneration from our Company during Fiscal 2021 as a director. Our Board and the

Shareholders, pursuant to resolutions dated July 19, 2021 and July 22, 2021, respectively, have approved the following remuneration payable to him for Fiscal 2022:

Remuneration	₹0.10 million per annum
Benefits In accordance with our Company's rules	

2. Independent Directors:

Our Non-Executive Directors are not entitled to any remuneration from our Company.

Pursuant to the Board resolution dated July 6, 2021 read with the appointment letters each dated July 20, 2021 for Ramesh Chandra Jain and Matthias Frenzel and Board resolution dated July 12, 2021 read with appointment letter dated July 20, 2021 for Veni Thapar, the Independent Directors are entitled to receive sitting fees within the limits prescribed under the Companies Act, 2013, and the rules made thereunder in the following manner:

Sl. No.	Remuneration per meeting	Amount (₹ in million)	
		Chairman	Member
1.	Board meeting	0.10	0.10
2.	Audit Committee meeting	0.10	0.07
3.	Nomination and Remuneration Committee meeting	0.07	0.05
4.	Stakeholders' Relationship Committee meeting	0.07	0.05
5.	Corporate Social Responsibility Committee meeting	0.07	0.05
6.	Risk Management Committee meeting	0.07	0.05

3. Nominee Director

Kazi Arif Uz Zaman and Vishal Sharma, Nominee Directors of Evergraph Holdings on our Board are not entitled to any remuneration from our Company. However, Kazi Arif Uz Zaman was paid ₹3.5 million for his services as a management consultant to our Company in Fiscal 2021. For details, see "-Interests of Directors" on page 156.

Arrangement or understanding with major Shareholders, customers, suppliers or others

Except for Kazi Arif Uz Zaman and Vishal Sharma, who are nominee directors of Evergraph Holdings on our Board, nominated pursuant to the S.J.S. Shareholders' Agreement, there are no arrangements or understandings with the major shareholders, customers, suppliers or others, pursuant to which any of our Directors was appointed as a director.

Shareholding of Directors in our Company

As per our Articles of Association, our Directors are not required to hold any qualification shares.

The shareholding of the Directors of our Company as on the date of filing of this Draft Red Herring Prospectus is set forth below:

S. No.	Name of the Director	Number of Equity Shares	Pre-Offer (%)
1.	K.A. Joseph	6,311,760	20.74
3.	Kevin K. Joseph	100	Negligible
2.	Sanjay Thapar*	5	Negligible

Sanjay Thapar owns 345,939 Equity Shares in our Company, indirectly through SCPL, a company promoted and jointly owned by him

Except Sanjay Thapar who holds 450,000 employee stock options, none of our Directors hold any employee stock options of our Company. For details, see "Capital Structure" on page 72.

Interests of Directors

Other than K.A. Joseph, our Directors have no interest in the promotion of our Company. For details on the interest of K.A.

Joseph in our Company, see "Our Promoters and Promoter Group" on page 169.

All Directors may be deemed to be interested to the extent of their and their relatives' shareholding in our Company, if any and the distributions and dividend thereon, fees payable to them for attending meetings of our Board as well as to the extent of other remuneration and reimbursement of expenses payable to them under our Articles of Association, and to the extent of remuneration paid to them for services rendered as an officer or employee of our Company. Kazi Arif Uz Zaman was appointed as a management consultant to our Company pursuant to an engagement letter dated January 19, 2021 ("Engagement") for providing management consultancy services by assisting our Company in the acquisition of our Subsidiary, Exotech. He received a remuneration of ₹3.50 million subject to applicable taxes as consideration for his services. This Engagement terminated on the completion of the acquisition of Exotech.

Except as stated in "Other Financial Information- Related Party Transactions" and "Our Promoter and Promoter Group" on pages 232 and 169, and as disclosed in this section, our Directors do not have any other interest in our business.

The Directors may also be regarded as interested in the Equity Shares, if any, held by them or that may be subscribed by or allotted to the companies, firms and trusts, in which they are interested as directors, members, partners, trustees and promoters, pursuant to this Offer.

Except to the extent K.A. Joseph is interested in our Company for the transfer of the land located at survey no. 5/11 (old survey no. 5/1), Thalaghattapura Village, Uttarahalli Hobli, Bangalore South Taluk to the Company in 2001 (for details of the ongoing litigation pertaining to this land, see "Outstanding Litigation and Material—Litigation against K.A. Joseph"), none of our Directors have any interest in any property acquired or proposed to be acquired of the Company or by the Company.

Except for dividends paid to our Directors, K.A. Joseph, Sanjay Thapar and Kevin K. Joseph, in their capacity as Shareholders of our Company, no amount or benefit has been paid or given within the two preceding years or is intended to be paid or given to any of our Directors except the normal remuneration for services rendered as Directors.

No loans have been availed by our Directors from our Company.

None of the Directors is party to any bonus or profit-sharing plan of our Company other than the performance linked incentives given to each of the Directors.

One of our Promoters, Evergraph, has executed a letter agreement dated May 3, 2017 as amended on July 26, 2021 (the "Letter Agreement"), with Sanders Consulting, a company promoted and jointly owned by our Executive Director and CEO, Sanjay Thapar, pursuant to which Sanders Consulting provides non-binding strategic and operational advice to Evergraph, including in relation to its activities and investments in the industrial graphics sector. Pursuant to the Letter Agreement, Evergraph has agreed to pay to Sanders Consulting, an amount calculated in accordance with the computation methodology provided under the Letter Agreement with respect to the Equity Shares sold by Evergraph prior to or as a part of the Offer. Such payment shall be made any day after the filing of this DRHP with SEBI but one day prior to the listing and trading of our Equity Shares on the Stock Exchanges pursuant to the Offer, and the computation methodology is based, inter alia, on a preferred rate of return (as specified under the Letter Agreement) and the aggregate sale consideration received by Evergraph on such sale of Equity Shares.

Further, the Letter Agreement provides for the payment of an incremental amount by Evergraph to Sanders Consulting, based on the aforesaid computation methodology (upon completion of sale of all or a portion of the Equity Shares held by Evergraph), subject to receipt of approvals in accordance with Regulation 26(6) of the SEBI Listing Regulations, including approval of the public shareholders of our Company, at the first general meeting of our Company, post commencement of trading of our Equity Shares pursuant to the Offer.

Changes in the Board in the last three years

Name	Date of Appointment/ Change/Cessation	Reason
Kevin K. Joseph	July 22, 2021*	Appointment as Executive Director
Veni Thapar	July 22, 2021**	Appointment as Non-Executive Independent Director
Matthias Frenzel	July 22, 2021#	Appointment as Non-Executive Independent Director
Ramesh Chandra Jain	July 22, 2021#	Appointment as Non-Executive Independent Director

^{*}Kevin K. Joseph was appointed as an additional Director pursuant to board resolution dated July 19, 2021

Borrowing Powers of Board

Pursuant to our Articles of Association, and in accordance with the provisions of the Companies Act and the rules made thereunder, our Board is authorised to raise or borrow such monies which together with the money already borrowed does not exceed the paid-up share capital and free reserves of our Company

^{**}Veni Thapar was appointed as an additional Director pursuant to board resolution dated July 12, 2021

Matthias Frenzel and Ramesh Chandra Jain were appointed as additional Directors pursuant to board resolution dated July 6, 2021#

Corporate Governance

The corporate governance provisions of the Listing Regulations will be applicable to us immediately upon the listing of the Equity Shares on the Stock Exchanges. We are in compliance with the corporate governance requirements and the requirements of the applicable regulations, including the Listing Regulations, the Companies Act and the SEBI ICDR Regulations, particularly in respect of corporate governance including constitution of the Board and committees thereof and formulation of policies. The corporate governance framework is based on an effective independent Board, separation of the Board's supervisory role from the executive management team and constitution of the Board committees, as required under law.

Our Board has been constituted in compliance with the Companies Act and the Listing Regulations and the guidelines issued thereunder from time to time. Our Board comprises eight Directors including, five non-executive Directors (including three independent Directors) and three whole-time executive Director. Our Board includes one woman director.

Our Board of Directors functions either as a full board or through various committees constituted to oversee specific operational areas. The executive management provides our Board of Directors detailed reports on its performance periodically.

Committees of the Board

Audit Committee

The members of the Audit Committee are:

- 1. Veni Thapar, Chairperson;
- 2. Ramesh Chandra Jain; and
- 3. Vishal Sharma

The Audit Committee was constituted by the Board of Directors at their meeting held on July 12, 2021. The scope and function of the Audit Committee is in accordance with Section 177 of the Companies Act, 2013 and the Listing Regulations.

The terms of reference of the Audit Committee include:

- 1. Oversight of the Company's financial reporting process and the disclosure of its financial information to ensure that the financial statement is correct, sufficient and credible;
- 2. Recommendation to the Board for appointment, replacement, reappointment, remuneration and terms of appointment of auditors of the Company;
- 3. Approval of payment to statutory auditors for any other services rendered by the statutory auditors;
- 4. Reviewing, with the management, the annual financial statements and auditor's report thereon before submission to the Board for approval, with particular reference to:
 - a) Matters required to be included in the director's responsibility statement to be included in the Board's report, in terms of Section 134(3)(c) of the Companies Act, 2013, as amended;
 - b) Changes, if any, in accounting policies and practices and reasons for the same;
 - c) Major accounting entries involving estimates based on the exercise of judgment by management;
 - d) Significant adjustments made in the financial statements arising out of audit findings;
 - e) Compliance with listing and other legal requirements relating to financial statements;
 - f) Disclosure of any related party transactions; and
 - g) Qualifications and modified opinion(s) in the draft audit report.
- 5. Reviewing, with the management, the quarterly, half-yearly and annual financial statements before submission to the Board for approval;
- 6. Examination of the financial statement and auditor's report thereon;
- 7. Monitoring the end use of funds raised through public offers and related matters;
- 8. Reviewing, with the management, the statement of uses/application of funds raised through an issue (public issue, rights issue, preferential issue, etc.), the statement of funds utilized for purposes other than those stated in the offer document/prospectus/notice and making appropriate recommendations to the Board to take up steps in this matter;

- 9. Reviewing and monitoring the auditor's independence and performance, and effectiveness of audit process;
- 10. Approval or any subsequent modification of transactions of the Company with related parties;
- 11. Scrutiny of inter-corporate loans and investments;
- 12. Valuation of undertakings or assets of the Company, wherever it is necessary;
- 13. Evaluation of internal financial controls and risk management systems;
- 14. Reviewing, with the management, performance of statutory and internal auditors, adequacy of the internal control systems;
- 15. Reviewing the adequacy of internal audit function, if any, including the structure of the internal audit department, staffing and seniority of the official heading the department, reporting structure coverage and frequency of internal audit:
- 16. Discussion with internal auditors of any significant findings and follow up thereon;
- 17. Reviewing the findings of any internal investigations by the internal auditors into matters where there is suspected fraud or irregularity or a failure of internal control systems of a material nature and reporting the matter to the Board;
- 18. Discussion with statutory auditors, internal auditors, secretarial auditors and cost auditors before the audit commences, about the nature and scope of audit as well as post-audit discussion to ascertain any area of concern;
- 19. To look into the reasons for substantial defaults in the payment to the depositors, debenture holders, shareholders (in case of non-payment of declared dividends) and creditors;
- 20. To review the functioning of the whistle blower mechanism;
- 21. Approval of appointment of chief financial officer, or any other person heading the finance function or discharging that function, after assessing the qualifications, experience and background, etc. of the candidate;
- 22. Ensuring that an information system audit of the internal systems and process is conducted at least once in two years to assess operational risks faced by the Company;
- 23. Establishing a vigil mechanism/ whistle blower policy for directors and employees to report their genuine concerns or grievances;
- 24. Consider and comment on rationale, cost-benefits and impact of schemes involving merger, demerger, amalgamation etc., on the listed entity and its shareholders;
- 25. Reviewing the utilization of loan and/or advances from investment by the holding company in the subsidiary exceeding ₹100 crore or 10% of the asset size of the subsidiary, whichever is lower including existing loans / advances / investments; and
- 26. Carrying out any other function as may be required / mandated by the Board from time to time and/ or mandated as per the provisions of the Securities and Exchange Board of India (Listing Obligations and Disclosure Requirements) Regulations, 2015, as amended, the Companies Act, 2013, as amended (including Section 177), the listing agreements to be entered into between the Company and the respective stock exchanges on which the equity shares of the Company are proposed to be listed and/or any other applicable laws.

The Audit Committee shall mandatorily review the following information:

- 1. management discussion and analysis of financial condition and results of operations;
- 2. statement of significant related party transactions (as defined by the Audit Committee), submitted by management;
- 3. management letters / letters of internal control weaknesses issued by the statutory auditors;
- 4. internal audit reports relating to internal control weaknesses;
- 5. the appointment, removal and terms of remuneration of the internal auditor shall be subject to review by the Audit

Committee: and

- 6. the examination of the financial statements and the auditors' report thereon; and
- 7. statement of deviations as and when becomes applicable:
 - (a) quarterly statement of deviation(s) submitted to stock exchange(s) in terms of Regulation 32(1) of the Securities and Exchange Board of India (Listing Obligations and Disclosure Requirements) Regulations, 2015, as amended.
 - (b) Annual statement of funds utilized for purposes other than those stated in the offer document/prospectus/notice in terms of Regulation 32(7) of the Securities and Exchange Board of India (Listing Obligations and Disclosure Requirements) Regulations, 2015, as amended.

The powers of the Audit Committee will include the following:

- 1. to investigate activity within its terms of reference;
- 2. to seek information from any employees;
- 3. to obtain outside legal or other professional advice; and
- 4. to secure attendance of outsiders with relevant expertise, if it considers necessary

The Audit Committee is required to meet at least four times in a year and not more than 120 days are permitted to elapse between two meetings under the terms of the Listing Regulations.

Nomination and Remuneration Committee

The members of the Nomination and Remuneration Committee are:

- 1. Veni Thapar, Chairperson;
- 2. Kazi Arif Uz Zaman
- 3. Ramesh Chandra Jain; and
- 4. Vishal Sharma

The Nomination and Remuneration Committee was constituted by the Board of Directors at their meeting held on July 12, 2021. The scope and function of the Nomination and Remuneration Committee is in accordance with Section 178 of the Companies Act, 2013 and the Listing Regulations.

The terms of reference of the Nomination and Remuneration Committee include:

1. Formulating the criteria for determining qualifications, positive attributes and independence of a director and recommend to the Board a policy relating to, the remuneration of the directors, key managerial personnel and other employees;

The Nomination and Remuneration Committee, while formulating the above policy, should ensure that:

- (a) the level and composition of remuneration be reasonable and sufficient to attract, retain and motivate directors of the quality required to run the Company successfully;
- (b) relationship of remuneration to performance is clear and meets appropriate performance benchmarks; and
- (c) remuneration to directors, key managerial personnel and senior management involves a balance between fixed and incentive pay reflecting short and long term performance objectives appropriate to the working of the Company and its goals;
- 2. Formulating criteria for evaluation of performance of independent directors and the Board;
- 3. Devising a policy on diversity of Board;
- 4. Identifying persons who are qualified to become directors and who may be appointed in senior management in accordance with the criteria laid down, and recommend to the Board their appointment and removal and carrying out evaluation of every director's performance and specifying the manner for effective evaluation of performance of Board, its committees and individual directors, to be carried out either by the Board, by the Nomination and Remuneration Committee or by an independent external agency and reviewing its implementation and compliance;
- 5. Extending or continuing the term of appointment of the independent director, on the basis of the report of performance evaluation of independent directors;

- 6. Recommending to the Board, all remuneration, in whatever form, payable to senior management;
- 7. Administering, monitoring and formulating detailed terms and conditions of the Company's ESOP plan;
- 8. Performing such functions as are required to be performed by the compensation committee under the Securities and Exchange Board of India (Share Based Employee Benefits) Regulations, 2014, as amended;
- 9. Engaging the services of any consultant/professional or other agency for the purpose of recommending compensation structure/policy;
- 10. Analyzing, monitoring and reviewing various human resource and compensation matters;
- 11. Reviewing and approving compensation strategy from time to time in the context of the then current Indian market in accordance with applicable laws;
- 12. Framing suitable policies and systems to ensure that there is no violation, by an employee of any applicable laws in India or overseas, including:
 - (a) The Securities and Exchange Board of India (Prohibition of Insider Trading) Regulations, 2015, as amended; or
 - (b) The Securities and Exchange Board of India (Prohibition of Fraudulent and Unfair Trade Practices relating to the Securities Market) Regulations, 2003, as amended;
- 13. Carrying out any other function as may be required/ mandated by the Board from time to time and/ or mandated as per the provisions of the Securities and Exchange Board of India (Listing Obligations and Disclosure Requirements) Regulations, 2015, the Companies Act, 2013, each as amended, the listing agreements to be entered into between the Company and the respective stock exchanges on which the equity shares of the Company are proposed to be listed and/or any other applicable laws; and
- 14. Performing such other functions as may be necessary or appropriate for the performance of its duties.

Stakeholders' Relationship Committee

The members of the Stakeholders' Relationship Committee are:

- 1. Matthias Frenzel, *Chairman*;
- 2. K.A Joseph
- 3. Kazi Arif Uz Zaman; and
- 4. Sanjay Thapar

The Stakeholders' Relationship Committee was constituted by the Board of Directors at their meeting held on July 12, 2021. The scope and function of the Stakeholders' Relationship Committee is in accordance with Section 178 of the Companies Act, 2013 and the Listing Regulations.

The terms of reference of the Stakeholders' Relationship Committee are as follows:

- 1. To resolve the grievances of the security holders of the Company including complaints related to transfer/transmission of shares, non-receipt of annual report, non-receipt of declared dividends, issue of new/duplicate certificates, general meetings etc. and assisting with quarterly reporting of such complaints;
- 2. To review measures taken for effective exercise of voting rights by shareholders;
- 3. To review adherence to the service standards adopted by the Company in respect of various services being rendered by the registrar and share transfer agent;
- 4. To review the various measures and initiatives taken by the Company for reducing the quantum of unclaimed dividends and ensuring timely receipt of dividend warrants/annual reports/statutory notices by the shareholders of the Company;
- 5. To formulate procedures in line with the statutory guidelines to ensure speedy disposal of various requests received from shareholders from time to time;

- 6. To approve, register, refuse to register transfer or transmission of shares and other securities;
- 7. To sub-divide, consolidate and/or replace any share or other securities certificate(s) of the Company;
- 8. To issue duplicate share or other security(ies) certificate(s) in lieu of the original share/security(ies) certificate(s) of the Company; and
- 9. Carrying out such other functions as may be specified by the Board from time to time or specified/provided under the Companies Act, 2013 or the Securities and Exchange Board of India (Listing Obligations and Disclosure Requirements) Regulations, 2015, each as amended or by any other regulatory authority.

Corporate Social Responsibility Committee

The members of the corporate social responsibility committee are:

- 1. Matthias Frenzel, *Chairman*;
- 2. K.A Joseph;
- 3. Sanjay Thapar;
- 4. Vishal Sharma; and
- 5. Veni Thapar

The Corporate Social Responsibility Committee was first constituted by a meeting of the Board of Directors held on April 7, 2014 and last reconstituted on July 12, 2021. The terms and reference of the Corporate Social Responsibility Committee include the following:

- 1. Formulation of a corporate social responsibility policy to the Board, indicating the activities to be undertaken by the Company in areas or subjects specified in the Companies Act, 2013. The activities should be within the list of permitted activities specified in the Companies Act, 2013 and the rules thereunder;
- 2. Recommending the amount of expenditure to be incurred, amount to be at least 2% of the average net profit of the Company in the three immediately preceding financial years or where the Company has not completed the period of three financial years since its incorporation, during such immediately preceding financial years;
- 3. Instituting a transparent monitoring mechanism for implementation of the corporate social responsibility projects or programs or activities undertaken by the Company;
- 4. Monitoring the corporate social responsibility policy from time to time and issuing necessary directions as required for proper implementation and timely completion of corporate social responsibility programmes;
- 5. Identifying corporate social responsibility policy partners and corporate social responsibility policy programmes;
- 6. Identifying and appointing the corporate social responsibility team of the Company including corporate social responsibility manager, wherever required; and
- 7. Performing such other duties and functions as the Board may require the corporate social responsibility committee to undertake to promote the corporate social responsibility activities of the Company or as may be required under applicable laws.

Risk Management Committee

The members of the Risk Management Committee are:

- 1. Sanjay Thapar, Chairman;
- 2. Vishal Sharma; and
- 3. Veni Thapar

The Risk Management Committee was constituted by the Board of Directors at their meeting held on July 12, 2021. The terms

and reference of the Risk Management Committee include the following:

- 1. To formulate a detailed risk management policy which shall include:
 - (a) A framework for identification of internal and external risks specifically faced by the listed entity, in particular including financial, operational, sectoral, sustainability (particularly, ESG related risks), information, cyber security risks or any other risk as may be determined by the Risk Management Committee.
 - (b) Measures for risk mitigation including systems and processes for internal control of identified risks.
 - (c) Business continuity plan.
- 2. To ensure that appropriate methodology, processes and systems are in place to monitor and evaluate risks associated with the business of the Company;
- 3. To monitor and oversee implementation of the risk management policy, including evaluating the adequacy of risk management systems;
- 4. To periodically review the risk management policy, at least once in two years, including by considering the changing industry dynamics and evolving complexity;
- 5. To keep the board of directors informed about the nature and content of its discussions, recommendations and actions to be taken; and
- 6. The appointment, removal and terms of remuneration of the Chief Risk Officer (if any) shall be subject to review by the Risk Management Committee.

IPO Committee

The members of the IPO committee are:

- 1. K. A Joseph, *Chairman*;
- 2. Sanjay Thapar; and
- 3. Vishal Sharma

The IPO Committee was constituted by a meeting of the Board of Directors held on July 6, 2021. The terms and reference of the IPO Committee include the following:

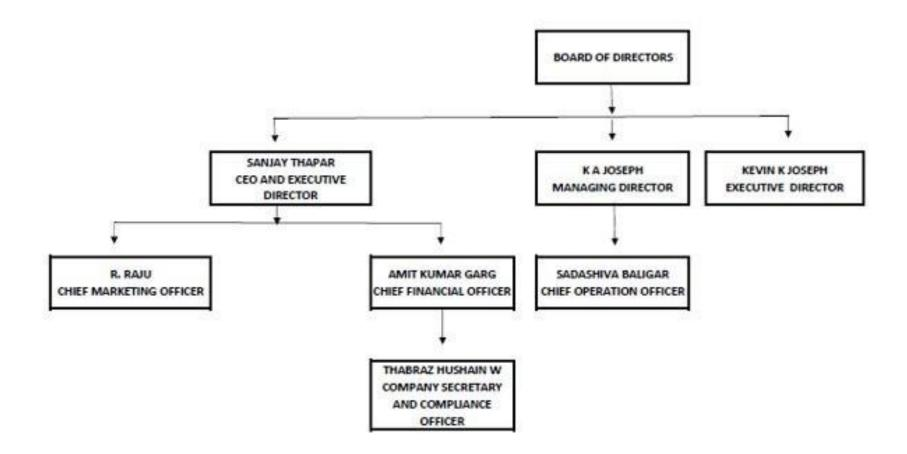
- 1. To approve amendments to the memorandum of association and the articles of association of the Company;
- 2. To make applications, seek clarifications, obtain approvals and seek exemptions from, where necessary, the Reserve Bank of India ("RBI"), the Securities and Exchange Board of India ("SEBI"), the relevant registrar of companies and any other governmental or statutory authorities as may be required in connection with the Offer and accept on behalf of the Board such conditions and modifications as may be prescribed or imposed by any of them while granting such approvals, permissions and sanctions as may be required and wherever necessary, incorporate such modifications / amendments as may be required in the draft red herring prospectus, the red herring prospectus and the prospectus as applicable;
- 3. To finalize, settle, approve, adopt and file in consultation with the BRLMs where applicable, the DRHP, the RHP, the Prospectus, the preliminary and final international wrap and any amendments, supplements, notices, addenda or corrigenda thereto, and take all such actions as may be necessary for the submission and filing of these documents including incorporating such alterations/corrections/ modifications as may be required by SEBI, the RoC or any other relevant governmental and statutory authorities or in accordance with applicable laws;
- 4. To decide, along with the Selling Shareholders, in consultation with the BRLMs on the actual Offer size, timing, pricing, discount, reservation and all the terms and conditions of the Offer, including the price band (including offer price for anchor investors), bid period, Offer price, and to do all such acts and things as may be necessary and expedient for, and incidental and ancillary to the Offer including to make any amendments, modifications, variations or alterations in relation to the Offer;
- 5. To appoint and enter into and terminate arrangements with the BRLMs, underwriters to the Offer, syndicate members to the Offer, brokers to the Offer, escrow collection bankers to the Offer, refund bankers to the Offer, registrars, legal advisors, auditors, and any other agencies or persons or intermediaries to the Offer and to negotiate, finalise and amend the terms of their appointment, including but not limited to the execution of the mandate letter with the BRLMs and

negotiation, finalization, execution and, if required, amendment of the offer agreement with the BRLMs;

- 6. To negotiate, finalise and settle and to execute and deliver or arrange the delivery of the DRHP, the Prospectus, offer agreement, syndicate agreement, underwriting agreement, share escrow agreement, cash escrow agreement, agreements with the registrar to the offer and all other documents, deeds, agreements and instruments whatsoever with the registrar to the Offer, legal advisors, auditors, stock exchange(s), BRLMs and any other agencies/intermediaries in connection with the Offer with the power to authorise one or more officers of the Company to execute all or any of the aforesaid documents or any amendments thereto as may be required or desirable in relation to the Offer;
- 7. To seek, if required, the consent and/or waiver of the lenders of the Company, customers, parties with whom the Company has entered into various commercial and other agreements, all concerned government and regulatory authorities in India or outside India, and any other consents and/or waivers that may be required in relation to the Offer or any actions connected therewith;
- 8. To open and operate bank accounts in terms of the escrow agreement and to authorize one or more officers of the Company to execute all documents/deeds as may be necessary in this regard;
- 9. To open and operate bank accounts of the Company in terms of Section 40(3) of the Companies Act, 2013, as amended, and to authorize one or more officers of the Company to execute all documents/deeds as may be necessary in this regard;
- 10. To authorize and approve, in consultation with the Selling Shareholders, incurring of expenditure and payment of fees, commissions, brokerage, remuneration and reimbursement of expenses in connection with the Offer;
- 11. To accept and appropriate the proceeds of the Offer in accordance with the applicable laws;
- 12. To approve code of conduct as may be considered necessary by the IPO Committee or as required under applicable laws, regulations or guidelines for the Board, officers of the Company and other employees of the Company;
- 13. To approve the implementation of any corporate governance requirements that may be considered necessary by the Board or the IPO Committee or as may be required under the applicable laws or the SEBI (Listing Obligations and Disclosure Requirements) Regulations, 2015, as amended and listing agreements to be entered into by the Company with the relevant stock exchanges, to the extent allowed under law;
- 14. To issue receipts/allotment letters/confirmation of allotment notes either in physical or electronic mode representing the underlying Equity Shares in the capital of the Company with such features and attributes as may be required and to provide for the tradability and free transferability thereof as per market practices and regulations, including listing on one or more stock exchange(s), with power to authorize one or more officers of the Company to sign all or any of the aforestated documents;
- 15. To authorize and approve notices, advertisements in relation to the Offer in consultation with the relevant intermediaries appointed for the Offer;
- 16. To do all such acts, deeds, matters and things and execute all such other documents, etc., as may be deemed necessary or desirable for such purpose, along with the Selling Shareholders, including without limitation, to finalise the basis of allocation and to transfer and allot the shares to the successful allottees as permissible in law, issue of allotment letters/confirmation of allotment notes, share certificates in accordance with the relevant rules, in consultation with the BRLMs;
- 17. To do all such acts, deeds and things as may be required to dematerialise the Equity Shares and to sign and / or modify, as the case maybe, agreements and/or such other documents as may be required with National Securities Depository Limited, the Central Depository Services (India) Limited, registrar and transfer agents and such other agencies, authorities or bodies as may be required in this connection and to authorize one or more officers of the Company to execute all or any of the aforestated documents;
- 18. To make applications for listing of the Equity Shares in one or more stock exchange(s) for listing of the Equity Shares and to execute and to deliver or arrange the delivery of necessary documentation to the concerned stock exchange(s) in connection with obtaining such listing including without limitation, entering into listing agreements and affixing the common seal of the Company where necessary;
- 19. To settle all questions, difficulties or doubts that may arise in regard to the Offer, including such issues or allotment, terms of the IPO, utilisation of the IPO proceeds and matters incidental thereto as it may deem fit;

- 20. To submit undertaking/certificates or provide clarifications to the SEBI, Registrar of Companies, and the relevant stock exchange(s) where the Equity Shares are to be listed;
- 21. To negotiate, finalize, settle, execute and deliver any and all other documents or instruments and to do or cause to be done any and all acts or things as the IPO Committee may deem necessary, appropriate or advisable in order to carry out the purposes and intent of this resolution or in connection with the Offer and any documents or instruments so executed and delivered or acts and things done or caused to be done by the IPO Committee shall be conclusive evidence of the authority of the IPO Committee in so doing;
- 22. To delegate any of its powers set out under (a) to (q) hereinabove, as may be deemed necessary and permissible under applicable laws to the officials of the Company;
- 23. To approve suitable policies on insider trading, whistle-blowing, risk management, and any other policies as may be required under the SEBI Listing Regulations or any other Applicable Laws;
- 24. To approve the list of 'group of companies' of the Company, identified pursuant to the materiality policy adopted by the Board, for the purposes of disclosure in the DRHP, RHP and Prospectus;
- 25. Deciding, negotiating and finalising the pricing and all other related matters regarding the pre-IPO placement, including the execution of the relevant documents with the investors in consultation with the BRLMs and in accordance with applicable laws;
- 26. taking on record the approval of the Selling Shareholders for offering their Equity Shares in the offer for sale;
- 27. to withdraw the DRHP or the RHP or to decide to not proceed with the Offer at any stage in accordance with applicable laws and in consultation with the BRLMs; and
- 28. To appoint, in consultation with the Selling Shareholders, the BRLMs, the registrar and other intermediaries to the Offer, in accordance with the provisions of the Securities and Exchange Board of India (Issue of Capital and Disclosure Requirements) Regulations, 2018, as amended and other applicable laws including legal counsels, banks or agencies concerned and entering into any agreements or other instruments for such purpose, to remunerate all such intermediaries/agencies including the payments of commissions, brokerages, etc. and to terminate any agreements or arrangements with such intermediaries/agents.

Management Organisation Chart



Key Managerial Personnel

The details of the Key Managerial Personnel of our Company are as follows:

K.A. Joseph is the Managing Director of our Company. For further details in relation to him, see "— *Brief Biographies of Directors*" on page 153. For details of compensation paid to them, see "*Terms of Appointment of Directors*" on page 154.

Sanjay Thapar is the Chief Executive Officer and Executive Director of our Company. For further details in relation to him, see "- Brief Biographies of Directors" on page 153. For details of compensation paid to them, see "Terms of Appointment of Directors" on page 154.

Amit Kumar Garg is the Chief Financial Officer of our Company. He holds a bachelor's degree in commerce from the University of Delhi and a master's degree in business administration from the Massachusetts Institute of Technology. He is also an associate of the Institute of Chartered Accountants of India. Prior to joining our Company, he was the chief financial officer of Markets and Markets Research Private Limited and NIIT Technologies Limited, the regional finance director of South Asia of Intertek India Private Limited., the director (finance) Fidelity Business Services India Private Limited. He has also previously worked with American Express (India) Private Limited, Price Waterhouse. He is the co-founder of WinPe Development Forum, a not-for-profit organisation to promote participation of women in the private equity industry in India. He joined our company on May 19, 2021 and accordingly, did not receive any remuneration from our Company during Fiscal 2021.

R. Raju is the Chief Marketing Officer of our Company. He holds a diploma in mechanical engineering from the Thiagarajar Polytechnic, Salem, a diploma in production management from Annamalai University, Tamil Nadu, a post graduate diploma in marketing management and a master's degree in business administration (marketing management) from the Indira Gandhi National Open University. He joined our company on April 17, 2020. He has over 22 years of experience in the field of marketing and has previously worked with ITW India Limited, ITW Signode India Limited, Sundaram Auto Components Limited (A TVS group company) and Minda Sai Limited. The gross total remuneration paid to him in Fiscal 2021 was ₹5.54 million.

Sadashiva Baligar is the Chief Operation Officer of our Company. He holds a bachelor's degree in engineering (mechanical) from University of Mysore. He has also completed the leadership development program I 2016 from the Toyota Institute. Prior to joining our Company, he has worked with Motherson Automotive Technologies and Engineering Limited, a division of Motherson Sumi Systems Limited, Automotive Manufacturers (Malaysia) SDN BHD, Toyota Kirloskar Auto Parts Private Limited and the vice president of operations with Musashi Auto Parts India Private Limited. He was also the senior vice president of the Automotive Component Manufacturers Association of India – Karnataka State and Hosur region in Fiscal 2020. He joined our company on April 21, 2021, and accordingly, did not receive any remuneration from our Company during Fiscal 2021.

Thabraz Hushain W. is the Company Secretary and Compliance Officer of our Company. He holds a bachelor's degree in commerce from the Bangalore University. He is also an associate of the Institute of Company Secretaries of India. He joined our company on June 18, 2018. Prior to joining our Company, he has worked with Unaitted Builders Consultants Private Limited and Hinduja Global Solutions Limited. The gross total remuneration paid to him in Fiscal 2021 was ₹0.75 million.

Relationship between our Key Managerial Personnel and Directors

Except K.A. Joseph, who is the father of Kevin K. Joseph, none of the Key Managerial Personnel are either related to each other or to the Directors.

Shareholding of Key Managerial Personnel

The shareholding of the Key Managerial Personnel of our Company as on the date of filing of this Draft Red Herring Prospectus is set forth below:

S. No.	Name of the Director Number of Equity Shares		Pre-Offer (%)	
1.	K.A. Joseph	6,311,760	20.74	
2.	Sanjay Thapar*	5	Negligible	

^{*} Sanjay Thapar owns 345,939 Equity Shares in our Company, indirectly through SCPL, a company promoted and jointly owned by him

Bonus or Profit-Sharing Plans of the Key Managerial Personnel

None of our Key Managerial Personnel are party to any bonus or profit-sharing plan of our Company, other than the performance linked incentives and annual bonus given to Key Managerial Personnel on the basis of their and the Company's performance.

Status of Key Managerial Personnel

All the Key Managerial Personnel are permanent employees of our Company.

Interests of Key Managerial Personnel

Our Key Managerial Personnel do not have any interest in our Company other than to the extent of the remuneration or benefits to which they are entitled as per their terms of appointment and reimbursement of expenses incurred by them during the ordinary course of business. Our Key Managerial Personnel may also be deemed to be interested to the extent of any dividend payable to them and other distributions in respect of Equity Shares held by them in our Company, if any. For details in relation to K.A Joseph and Sanjay Thapar, see "-Interest of Directors" on page 156.

None of the Key Managerial Personnel have been paid any consideration of any nature from our Company, other than their remuneration.

There is no arrangement or understanding with the major Shareholders, customers, suppliers or others, pursuant to which any Key Managerial Personnel was selected as a Key Managerial Personnel or member of senior management.

Changes in the Key Managerial Personnel

Except as disclosed under "- *Changes in the Board in last three years*" on page 157 and as set out below, there have been no changes in the Key Managerial Personnel in the last three years.

Name Date of change Reason for change		Reason for change
Amit Kumar Garg	July 12, 2021	Appointment as the Chief Financial Officer
Thabraz Hushain W.	June 30, 2021	Appointment as the Compliance Officer
Sadashiv Baligar	April 21, 2021	Appointment as Chief Operation Officer
R. Srivatsaa	July 31, 2020	Resignation as the Chief Operating Officer
R. Raju	April 17, 2020	Appointment as Chief Marketing Officer
Sunil Kulkarni	January 7, 2019	Resignation as the Chief Marketing Officer

Service Contracts with Directors and Key Managerial Personnel

Other than statutory benefits upon termination of their employment in our Company on retirement, no officer of our Company, including our Directors and our Key Managerial Personnel has entered into a service contract with our Company pursuant to which they are entitled to any benefits upon termination of employment. Further, none of our Directors have entered into a service contract with our Company pursuant to which they have been appointed as a director of our Company or their remuneration has been fixed in the preceding two years.

Contingent and deferred compensation payable to our Directors and Key Managerial Personnel

There is no contingent or deferred compensation payable to our Directors and Key Managerial Personnel, which does not form a part of their remuneration.

Payment or benefit to Key Managerial Personnel

Except as stated in this section, no non-salary amount or benefit has been paid or given to any of our Company's officers including Key Managerial Personnel within the two preceding years or is intended to be paid or given.

Employees Stock Options

For details of our employee stock options, see "Capital Structure" on page 72.

OUR PROMOTERS AND PROMOTER GROUP

Our Promoters are K.A. Joseph and Evergraph. For details of the shareholding of our Promoters, as on the date of this Draft Red Herring Prospectus, please see the section titled "Capital Structure – Details of Equity Shares held by our Directors, Key Managerial Personnel and directors of our Promoter and members of our Promoter Group" on page 78.

Our Promoters

K.A. Joseph



For a complete profile of K.A. Joseph, i.e., his age, residential address, educational qualifications, professional experience, positions/ posts held in the past and other directorships, special achievements, business and other activities, see "Our Management" on page 152.

His driving license number is KA0519911000211. His PAN is ABCPJ7738H and his Aadhaar card number is 762569091362.

K.A. Joseph is not involved in any ventures other than our Company.

Our Company confirms that the PAN, bank account number and passport number of K.A. Joseph shall be submitted to the Stock Exchanges, at the time of filing of this Draft Red Herring Prospectus with them.

Evergraph

Corporate information

Evergraph was incorporated as a private company limited by shares, under the laws of the Republic of Singapore on June 3, 2015. The registered office of Evergraph is located at 163 Penang Road, #08-01, Winsland House II, Singapore 238 463. Evergraph is authorised to carry on or undertake any business or activity, do any act or enter into and transactions subject to the provisions of the laws of Singapore. There has been no change in its activities since its incorporation. Its Unique Entity Number is 201524938Z. Evergraph is wholly owned by Everstone Capital Partners II LLC.

Board of directors

As on date of this Draft Red Herring Prospectus, the board of directors of Evergraph comprise of the following:

- a. Shelly Smith;
- b. Terence Gerard Gomes;
- c. Amit Manocha; and
- d. Arjun Oberoi

Shareholding pattern

The shareholding pattern of Evergraph is as follows:

Name of shareholder	No. of shares held	Percentage of Shareholding (%)
Ordinary Shares		
Everstone Capital Partners II LLC	3,150,000	100.00
Preference Shares		
Everstone Capital Partners II LLC	12,600,000	100.00
Total		100.00

Changes in control

There has been no change in the control of Evergraph in the last three years preceding the date of this Draft Red Herring Prospectus.

Promoter of Evergraph

Evergraph is promoted by Everstone Capital Partners II LLC. Everstone Capital Management serves as the investment manager of Everstone Capital Partners II LLC. Everstone Capital Management does not hold any Equity Shares in our Company.

There is no natural person holding 15% or more of the voting rights of Evergraph. However, Everstone Capital Management, through its role as the investment manager of Everstone Capital Partners II LLC, indirectly controls voting rights of Evergraph, as at the date of this Draft Red Herring Prospectus. Sameer Sain and Atul Kapur together control, through one or more entities, Everstone Capital Management. Further, they disclaim beneficial ownership of Equity Shares in our Company, other than to the extent of their respective economic interest, direct or indirect, in Everstone Capital Partners II LLC.

Other than our Company, Evergraph is not involved in any other ventures.

Our Company confirms that the PAN, bank account number and company registration number of Evergraph shall be submitted to the Stock Exchanges, at the time of filing of this Draft Red Herring Prospectus with them.

Board of directors

As on date of this Draft Red Herring Prospectus, the board of directors of Everstone Capital Partners II LLC comprise of the following:

- a. Fareed Soreefan;
- b. Sanjoy Chatterjee;
- c. Philip Donald Walters;
- d. Jose Antonio Carranza; and
- e. Bhanu Pratabsingh Jaddoo

Interests of Promoters

Our Promoters are interested in our Company to the extent of their respective shareholding in our Company and the dividends and other distributions thereon, and in the case of K.A. Joseph, (i) he has promoted our Company; (ii) the shareholding of his relatives in our Company and the dividends payable, if any, and any other distributions in respect of the Equity Shares held by them or their relatives; (iii) of being the Managing Director of our Company and the remuneration, sitting fees or reimbursement of expenses payable by our Company to him; and (iv) of being a subscriber to the Memorandum of Association. For details, see "Our Management" on page 152 and "Capital Structure" on page 72.

Our Promoters are not interested in the properties acquired by our Company in the three years preceding the date of filing of this Draft Red herring Prospectus or proposed to be acquired by our Company.

Further, except to the extent K.A. Joseph is interested in our Company for the transfer of the land located at survey no. 5/11 (old survey no. 5/1), Thalaghattapura Village, Bangalore South Taluk to the Company in 2001 (for details of the ongoing litigation pertaining to this land, see "Outstanding Litigation and Material—Litigation against K.A. Joseph"), none of our Promoters have any interest in any transaction of our Company for acquisition of land, construction of building or supply of machinery.

Our Promoters do not have any interest in any venture that is involved in any activities similar to those conducted by our Company.

Except as disclosed in this Draft Red Herring Prospectus, our Promoters are not interested as a member of a firm or company, and no sum has been paid or agreed to be paid to our Promoters or to such firm or company in cash or shares or otherwise by any person for services rendered by him or by such firm or company in connection with the promotion or formation of our Company.

Material guarantees given by our Promoters

Our Promoters have not given any material guarantee to any third party with respect to the Equity Shares as on the date of this Draft Red Herring Prospectus.

Companies and firms with which our Promoters have disassociated in the last three years

Our Promoters have not disassociated themselves from any company or firms during the three years preceding the date of this Draft Red Herring Prospectus.

Confirmations

Our Promoters and members of our Promoter Group have not been declared wilful defaulters by any bank or financial institution or consortium thereof, in accordance with the guidelines on wilful defaulters issued by Reserve Bank of India.

Our Promoters and members of our Promoter Group have not been prohibited from accessing or operating in capital markets under any order or direction passed by SEBI or any other regulatory or governmental authority.

Our Promoters are not and have never been promoters, directors or person in control of any other company which is prohibited from accessing or operating in capital markets under any order or direction passed by SEBI or any other regulatory or governmental authority.

Change in the management and control of our Company

There has not been any change in the management or control of our Company during the last five years preceding the date of this Draft Red Herring Prospectus. Evergraph is not the original promoter of our Company and was subsequently named as promoters of our Company due to its shareholding of our Company, pursuant to the S.J.S. Shareholders' Agreement. For further details, see "Capital Structure – History of the Equity Share capital held by our Promoters" on page 73.

Payment or benefits to Promoter or Promoter Group

Except as disclosed in "Our Management - Terms of appointment of Directors - 1. Executive Directors" and "— Interests of Promoters" on pages 155 and 170, respectively, there has been no payment or benefit to our Promoters or Promoter Group during the two years prior to the filing of this Draft Red herring Prospectus and there is no intention to pay or give any benefit to our Promoter Group as on the date of filing of this Draft Red Herring Prospectus.

Promoter Group

The following individuals and entities constitute our Promoter Group in terms of Regulation 2(1)(pp) of the SEBI ICDR Regulations.

Natural persons who are part of our Promoter Group

The following table sets forth details of the natural persons who are part of our Promoter Group (due to their relationship with our Promoters):

Name of the Individual Promoter	Name of the Relative	Relationship with the Promoter
K.A. Joseph	Daisy Joseph	Wife
	K.A. Thresiamma	Sister
	Kevin K. Joseph	Son
	Nikita Joseph	Daughter
	Joseph Mathew	Brother-in-law

Entities forming part of our Promoter Group

Everstone Capital Partners II LLC

OUR GROUP COMPANIES

In terms of the SEBI ICDR Regulations 'group companies' of our Company shall include (i) the companies with which there were related party transactions as disclosed in the Restated Financial Information during any of the last three Financial Years in respect of which the Restated Financial Information are included in this Draft Red Herring Prospectus; and (ii) such other companies as considered material by the Board. For the purposes of (ii) above, pursuant to the resolution passed by our Board at its meeting held on July 12, 2021, the Board has approved that no companies shall be considered material.

Accordingly, based on the parameters outlined above, as on the date of this Draft Red Herring Prospectus, our Board has not identified any group companies.

DIVIDEND POLICY

The declaration and payment of dividends on our Equity Shares, if any, will be recommended by the Board of Directors and approved by our Shareholders, at their discretion, subject to the provisions of the Articles of Association and other applicable law, including the Companies Act read with the rules notified thereunder, each as amended, together with the applicable rules issued thereunder. Our Company has adopted a dividend policy pursuant to a resolution of our Board dated July 19, 2021. We may retain all our future earnings, if any, for use in the operations and expansion of our business. The dividend, if any, will depend on a number of factors, including but not limited to our Company's profits, capital requirements, overall financial condition, future expansion plans, contractual restrictions, applicable legal restrictions and other factors considered relevant by our Board. Our Company may also, from time to time, pay interim dividends. For details in relation to the risks involved, please see "Risk Factors - 50. We cannot assure payment of dividends on the Equity Shares in the future." on page 48.

In addition, our ability to pay dividends may be impacted by a number of other factors, including restrictive covenants under loan or financing arrangements which our Company is currently availing of or which it may enter into to finance our fund requirements for our business activities. For further details, please see "Financial Indebtedness" on page 233.

The details of dividend paid by our Company on the Equity Shares are set out in the following table:

Particulars	From April 1, 2021 to the date of filing of this DRHP	Financial Year		
		2021	2020	2019
Face value of Equity Share (in ₹)	10	10	-	-
Dividend paid (in ₹ million) [@]	50.22	121.76	-	-
Number of Equity Shares (in million)	30.43	30.43	-	-
Total dividend per Equity Share (in ₹)	1.65	4	-	-
Rate of dividend on Equity Shares (%)	16.5	40	-	-
Dividend distribution tax (in ₹ million)#	Nil	Nil	-	-
Mode of payment of dividend	Electronic	Electronic	-	-

Notes:

[@] Dividend declared by our Company in the respective years.

[#] Without adjusting dividend distribution tax paid by subsidiaries

SECTION V: FINANCIAL INFORMATION RESTATED FINANCIAL INFORMATION

(The remainder of this page is intentionally left blank)

BSR&Co.LLP

Chartered Accountants

Embassy Golf Links Business Park, Pebble Beach, B Block, 3rd Floor, Off Intermediate Ring Road, Bangaluru-560 071 India Telephone: + 91 80 4682 3000 Fax: + 91 80 4682 3999

INDEPENDENT AUDITOR'S EXAMINATION REPORT ON RESTATED FINANCIAL INFORMATION

The Board of Directors

S.J.S. Enterprises Limited (formerly known as S.J.S. Enterprises Private Limited)

Sy. Nos. 28/P16 Agra Village and, Sy. Nos. 85/P6 BM Kaval Village, Kengeri, Hobli, Bangaluru – 560 082, Karnataka, India.

Dear Sirs,

- 1) We have examined, the attached restated financial information of S.J.S. Enterprises Limited (the "Company" or the "Holding Company"), comprising the restated balance sheet as at 31 March 2021, 31 March 2020 and 31 March 2019, the restated statement of profit and loss (including other comprehensive income), the restated statement of changes in equity, the restated statement of cash flows for the years ended 31 March 2021, 31 March 2020 and 31 March 2019 and the summary statement of significant accounting policies, and other explanatory information (collectively, the "Restated Financial Information"), as approved by the Board of Directors of the Company at their meeting held on 19 July 2021 for the purpose of inclusion in the draft red herring prospectus (the "DRHP") prepared by the Company in connection with its proposed initial public offer of its equity shares (the "IPO") prepared in terms of the requirements of:
 - (a) Section 26 of Part I of Chapter III of the Companies Act, 2013 (the "Act");
 - (b) The Securities and Exchange Board of India (Issue of Capital and Disclosure Requirements) Regulations, 2018, as amended (the "ICDR Regulations"); and
 - (c) The Guidance Note on Reports in Company Prospectuses (Revised 2019) issued by the Institute of Chartered Accountants of India ("ICAI"), as amended from time to time (the "Guidance Note").
- The Company's Board of Directors is responsible for the preparation of the restated financial information for the purpose of inclusion in the DRHP to be filed with the Securities and Exchange Board of India ("SEBI") and the stock exchanges where the equity shares of the Company are proposed to be listed ("Stock Exchanges") in connection with the proposed IPO. The Restated Financial Information have been prepared by the management of the Company on the basis of preparation stated in note [1(b)] of Annexure V to the Restated Financial Information.

The Board of Directors of the Company is responsible for designing, implementing and maintaining adequate internal control relevant to the preparation and presentation of the Restated Financial Information. The Board of Directors of the Company is also responsible for identifying and ensuring that the Company complies with the Act, the ICDR Regulations and the Guidance Note.

- 3) We have examined such restated financial information taking into consideration:
 - (a) The terms of our engagement agreed upon with you in accordance with our engagement letter dated 22 April 2021 in connection with the IPO of equity shares of the Company;

- (b) The Guidance Note. The Guidance Note also requires that we comply with the ethical requirements of the Code of Ethics issued by the ICAI;
- (c) Concepts of test checks and materiality to obtain reasonable assurance based on verification of evidence supporting the Restated Financial Information; and
- (d) The requirements of Section 26 of the Act and the ICDR Regulations. Our work was performed solely to assist you in meeting your responsibilities in relation to your compliance with the Act, the ICDR Regulations and the Guidance Note in connection with the IPO of the equity shares of the Company.
- 4) These Restated Financial Information have been compiled by the management of the Company from:
 - a) As of and for the years ended 31 March 2021 and 31 March 2020: From the audited financial statements of the Company as of and for the years ended 31 March 2021 and 31 March 2020 (being comparative period for the financials for the year ended 31 March 2021), prepared in accordance with the Indian Accounting Standards notified under the Section 133 of the Act read with Companies (Indian Accounting Standards) Rules 2015, as amended, and other accounting principles generally accepted in India which was approved by the Board of Directors at their meeting held on 19 July 2021; and
 - b) As of and for the year ended 31 March 2019: From the audited financial statements of the Company for the year ended 31 March 2019, prepared in accordance with Accounting Standards notified under section 133 of the Act ("Indian GAAP") and other accounting principles generally accepted in India which was approved by the Board of Directors at their meetings held on 20 June 2019, after incorporating Ind AS adjustments to align accounting policies, exemptions and disclosures as adopted by the Company on its first time adoption of Ind AS, as on the transition date (i.e., 1 April 2019).

The Restated Financial Information as of and for the years ended 31 March 2019 are referred to as "the Proforma Ind AS Restated Financial Information" as per the Guidance Note.

- 5) For the purpose of our examination, we have relied on:
 - (a) Auditors' report issued by us dated 19 July 2021, on the financial statements of the Company as of and for the years ended 31 March 2021 and 31 March 2020 (being comparative period for the financials for the year ended 31 March 2021) as referred in Paragraph 4 above; and
 - (b) Auditors' Report issued by us dated 20 June 2019 on the audited Indian GAAP financial statements of the Company as of and for the year ended 31 March 2019, after incorporating Ind AS adjustments to align accounting policies, exemptions and disclosures as adopted by the Company on its first time adoption of Ind AS, as on the transition date as referred in Paragraph 4 above.
- 6) Based on our examination and according to the information and explanations given to us, we report that the Restated Financial Information:
 - i. have been prepared after incorporating adjustments for the changes in accounting policies retrospectively in the financial years ended 31 March 2020 and 31 March 2019 to reflect the same accounting treatment as per the accounting policies and grouping/classifications followed as of and for the year ended 31 March 2021;
 - ii. have been prepared after incorporating proforma Ind AS adjustments to the audited Indian GAAP financial statements as of and for the year ended 31 March 2019 as described in Note 43 to the Restated Financial Information:
 - iii. does not contain any qualifications requiring adjustments. However, those qualifications in the Companies (Auditor's Report) Order, 2016 issued by the Central Government of India in terms of sub section (11) of section 143 of the Act, which do not require any corrective adjustments in the Restated Financial Information have been disclosed in Annexure VI to the Restated Financial Information; and ¹⁷⁶

BSR & Co. LLP

- iv. have been prepared in accordance with the Act, the ICDR Regulations and the Guidance Note.
- 7) The Restated Financial Information do not reflect the effects of events that occurred subsequent to the respective dates of the reports on the audited financial statements mentioned in paragraph 4 above.
- 8) This report should not in any way be construed as a reissuance or re-dating of any of the previous audit reports issued by us, nor should this report be construed as a new opinion on any of the financial statements referred to herein.
- 9) We have no responsibility to update our report for events and circumstances occurring after the date of the report.
- 10) Our report is intended solely for use of the Board of Directors for inclusion in the DRHP to be filed with the SEBI and the Stock Exchanges in connection with the IPO. Our report should not be used, referred to or distributed for any other purpose except with our prior consent in writing. Accordingly, we do not accept or assume any liability or any duty of care for any other purpose or to any other person to whom this report is shown or into whose hands it may come without our prior consent in writing.

for BSR & Co. LLP

Chartered Accountants

ICAI Firm's Registration No: 101248W/W-100022

Umang Banka

Partner

Membership No.: 223018

ICAI UDIN: 21223018AAAABP2117

Place: Bengaluru Date: 19 July 2021

Restated Statement of Assets and Liabilities

				(₹ in million)
	Notes	As at 31 March 2021	As at 31 March 2020	As at 31 March 2019 (Proforma)
ASSETS				(1101011111)
Non-current assets				
Property, plant and equipment	3	1,409.02	1,487.83	1,451.82
Capital work-in-progress	3	42.52	2.46	1.82
Right-of-use assets	22	77.40	35.72	36.08
Goodwill	4, 42	39.51	39.51	39.51
Other intangible assets	4	25.98	38.71	50.46
Financial assets				
i. Loans	5	7.87	9.78	8.05
ii. Other non-current financial assets	6	0.10	0.10	0.10
Income tax assets (net)	7	16.36	54.83	54.48
Other non-current assets	8	31.14	79.72	89.33
Total non-current assets	0	1,649.90	1,748.66	1,731.65
Current assets		-,	-,	-,
Inventories	9	332.35	277.63	247.14
Financial assets	,	332.33	277.03	217.11
i. Investments	10	814.66	695.55	550.39
ii. Trade receivables	11	597.30	448.26	457.66
iii. Cash and cash equivalents	12	216.12	107.61	29.01
iv. Bank balance other than cash and cash equivalents	13	159.94	107.01	29.01
			1.60	1.62
v. Loans	5	1.68	1.60	1.62
vi. Other current financial assets	6	3.63	2.08	0.08
Other current assets	8	59.86	41.16	22.94
Total current assets Total assets		2,185.54	1,573.89	1,308.84
		3,835.44	3,322.55	3,040.49
EQUITY AND LIABILITIES				
Equity				
Equity share capital	14	304.38	304.38	304.38
Other equity	15	2,847.78	2,492.12	2,081.19
Total Equity		3,152.16	2,796.50	2,385.57
Liabilities				
Non-current liabilities				
Financial liabilities				
i. Lease liabilities	22	0.08	0.05	0.05
ii. Other financial liabilities	19	-	-	24.57
Deferred tax liabilities (net)	16	91.92	118.87	100.68
Total non-current liabilities		92.00	118.92	125.30
Current liabilities				
Financial liabilities				
i. Current borrowings	17	92.07	61.70	232.89
ii. Lease liabilities	22	0.04	0.02	0.02
iii. Trade payables	18			
a) total outstanding dues to micro enterprises and small enterprises	S	100.79	76.78	22.01
b) total outstanding dues to creditors other than micro enterprises and small enterprises		152.07	135.63	84.54
iv. Other current financial liabilities	19	169.81	83.91	149.05
Income tax liability (net)	32	37.21	29.83	16.47
Other current liabilities	21	26.67	9.98	14.13
Current provisions	20	12.62	9.28	10.51
Total current liabilities		591.28	407.13	529.62
Total liabilities		683.28	526.05	654.92
		000.20	020.00	001172

Note: The above statement should be read together with significant accounting policies in Annexure V, restatement adjustments to audited financial statements in Annexure VI and notes to the restated financial statements in Annexure VII.

As per our report of even date attached

for BSR & Co. LLP

Chartered Accountants

Firm's registration number: 101248W/W-100022

for and on behalf of Board of Directors of

S.J.S. Enterprises Limited

(formerly known as S.J.S. Enterprises Private Limited)

Umang Banka
Partner
Membership number: 223018
Place: Bengaluru

Place: Bengaluru Date: 19 July 2021 K A JosephSanjay ThaparThabraz HushainManaging DirectorCEO and DirectorCompany SecretaryDIN: 00784084DIN: 01029851PAN: ABVPW4613PPlace: BengaluruPlace: BengaluruPlace: BengaluruDate: 19 July 2021Date: 19 July 2021Date: 19 July 2021

Amit Kumar Garg Chief Financial Officer PAN: AAIPG1333L Place: Bengaluru Date: 19 July 2021

Annexure II Restated Statement of Profit and Loss

				(₹ in million)
	Notes	For the year ended 31 March 2021	For the year ended 31 March 2020	For the year ended 31 March 2019 (Proforma)
Income				(
Revenue from operations	23	2,516.16	2,161.73	2,372.52
Other income	24	35.38	51.00	35.11
Total income		2,551.54	2,212.73	2,407.63
Expenses				
Cost of raw materials consumed	25	990.29	844.69	948.12
Changes in inventory of finished goods, work-in-progress and	26	(18.49)	(21.07)	3.09
stores and spares				
Employee benefits expense	27	360.68	329.05	316.64
Finance costs	28	7.77	14.90	16.63
Depreciation and amortization expense	29	147.49	127.69	96.96
Other expenses	30	422.02	373.97	423.37
Total expenses		1,909.76	1,669.23	1,804.81
Profit before exceptional items and tax		641.78	543.50	602.82
Exceptional items	31	-	-	73.22
Profit before tax		641.78	543.50	529.60
Tax expenses	32			
Current tax		191.01	111.81	119.35
Deferred tax (credit)/charge		(26.88)	18.84	34.24
Total tax expense		164.13	130.65	153.59
Profit for the year		477.65	412.85	376.01
Other comprehensive (expense)/income				
Items that will not be reclassified subsequently to profit or loss				
Re-measurements of defined benefit plans	40	(0.30)	(2.57)	(4.73)
Income tax relating to items that will not be reclassified to profit or	32	,	,	,
loss		0.07	0.65	1.38
Other comprehensive expense for the year, net of tax		(0.23)	(1.92)	(3.35)
Total comprehensive income for the year		477.42	410.93	372.66
Earnings per equity share (face value of ₹10 each)				
Basic and diluted (in ₹)	33	15.69	13.56	12.35

Note: The above statement should be read together with significant accounting policies in Annexure V, restatement adjustments to audited financial statements in Annexure VI and notes to the restated financial statements in Annexure VII.

As per our report of even date attached

for BSR & Co. LLP

 $Chartered\ Accountants$

Firm's registration number: 101248W/W-100022

for and on behalf of Board of Directors of

S.J.S. Enterprises Limited

(formerly known as S.J.S. Enterprises Private Limited)

Umang Banka Partner

Membership number: 223018

Place: Bengaluru Date: 19 July 2021 K A JosephSanjay ThaparThabraz HushainManaging DirectorCEO and DirectorCompany SecretaryDIN: 00784084DIN: 01029851PAN: ABVPW4613PPlace: BengaluruPlace: BengaluruPlace: BengaluruDate: 19 July 2021Date: 19 July 2021Date: 19 July 2021

Amit Kumar Garg Chief Financial Officer PAN: AAIPG1333L Place: Bengaluru

Place: Bengaluru Date: 19 July 2021

Annexure III Restated Statement of Cash Flows

			(₹ in million)
	For the year ended	For the year ended 31 March 2020	For the year ended
	31 March 2021	31 March 2020	31 March 2019 (Proforma)
Cash flow from operating activities			(1101011111)
Profit before tax	641.78	543.50	529.60
Adjustments:			
Depreciation and amortization expense	147.49	127.69	96.96
Loss on sale and write off of property, plant and			
equipment, net	10.30	1.32	2.83
Dividend income	-	(30.05)	(24.42)
Interest income	(7.05)	(0.64)	(0.20)
Interest expense	7.77	14.90	16.63
Unrealised foreign exchange gain, net	(0.49)	(8.16)	1.10
Changes in fair value of financials assets	(9.43)	(0.75)	(0.08)
(Gain)/loss on sale of investments measured at FVTPL	(18.08)	(0.79)	0.70
Loss allowances on financial assets, net	(3.95)	4.13	0.42
Provision for doubtful advances and receivables	7.84	-	-
Bad debt written off	1.58	1.49	2.49
Liabilities no longer required, written back	(0.28)	(3.27)	(2.09)
Operating cash flow before working capital changes	777.48	649.37	623.94
Changes in operating assets and liabilities			
Changes in trade receivables	(144.77)	8.47	22.99
Changes in inventories	(54.72)	(30.49)	(1.98)
Changes in loans	1.83	(1.71)	1.21
Changes in non-financial assets	(16.89)	(23.93)	0.08
Changes in financial assets	1.41	(1.99)	-
Changes in trade payables	39.77	111.11	(104.02)
Changes in financial liabilities	101.22	(23.09)	(0.56)
Changes in provisions	3.34	(1.23)	(2.22)
Changes in other non-financial liabilities	16.69	(4.15)	4.82
Cash generated from operations	725.36	682.36	544.26
Income tax paid, net of refund	(145.98)	(99.69)	(185.99)
Net cash flows generated from operating activities (A)	579.38	582.67	358.27
Investing activities			
Purchase of property, plant and equipment and intangible assets	(99.65)	(166.90)	(441.39)
Proceeds from sale of property, plant and equipment	2.01	0.04	1.92
Purchase of right to use asset (including changes in capital advance)	(2.39)	5.70	(13.23)
Payment of purchase consideration	(25.00)	(50.00)	(25.00)
Investment in mutual funds	(1,735.53)	(692.79)	(377.37)
Proceeds from sale of mutual funds	1,643.91	579.22	410.59
	(224.56)		-
Investment in term deposits Maturity of term deposits	64.62	-	0.43
Interest received on deposits		0.63	
Net cash flows used in investing activities (B)	2.10 (374.49)	(324.10)	0.18 (443.87)
The close 10 % used in investing near rates (2)	(0.115)	(02 1110)	(1.6.6.7)
Financing activities			
Issue of equity shares	=	=	21.90
Proceeds/(repayment) of short-term borrowings, net	30.37	(171.19)	77.19
Dividend paid	(121.76)	-	-
Interest paid	(4.54)	(10.27)	(10.05)
Net cash flows (used in)/from in financing activities (C)	(95.93)	(181.46)	89.04
Net increase in cash and cash equivalents (A+ B+ C)	108.96	77.11	3.44
Effects of exchange gain on cash and cash equivalents	(0.45)	1.49	-
Cash and cash equivalents at the beginning of the year	107.61	29.01	25.57
Cash and cash equivalents at the end of the year (refer Note 12)	216.12	107.61	29.01

Annexure III Restated Statement of Cash Flows

			(₹ in million)
	For the year ended	For the year ended	For the year ended
	31 March 2021	31 March 2020	31 March 2019
			(Proforma)
Components of cash and cash equivalents (refer Note 12)			
Cash on hand	0.22	0.26	0.19
Balance with banks			
- on current account	196.13	72.09	19.35
- in Exchange earner's foreign currency accounts	16.37	31.86	6.07
- Deposits with original maturity of less than 3 months	3.40	3.40	3.40
Cash and cash equivalents in statement of assets and liabilities	216.12	107.61	29.01

Reconciliation between opening and closing balance sheet for liabilities arising from financing activities:

	Opening balance 1 April 2020	Cash flows	Non- cash movement	Closing balance 31 March 2021
Short-term borrowings	61.70	30.37	-	92.07
Interest accrued but not due	0.01	(4.54)	4.53	
Total liabilities from financing activities	61.71	25.83	4.53	92.07

Reconciliation between opening and closing balance sheet for liabilities arising from financing activities:

	Opening balance 1 April 2019 (Proforma)	Cash flows	Non- cash movement	Closing balance 31 March 2020
Short-term borrowings	232.89	(171.19)	-	61.70
Interest accrued but not due	0.10	(10.27)	10.18	0.01
Total liabilities from financing activities	232.99	(181.46)	10.18	61.71

Reconciliation between opening and closing balance sheet for liabilities arising from financing activities:

	Opening balance 1 April 2018 (Proforma)	Cash flows	Non- cash movement	Closing balance 31 March 2019 (Proforma)
Short-term borrowings	155.70	77.19	-	232.89
Interest accrued but not due	-	(10.05)	10.15	0.10
Total liabilities from financing activities	155.70	67.14	10.15	232.99

Note: The above statement should be read together with significant accounting policies in Annexure V, restatement adjustments to audited financial statements in Annexure VI and notes to the restated financial statements in Annexure VII.

As per our report of even date attached

for BSR & Co. LLP

Chartered Accountants

Firm's registration number: 101248W/W-100022

for and on behalf of Board of Directors of

S.J.S. Enterprises Limited

(formerly known as S.J.S. Enterprises Private Limited)

Umang Banka

Partner

Membership number: 223018

Place: Bengaluru Date: 19 July 2021 K A Joseph

Managing Director
DIN: 00784084
Place: Bengaluru
Date: 19 July 2021
Date: 19 July 2021
Date: 19 July 2021
Date: Date: 19 July 2021

Thabraz Hushain Company Secretary PAN: ABVPW4613P Place: Bengaluru Date: 19 July 2021

Amit Kumar Garg

Chief Financial Officer PAN: AAIPG1333L Place: Bengaluru Date: 19 July 2021

Annexure IV Restated Statement of Changes in Equity

Equity share capital

			(₹ in million)
	As at	As at	As at
Particulars	31 March 2021	31 March 2020	31 March 2019
			(Proforma)
Opening Balance	304.38	304.38	302.19
Changes in equity share capital [refer note 14(a)]	-	-	2.19
Closing balance	304.38	304.38	304.38

Other equity

1 ,					(₹ in million)
Particulars		Reserves and surp	Items of other	Total	
1 at ticulars	General reserve	Securities premium	Retained earnings	comprehensive	
Balance as at 01 April 2018 (Proforma)	8.85	19.71	1,660.27	-	1,688.83
Profit for the year	-	-	376.01	(3.35)	372.66
Total comprehensive income	-	-	376.01	(3.35)	372.66
Increase during the year		19.70			19.70
As at 31 March 2019 (Proforma)	8.85	39.41	2,036.28	(3.35)	2,081.19
Profit for the year	-	-	412.85	(1.92)	410.93
Total comprehensive income	-	-	412.85	(1.92)	410.93
Increase during the year	-	-	-	-	-
As at 31 March 2020	8.85	39.41	2,449.13	(5.27)	2,492.12
Profit for the year	-	-	477.65	(0.23)	477.42
Total comprehensive income	-	-	477.65	(0.23)	477.42
Increase during the year	-	=	-	-	-
Dividend paid during the year	=	=	(121.76)	-	(121.76)
As at 31 March 2021	8.85	39.41	2,805.02	(5.50)	2,847.78

Note: The above statement should be read together with significant accounting policies in Annexure V, restatement adjustments to audited financial statements in Annexure VI and notes to the restated financial statements in Annexure VII.

As per our report of even date attached

for **BSR & Co. LLP** Chartered Accountants

Firm's registration number: 101248W/W-100022

for and on behalf of Board of Directors of

S.J.S. Enterprises Limited

(formerly known as S.J.S. Enterprises Private Limited)

K A Joseph Sanjay Thapar Thabraz Hushain **Umang Banka** Partner Managing Director CEO and Director Company Secretary Membership number: 223018 DIN: 00784084 DIN: 01029851 PAN: ABVPW4613P Place: Bengaluru Place: Bengaluru Place: Bengaluru Place: Bengaluru Date: 19 July 2021 Date: 19 July 2021 Date: 19 July 2021 Date: 19 July 2021

> Amit Kumar Garg Chief Financial Officer PAN: AAIPG1333L Place: Bengaluru Date: 19 July 2021

Date: 17 July 2021

Significant accounting policies

1) Company overview

S.J.S Enterprises Limited is a Company, incorporated and domiciled in India. The Company was formed as a partnership firm in 1987 and was converted to private limited company in 2005. The Company is engaged in the business of manufacturing of decorative aesthetic products primarily for automotive and consumer appliance industry such as automotive dials, overlays, badges and logos.

Subsequent to the year end, the Company has changed its name to S.J.S. Enterprises Limited based on an approval from Registrar of Companies, Bangalore Karnataka and accordingly it has become a public limited company.

The registered office of the Company is in Kengeri, Bengaluru, Karnataka, India.

a) Statement of Compliance

The Restated Financial Statements of the Company have been specifically prepared for inclusion in the Draft Red Herring Prospectus (DRHP) to be filed by the Company with the Securities and Exchange Board of India ("SEBI") in connection with the proposed Initial Public Offering ('IPO') of equity shares of the Company and an offer for sale by certain of its shareholders (referred to as the "Issue"). The Restated Financial Statements comprise of the restated statement of assets and liabilities as at 31 March 2021, 31 March 2020 and 31 March 2019 (Proforma), the restated statement of profit and loss, the restated statement of cash flows and the restated statement of changes in equity for the years ended 31 March 2021, 31 March 2020 and 31 March 2019 (Proforma) and Annexure V to VII thereto (hereinafter collectively referred to as "the Restated Financial Statements").

The Restated Financial Statements have been prepared to comply in all material respects with the requirements of Section 26 of Part I of Chapter III of the Companies Act, 2013 ("the Act") read with Rules 4 to 6 of Companies (Prospectus and Allotment of Securities) Rules, 2014 ("the Rules") and the Securities and Exchange Board of India (Issue of Capital and Disclosure Requirements) Regulations, 2009, as amended from time to time ("SEBI ICDR Regulations").

These Restated Financial Statements were approved by the Board of Directors of the Company in their meeting held on 19 July 2021.

Basis of preparation

The Restated Financial Statements of the Company have been prepared and presented as follows:

- The Restated Financial Statements as at and for the years ended 31 March 2021 and 31 March 2020 have been compiled by the Management from the audited financial statements of the Company as at and for the year ended 31 March 2021 which include the comparative Ind AS financial statements as at and for the year ended 31 March 2020 prepared in accordance with Indian Accounting Standards (Ind AS) as prescribed under Section 133 of Companies Act, 2013 read with Companies (Indian Accounting Standards) Rules 2015, subsequent amendments thereof and other relevant provisions of the Act; and
- The Proforma Restated Financial Statements as at and for the year ended 31 March 2019 have been compiled by the Management from the audited financial statements of the Company as at and for the year ended 31 March 2019 prepared in accordance with Accounting Standards (Previous GAAP) as prescribed under Section 133 of the Companies Act, 2013 read with Rule 7 of the Companies (Accounts) Rules, 2014 and the relevant provisions of the Act. These Proforma Restated Financial Statements have been prepared by making Ind AS adjustments to the audited Previous GAAP financial statements as at and for the year ended 31 March 2019 in accordance with the provisions of SEBI Circular SEBI/HO/ CFD/DIL/CIR/P/2016/47 ("SEBI Ind AS Circular") dated 31 March 2016 and Guidance Note on Reports in Company Prospectuses (Revised 2016) ("Guidance Note"). The financial statements as at and for the year ended 31 March 2021 have been prepared in accordance with Indian Accounting Standards ("Ind AS") notified under the Companies (Indian Accounting Standards) Rules, 2015 and subsequent amendments thereof. The Company is covered under Phase 2 of Ind AS applicability based on it net worth on March 31, 2020, i.e. it shall comply with Ind AS for the accounting periods beginning 01 April 2019 (Proforma), with the comparatives for the period ending on 31 March

In accordance with Ind AS 101 First-time Adoption of Indian Accounting Standard, the Company has presented a reconciliation from the presentation of financial statements prepared in accordance with Previous GAAP to Ind AS for Shareholders' Fund as at 31 March 2020 and 01 April 2019 and of the profit for the year ended 31 March 2020. Further the Company has also presented a reconciliation of proforma adjustment from previous GAAP to Ind AS for shareholders fund as at 01 April 2018 and of profit for the year ended 31 March 2019 for the purpose of preparation of Proforma Restated Financial Statements as at and for the year ended 31 March 2019.

These financial statements for the year ended 31 March 2021 are Company's first Ind AS financial statements. Refer note 43 in Annexure VII for explanatory notes to 'First time adoption of Ind AS', details of first-time adoption exemptions availed by the Company and statement of reconciliation between the Previous GAAP and Ind AS.

The Company has followed the same accounting policy choices (both mandatory exceptions and optional exemptions availed as per Ind AS 101) as initially adopted on its Ind AS transition date (i.e. 01 April 2019) while preparing the Proforma Restated Financial Statements as at and for the year ended 31 March 2019 (Proforma) and accordingly suitable restatement adjustments in the accounting heads has been made in the Proforma Restated financial Statements.

Annexure V

Significant accounting policies (Continued)

The Restated Financial Statements have been prepared on a historical cost convention and on an accrual basis of accounting, except:

- a) Defined benefit and other long-term employee benefits where plan asset is measured at fair value less present value of defined benefit obligations.
- b) Certain financial instruments that are measured at fair values at the end of each reporting period, as explained in the accounting policies below.

The Restated Financial Statements have been prepared so as to contain information/disclosures and incorporating adjustments set out below in accordance with the SEBI ICDR Regulations:

- (a) Adjustments for audit qualification requiring corrective adjustment in the financial statements, if any;
- (b) Adjustments for the material amounts in respective years to which they relate, if any;
- (c) Adjustments for previous years identified and adjusted in arriving at the profits or losses of the years to which they relate irrespective of the year in which the event triggering the profit or loss occurred, if any;
- (d) Adjustments to the profits or losses of the earlier years and of the year in which the change in the accounting policy has taken place is recomputed to reflect what the profits or losses of those years would have been if a uniform accounting policy was followed in each of these years, if any;
- (e) Adjustments for reclassification of the corresponding items of income, expenses, assets and liabilities, in order to bring them in line with the groupings as per the audited financial statements of the Company for the year ended 31 March 2019 (Proforma) and the requirements of the SEBI ICDR Regulations, if any;
- (f) The resultant tax impact due to the aforesaid adjustments, if any.

The accounting policies set out below have been applied consistently to the periods presented in the Restated Financial Statements.

These Restated financial statements have been prepared as a going concern on the basis of relevant Ind AS that are effective at the Company's reporting date, 31 March 2021.

c) Functional currency and presentation

These Restated financial statements are presented in Indian Rupees (INR), which is also the Company's functional currency. All amounts have been rounded-off to the nearest millions up to two decimal places, unless otherwise mentioned.

d) Use of estimates, assumptions and judgements

The preparation of Restated financial statements in conformity with Ind AS requires management to make judgements, estimates and assumptions that affect the application of accounting policies and the reported amounts of assets, liabilities, the disclosure of contingent liabilities on the date of the Restated financial statements and the reported amount of income and expenses for the year reported. Actual results may differ from these estimates.

The estimates and underlying assumptions are reviewed on an ongoing basis. They are based on historical experience and other factors that are believed to be reasonable under the circumstance. Revisions to accounting estimates are recognised in the year in which the estimates are revised, and future periods are affected.

Assumptions, judgements and estimation:

Information about assumptions and estimation uncertainties that have a significant risk of resulting in a material adjustment in the year ending 31 March 2021 is included in the following notes:

- Note 2 (m) Lease classification;
- Note 2 (c) and Note 2 (d)- Useful life of property, plant and equipment and intangible assets;
- Note 2 (g) Impairment of financial assets
- Note 2 (k) Measurement of defined benefit obligations: key actuarial assumptions.
- Note 2 (o) Recognition and measurement of provisions and contingencies: key assumptions about the likelihood and magnitude of an outflow of resources

Impact of COVID-19 (Global Pandemic)

In March 2020, the World Health Organization declared COVID-19 to be a Pandemic. The Company adopted measures to curb the spread of infection in order to protect the health of its employees and ensure business continuity with minimal disruption. The Company has evaluated the possible effects that may result from the pandemic relating to COVID-19 on the carrying amounts of its assets and liabilities and its internal financial controls. The Company has considered internal and external sources of information as of the date of approval of these Restated financial statements in determining the possible impact, if any, of the resurgence of the COVID-19 pandemic on the carrying amounts of its trade receivables, inventories, financial and non-financial assets. The Company has used the principle of prudence in applying judgements and making estimates. Based on this evaluation, the Company does not expect any material impact on its restated financial statement. However, the eventual outcome of impact of COVID-19 pandemic may be different from those estimated as on the date of approval of these Restated financial statements, as the COVID-19 situation evolves in India and Globally. The Company will continue to closely monitor any material changes to future economic conditions and consequential impact on its Restated financial statements.

Annexure V

Significant accounting policies

e) Current and non-current classification

The Company presents assets and liabilities in the balance sheet based on current/non-current classification.

An asset is treated as current when it is:

- Expected to be realized or intended to be sold or consumed in normal operating cycle
- Held primarily for the purpose of trading
- Expected to be realized within twelve months after the reporting period, or
- Cash or cash equivalent unless restricted from being exchanged or used to settle a liability for at least twelve months after the reporting
 period

All other assets are classified as non-current.

A liability is treated as current when:

- It is expected to be settled in normal operating cycle,
- It is held primarily for the purpose of trading,
- It is due to be settled within twelve months after the reporting period, or
- There is no unconditional right to defer the settlement of the liability for at least twelve months after the reporting period.•

All other liabilities are classified as non-current.

Deferred tax assets and liabilities are classified as non-current assets and non-current liabilities.

The operating cycle is the time between the acquisition of assets for processing and their realisation in cash and cash equivalents. The Company has identified twelve months as its operating cycle.

f) Fair value measurement

Certain accounting policies and disclosures of the Company require the measurement of fair values, for both financial and non-financial assets and liabilities.

The Company has an established control framework with respect to the measurement of fair values. The valuation team regularly reviews significant unobservable inputs and valuation adjustments.

Fair values are categorised into different levels in a fair value hierarchy based on the inputs used in the valuation techniques as follows:

- Level 1: quoted prices (unadjusted) in active markets for identical assets or liabilities.
- Level 2: inputs other than quoted prices included in Level 1 that are observable for the asset or liability, either directly (i.e. as prices) or indirectly (i.e. derived from prices).
- Level 3: inputs for the asset or liability that are not based on observable market data (unobservable inputs).

When measuring the fair value of an asset or a liability, the Company uses observable market data as far as possible. If the inputs used to measure the fair value of an asset or a liability fall into different levels of the fair value hierarchy, then the fair value measurement is categorised in its entirety in the same level of the fair value hierarchy as the lowest level input that is significant to the entire measurement.

The Company recognizes transfers between levels of the fair value hierarchy at the end of the reporting period during which the change has occurred

Further information about the assumptions made in measuring fair values is included in the following notes:

- Note 34 and 35: financial instruments

2) Summary of significant accounting policies

(a) Revenue recognition

Sale of goods

Revenue is recognised upon transfer of control of promised goods or services to customer in an amount that reflects the consideration the Company expects to receive in exchange for those goods or services.

The Company recognises revenue to depict the transfer of promised goods or services to customers in an amount that reflects the consideration to which the entity expects to be entitled in exchange for those goods or services.

Revenue is measured at fair value of the consideration received or receivable, after deduction of any trade discounts, volume rebates and any taxes or duties collected on behalf of the government which are levied on sales such as goods and services tax, etc. For certain contracts that permits the customer to return an item, revenue is recognised to the extent that it is probable that a significant reversal in the amount of cumulative revenue recognised will not occur and is reassessed at the end of each reporting period.

Revenue from sale of products is recognised at the point in time when control is transferred to customer.

Costs that relate directly to a contract and incurred in securing a contract are recognized as an asset and amortized over the contract term as reduction in revenue

Annexure V

Significant accounting policies (Continued)

Further, revenue from sale of goods is recognized based on a 5-Step Methodology which is as follows:

- Step 1: Identify the contract(s) with a customer
- Step 2: Identify the performance obligation in contract
- Step 3: Determine the transaction price
- Step 4: Allocate the transaction price to the performance obligations in the contract
- Step 5: Recognise revenue when (or as) the entity satisfies a performance obligation

Contracts are subject to modification to account for changes in contract specification and requirements. The Company reviews modification to contract in conjunction with the original contract, basis which the transaction price could be allocated to a new performance obligation, or transaction price of an existing obligation could undergo a change. In the event transaction price is revised for existing obligation, a cumulative adjustment is accounted for.

Scrap sales

Revenue from sale of scraps in the course of ordinary activities is measured at the fair value of the consideration received or receivable.

Trade receivables

A trade receivable is recognised if the amount of consideration is unconditional (i.e., only the passage of time is required before payment of the consideration is due). Refer to accounting policies of financial assets in section - Financial instruments – initial recognition and subsequent measurement.

Unbilled revenue

Unbilled revenue are recognised when there is excess of revenue earned over billings on contracts. Contract assets are classified as unbilled receivables (only act of invoicing is pending) when there is unconditional right to receive cash, and only passage of time is required, as per contractual terms

Unearned or deferred revenue is recognised when there are billings in excess of revenues.

Sale of services

Revenue with respect to sale of services is recognized when the services are rendered, and no significant uncertainty exists regarding the collection of consideration.

Export incentives

Government incentives are accrued for based on fulfilment of eligibility criteria for availing the incentives and when there is no uncertainty in receiving the same.

Variable consideration

If the consideration in a contract includes a variable amount, such as sales returns and discounts, the Company estimates the amount of consideration to which it will be entitled in exchange for transferring the goods to the customer. The variable consideration is estimated at contract inception and constrained until it is highly probable that a significant revenue reversal in the amount of cumulative revenue recognised will not occur when the associated uncertainty with the variable consideration is subsequently resolved.

Other income

Other income comprises interest income on deposits, gain/ (losses) on disposal of financial assets and non-financial assets. It is recognised on accrual basis except where the receipt of income is uncertain.

Interest income is recognised using the effective interest method. The 'effective interest rate' is the rate that exactly discounts the estimated future cash payments or receipts over the expected life of the financial instrument to:

- The gross carrying amount of the financial asset; or
- The amortised cost of the financial liability.

Dividend income is accounted when the right to receive the dividend is established, Dividend income is included under the head "Other income" in the statement of profit and loss account.

(b) Business combination

In accordance with Ind AS 103, the Company accounts for the business combinations (other than common control business combinations) using the acquisition method when control is transferred to the Company. The cost of an acquisition is measured as the fair value of the assets given, equity instruments issued and liabilities incurred or assumed at the date of exchange. The cost of acquisition also includes the fair value of any contingent consideration. Identifiable assets acquired and liabilities and contingent liabilities assumed in a business combination are measured initially at their fair value on the date of acquisition. Transaction costs are expensed as incurred, except to the extent related to the issue of debt or equity securities.

Annexure V

Significant accounting policies (Continued)

Goodwill:

The excess of the cost of acquisition over the Company's share in the fair value of the acquiree's identifiable assets, liabilities and contingent liabilities is recognized as goodwill. If the excess is negative, it is considered as a bargain purchase gain. Any gain on a bargain purchase is recognized in OCI and accumulated in equity as capital reserve if there exists clear evidence of the underlying reasons for classifying the business combination as resulting in a bargain purchase. Goodwill is tested for impairment on an annual basis and whenever there is an indication that goodwill may be impaired, relying on a number of factors including operating results, business plans and future cash flows.

Other intangible assets:

Intangible assets acquired in a business combination are measured at fair value as at the date of acquisition. Following initial recognition, intangible assets are carried at cost less accumulated amortisation and impairment losses, if any. The amortisation of an intangible asset with a finite useful life reflects the manner in which the economic benefit is expected to be generated and is included in depreciation and amortisation expenses in the statements of profit and loss. The estimated useful life of amortisable intangibles are reviewed and where appropriate are adjusted, annually.

(c) Property, plant and equipment

On transition to Ind AS, the Company has elected to fair value certain items of property, plant and equipment and uses that fair value as its deemed cost at the date of transition, viz., 01 April 2019 (refer Note 3). The remaining item of property, plant and equipment are valued in accordance with Ind AS 16 - Property, plant and equipment.

Post transition to Ind AS, property, plant and equipment, excluding Freehold land are carried at cost less accumulated depreciation and impairment losses, if any. The cost of property, plant and equipment comprises its purchase price net of any trade discounts and rebates, any import duties and other taxes (other than those subsequently recoverable from the tax authorities), any directly attributable expenditure on making the asset ready for its intended use, other incidental expenses.

The cost of a self-constructed item of property, plant and equipment comprises the cost of materials, direct labour, any other costs directly attributable to bringing the item to working condition for its intended use and estimated costs of dismantling and removing them and restoring the site on which it is located.

If significant parts of an item of property, plant and equipment have different useful lives, then they are accounted for as separate items (major components) of property, plant and equipment.

Subsequent expenditure is capitalized only if it is probable that the future economic benefits associated with the expenditure will flow to the Company and such expenditure can be measured reliably.

Depreciation and useful lives

Depreciable amount for assets is the cost of asset less its estimated residual value. Depreciation on Property, Plant and Equipment is calculated on a straight-line basis using the rates arrived at based on the useful lives estimated by the management. Based on the internal technical assessment, the management believes that the useful lives as given below, which are different from those prescribed in Part C of schedule II of the Act, best represent the period over which Management expects to use these assets.

Property, Plant and Equipment	Management's estimate of useful life (in years)	Useful life as per Schedule II	
Building	30	30	
Electrical Installations	10	10	
Plant and machineries	15	15	
Furniture and fixtures	10	10	
Computers	3	3	
Servers	3	6	
Office equipment	5	5	
Vehicle	8	8	

Freehold land is not depreciated. The estimated useful lives, residual values and depreciation method are reviewed at the end of each reporting period, with the effect of any changes in estimate accounted for on a prospective basis.

A property, plant and equipment is eliminated from the Restated Financial Statements on disposal or when no further benefit is expected from its use and disposal. Assets retired from active use and held for disposal are generally stated at the lower of their net book value and net realizable value. Any gain or losses arising disposal of property, plant and equipment is recognized in the statement of profit and loss.

Advance paid towards the acquisition of property, plant and equipment outstanding at each balance sheet date classified as capital advances under other non-current assets and the cost of the assets not put to use before such date are disclosed under Capital work in progress.

Annexure V

Significant accounting policies (Continued)

(d) Intangible assets

On transition to Ind AS, the Company has valued intangible assets in accordance with Ind AS 38 - Intangible Assets.

Post transition to Ind AS, intangible assets with finite useful lives that are acquired separately are carried at cost less accumulated amortisation and accumulated impairment losses. Intangible assets are amortized over their respective individual estimated useful lives on a straight-line basis, from the date that they are available for use. The estimated useful life of an identifiable intangible asset is based on a number of factors including the effects of obsolescence, demand, competition, and other economic factors (such as the stability of the industry, and known technological advances), and the level of maintenance expenditures required to obtain the expected future cash flows from the asset. Amortization methods and useful lives are reviewed periodically including at each financial year end.

The useful lives of intangible assets that is considered for amortization of intangible assets are as follows:

Intangible Asset	Management's estimate of useful life (in years)	
Computer Software		3
Technical Know How		3
Customer Relationship		7
Non-compete		3

An intangible asset is derecognised on disposal, or when no future economic benefits are expected from use or disposal. Gains or losses arising from derecognition of an intangible asset, measured as the difference between the net disposal proceeds and the carrying amount of the asset, are recognised in Statement of profit and loss when the asset is derecognised.

(e) Impairment of non-financial asset

Intangible assets and property, plant and equipment are evaluated for recoverability whenever events or changes in circumstances indicate that their carrying amounts may not be recoverable. For the purpose of impairment testing, the recoverable amount (i.e. the higher of the fair value less cost to sell and the value in- use) is determined on an individual asset basis unless the asset does not generate cash flows that are largely independent of those from other assets. In such cases, the recoverable amount is determined for the CGU to which the asset belongs.

If such assets are considered to be impaired, the impairment to be recognized in the statement of profit and loss is measured by the amount by which the carrying value of the assets exceeds the estimated recoverable amount of the asset. An impairment loss is reversed in the statement of profit and loss if there has been a change in the estimates used to determine the recoverable amount.

The carrying amount of the asset is increased to its revised recoverable amount, provided that this amount does not exceed the carrying amount that would have been determined (net of any accumulated amortization or depreciation) had no impairment loss been recognized for the asset in prior years.

(f) Inventories

Inventories are valued at the lower of cost and net realisable value. Cost of inventories comprises purchase price, costs of conversion and other costs incurred in bringing the inventories to their present location and condition. In determining the cost, weighted average cost is used. Net realizable value is the estimated selling price in the ordinary course of business, less estimated costs to sell. The comparison of cost and net realizable value is made on an item-by-item basis.

The method of determination of cost is as follows:

- Raw materials and components- on a weighted average basis
- Stores and spares on a weighted average basis
- Work-in-progress includes cost of conversion.
- Finished goods- includes cost of conversion.
- Goods in transit at purchase cost

The net realizable value of work-in-progress is determined with reference to the net realizable value of related finished goods. Raw materials and other supplies held for use in production of inventories are not written down below cost except in cases where material prices have declined, and it is estimated that the cost of the finished products will exceed their net realizable value. Fixed production overheads are allocated on the basis of normal capacity of production facilities. The provision for inventory obsolescence is assessed periodically and is provided as considered necessary.

Annexure V

Significant accounting policies (Continued)

(g) Financial Instruments

A. Financial assets

i) Recognition and initial measurement

Trade receivables and debt securities are initially recognized when they are originated. All other financial assets and liabilities are initially recognized when the Company becomes a party to contractual provisions of the instrument.

All financial instruments are recognised initially at fair value. Transaction costs that are attributable to the acquisition of the financial asset (other than financial assets recorded at fair value through profit or loss) are included in the fair value of the financial assets.

ii) Classification and subsequent measurement

Financial assets

On initial recognition, a financial instrument is classified and measured at

- · Amortised cost
- Fair value through other comprehensive income (FVOCI) debt instruments;
- Fair value through other comprehensive income (FVOCI) equity investments; or
- Fair value through profit and loss (FVTPL).

Financial assets are not classified subsequent to their initial recognition, except if and in the period the Company changes its business model for managing financial assets.

A financial asset is measured at amortised cost if it meets both the following conditions and is not designated as at FVTPL:

- The asset is held within a business model whose objective is to hold assets to collect contractual cash flows; and
- The contractual terms of the financial assets give rise on a specified date to cash flows that are solely payments of principal and interest on the principal amounts outstanding.

A debt investment is measured at FVTOCI if it meets both of the following conditions and is not designated as at FVTPL:

- The asset is held within a business model whose objective is achieved by both collecting contractual cash flow and selling financial
 assets; and
- The contractual terms of the financial assets give rise on a specified date to cash flows that are solely payments of principal and interest on the principal amounts outstanding.

On initial recognition of an equity investment that is not held for trading, the Company may irrevocably elect to present subsequent changes in the investment's fair value in OCI (designated as FVOCI- equity investment). This election is made on an investment-to-investment basis.

All financial assets not classified as amortised cost or FVOCI as described above are measured at FVTPL. On initial recognition, the Company may irrevocably designate a financial asset that otherwise meets the requirements to be measured at amortised cost or at FVOCI as at FVTPL, if doing so eliminates or significantly reduces an accounting mistake that would otherwise arise.

Financial assets: Subsequent measurement and gains and losses

Financial assets, at FVTPL:

These assets are subsequently measured at fair value. Net gains and losses, including any interest or dividend income are recognized in profit or loss.

Financial assets at amortised cost:

These assets are subsequently measured at amortised cost using the effective interest method. The amortised cost is reduced by impairment losses. Interest income, foreign exchange gains and losses and impairment are recognized in profit or loss. Any gain or loss on derecognition is recognized in profit or loss.

Debt investments at FVTOCI:

These assets are subsequently measured at fair value. Interest income under effective interest method, foreign exchange gains and losses and impairment are recognized in profit or loss. Other net gains and losses are recognized in OCI. On derecognition, gains and losses accumulated in OCI are reclassified to profit or loss.

Equity investments at FVTOCI:

These assets are subsequently measured at fair value. Dividends are recognized as income in profit or loss unless the dividend clearly represents a recovery of part of the cost of the investment. Other net gains and losses are recognized in OCI and are not reclassified to profit or loss.

Annexure V

Significant accounting policies (Continued)

Impairment of financial assets

The Company assesses on a forward-looking basis the expected credit losses associated with its assets carried at amortised cost. The impairment methodology applied depends on whether there has been a significant increase in credit risk. Note 34 details how the Company determines whether there has been a significant increase in credit risk.

In accordance with Ind AS 109, the Company applies expected credit loss ("ECL") model for measurement and recognition of impairment loss. The Company follows 'simplified approach' for recognition of impairment loss allowance on financial assets, trade receivables. The application of simplified approach does not require the Company to track changes in credit risk. Rather, it recognises impairment loss allowance based on lifetime ECLs at each reporting date, right from its initial recognition.

For recognition of impairment loss on other financial assets and risk exposure, the Company determines that whether there has been a significant increase in the credit risk since initial recognition. If credit risk has not increased significantly, 12-month ECL is used to provide for impairment loss. However, if credit risk has increased significantly, lifetime ECL is used. If in subsequent period, credit quality of the instrument improves such that there is no longer a significant increase in credit risk since initial recognition, then the Company reverts to recognising impairment loss allowance based on 12 month ECL.

iii) Derecognition of financial assets

A financial asset is derecognized only when:

- The Company has transferred the rights to receive cash flows from financial asset or
- Retains the contractual rights to receive the cash flows from financial asset but assumed a contractual obligation to pay the cash flows to one or more recipients.

Where the Company has transferred an asset, the Company evaluates whether it has transferred substantially all risks and rewards of ownership of the financial asset. In such cases, the financial asset is derecognized. Where the entity has not transferred substantially all risks and rewards of ownership of the financial asset, the financial asset is not derecognized.

Where the Company has neither transferred a financial asset nor retains substantially all risks and rewards of ownership of the financial asset, the financial asset is derecognized if the Company has not retained control of the financial asset. Where the Company retains control of the financial asset, the asset is continued to be recognized to the extent of continuing involvement in the financial asset.

B. Financial liability

i) Initial recognition and measurement

Financial liabilities are classified, at initial recognition, as financial liabilities at fair value through profit or loss or amortised cost. All financial liabilities are recognized initially at fair value and, in case of loans and borrowings and payables, net of directly attributable transaction costs.

ii) Subsequent measurement

The measurement of financial liabilities depends on their classification, as described below:

Financial liabilities at fair value through profit or loss

Financial liabilities at fair value through profit or loss include financial liabilities held for trading and financial liabilities designated upon initial recognition as at fair value through profit or loss. Financial liabilities are classified as held for trading if they are incurred for the purpose of repurchasing in the near term. This category also includes derivative financial instruments entered into by the Company that are not designated as hedging instruments in hedge relationships as defined by Ind AS 109. Separate embedded derivatives are also classified as held for trading unless they are designated as effective hedging instruments.

Gains or losses on liabilities held for trading are recognized in the profit or loss.

Financial liabilities designated upon initial recognition at fair value through profit or loss are designated as such at the initial date of recognition, and only if the criteria in Ind AS 109 are satisfied. For liabilities designated as FVTPL, fair value gains/ losses attributable to changes in own credit risk are recognized in OCI. These gains/ losses are not subsequently transferred to statement of profit and loss. However, the Company may transfer the cumulative gain or loss within equity. All other changes in fair value of such liability are recognized in the statement of profit or loss. The Company has not designated any financial liability as at fair value through profit or loss.

Amortised cost

After initial recognition, interest-bearing loans and borrowings are subsequently measured at amortised cost using the Effective Interest Rate ("EIR") method. Gains and losses are recognized in profit or loss when the liabilities are derecognized as well as through the EIR amortization process.

Amortised cost is calculated by taking into account any discount or premium on acquisition and fees or costs that are an integral part of the EIR. The EIR amortization is included as finance costs in the statement of profit and loss.

Annexure V

Significant accounting policies (Continued)

Financial guarantee contracts

Financial guarantee contracts issued by the Company are those contracts that require a payment to be made to reimburse the holder for a loss it incurs because the specified party fails to make a payment when due in accordance with the terms of a debt instrument. Financial guarantee contracts are recognized initially as a liability at fair value, adjusted for transaction costs that are directly attributable to the issuance of the guarantee. Subsequently, the liability is measured at the higher of the amount of loss allowance determined as per impairment requirements of Ind AS 109 and the amount recognized less cumulative amortization.

Derecognition

A financial liability is derecognized when the obligation under the liability is discharged or cancelled or expires. When an existing financial liability is replaced by another from the same lender on substantially different terms, or the terms of an existing liability are substantially modified, such an exchange or modification is treated as the derecognition of the original liability and the recognition of a new liability. The difference in the respective carrying amounts is recognized in the statement of profit or loss.

Offsetting

Financial assets and financial liabilities are offset and the net amount reported in the balance sheet if there is a currently enforceable legal right to offset the recognized amounts and there is an intention to settle on a net basis, to realize the assets and settle the liabilities simultaneously.

(h) Cash and cash equivalents

Cash and cash equivalent includes cash on hand, other short-term, highly liquid investments with original maturities of three months or less that are readily convertible to known amounts of cash and which are subject to an insignificant risk of changes in value, and bank overdrafts.

(i) Cash dividend to equity holders of the Company

The Company recognises a liability to make cash distributions to equity holders of the Company when the distribution is authorised, and the distribution is no longer at the discretion of the Company. Final dividends on shares are recorded as a liability on the date of approval by the shareholders and interim dividends are recorded as a liability on the date of declaration by the Company's Board of Directors.

(j) Foreign Currency transactions and translations

Foreign currency are translated into the functional currency using the exchange rates at the dates of the transactions. Foreign currency denominated monetary assets and liabilities are translated into relevant functional currency at exchange rates in effect at the balance sheet date.

Foreign exchange gains and losses resulting from the settlement of such transactions and from the translation of monetary assets and liabilities denominated in foreign currencies at year end exchange rates are generally recognized in statement of profit and loss.

Non-monetary assets and non-monetary liabilities denominated in foreign currency and measured at fair value are translated at the exchange rate prevalent at the date when the fair value was determined. Non-monetary assets and non-monetary liabilities denominated in a foreign currency and measured at historical cost are translated at the exchange rate prevalent at the date of transaction. Translation differences on assets and liabilities carried at fair value are reported as part of the fair value gain or loss and are generally recognized in statement of profit and loss, except exchange differences arising from the translation of the following items which are recognized in OCI:

- equity investments at fair value through OCI (FVOCI)
- a financial liability designated as a hedge of the net investment in a foreign operation to the extent that the hedge is effective; and
- qualifying cash flow hedges to the extent that the hedges are effective.

(k) Employee benefits

(i) Defined contribution plan

A defined contribution plan is a post-employment benefit plan under which an entity pays specified contributions to a separate entity and has no obligation to pay any further amounts. The Company makes specified monthly contributions towards employee Provident Fund to Government administered Provident Fund Scheme which is a defined contribution plan. The Company's contribution is recognized as an expense in the statement of profit and loss during the period in which the employee renders the related service.

(ii) Defined benefit plans

The Company's gratuity plan is a defined benefit plan. The present value of gratuity obligation under such defined benefit plans is determined based on actuarial valuations carried out by an independent actuary using the Projected Unit Credit Method, which recognizes each period of service as giving rise to additional unit of employee benefit entitlement and measure each unit separately to build up the final obligation. The obligation is measured at the present value of estimated future cash flows. The discount rates used for determining the present value of obligation under defined benefit plans, is based on the market yields on Government securities as at the balance sheet date, having maturity periods approximating to the terms of related obligations.

Actuarial gains or losses are recognized in other comprehensive income. Further, the profit or loss does not include an expected return on plan assets. Instead net interest recognized in profit or loss is calculated by applying the discount rate used to measure the defined benefit obligation to the net defined benefit liability or asset. The actual return on plan assets above or below the discount rate is recognized as part of remeasurement of net defined liability or asset through other comprehensive income.

Annexure V

Significant accounting policies (Continued)

Remeasurements comprising actuarial gains or losses and return on plan assets (excluding amounts included in net interest on the net defined benefit liability) are not reclassified to profit or loss in subsequent periods.

The Company's gratuity scheme is administered through a third party trust and the provision for the same is determined on the basis of actuarial valuation carried out by an independent actuary. Provision is made for the shortfall, if any, between the amounts required to be contributed to meet the accrued liability for gratuity as determined by actuarial valuation and the available corpus of the funds.

(iii) Short-term employee benefits

All employee benefits falling due wholly within twelve months of rendering the services are classified as short term employee benefits, which include benefits like salaries, wages and performance incentives and are recognised as expenses in the period in which the employee renders the related service.

Short term employee benefits are measured on an undiscounted basis and are expensed as the related service is provided. A liability is recognized for the amount expected to be paid e.g. short term performance incentive, if the Company has a present legal or constructive obligation to pay this amount as a result of past services provided by the employee and the amount of obligation can be estimated reliably.

When the benefits of a plan are changed or when a plan is curtailed, the resulting change in benefit that relates to past service ('past service cost' or 'past service gain') or the gain or loss on curtailment is recognized immediately in profit or loss. The Company recognizes gains and losses on the settlement of a defined benefit plan when the settlement occurs.

(iv) Compensated absences:

Compensated absences which are not expected to occur within twelve months after the end of the period in which the employee renders the related services are recognised at an actuarially determined liability at the present value of the defined benefit obligation at the Balance sheet date. In respect of compensated absences expected to occur within twelve months after the end of the period in which the employee renders the related services, liability for short-term employee benefits is measured at the undiscounted amount of the benefits expected to be paid in exchange for the related service.

(l) Borrowing costs

Borrowing costs are interest and other costs (including exchange differences relating to foreign currency borrowings to the extent that they are regarded as an adjustment to interest costs) incurred in connection with the borrowing of funds. Borrowing costs allocated to and utilized for qualifying assets pertaining to the period from commencement of activities directly attributable to the acquisition, construction or production of upto the date of capitalisation of such asset are added to the cost of the assets. Qualifying asset is an asset that necessarily takes a substantial period of time to get ready for its intended use Borrowing cost also includes exchange differences to the extent regarded as an adjustment to the borrowing costs.. All other borrowing costs are expensed in the period in which they occur.

(m) Leases

The Company has applied Ind AS 116 using the full retrospective approach, hence, the comparative information has been restated.

The Company assesses at contract inception whether a contract is, or contains, a lease, that is if the contract conveys the right to control the use of an identified asset for a period of time in exchange for consideration.

Company as a lessee

The Company accounts for each lease component within the contract as a lease separately from non-lease components of the contract and allocates the consideration in the contract to each lease component on the basis of the relative stand-alone price of the lease component and the aggregate stand-alone price of the non-lease components.

The Company recognises a right-of-use (ROU) asset and a lease liability at the lease commencement date. The ROU asset is initially measured at cost, which comprises the initial amount of the lease liability adjusted for any lease payments made at or before the commencement date, plus any initial direct costs incurred and an estimate of costs to dismantle and remove the underlying asset or to restore the underlying asset or the site on which it is located, less any lease incentives received.

The ROU asset is subsequently depreciated using the straight-line method from the commencement date to the end of the lease term. The lease liability is initially measured at the present value of the lease payments that are not paid at the commencement date, discounted using the Company's incremental borrowing rate. It is remeasured when there is a change in future lease payments arising from a change in an index or rate, if there is a change in the Company's estimate of the amount expected to be payable under a residual value guarantee, or if the Company changes its assessment of whether it will exercise a purchase, extension or termination option.

When the lease liability is remeasured in this way, a corresponding adjustment is made to the carrying amount of the right-of-use asset, or is recorded in profit or loss if the carrying amount of the right-of-use asset has been reduced to zero.

The Company applies the short-term lease recognition exemption to all assets that have a lease term of 12 months or less from the commencement date. The lease payments associated with these leases are recognized as an expense on a straight-line basis over the lease term. Further, leases for which the underlying asset is of low value has been recognized immediately in the Statement of Profit and Loss.

S.J.S. Enterprises Limited (formerly known as S.J.S. Enterprises Private Limited) Annexure \mathbf{V}

Significant accounting policies (Continued)

(n) Taxation

Income tax expense comprises current and deferred income tax. Income tax expense is recognized in net profit in the statement of profit and loss except to the extent it relates to items recognized directly in equity, in which case it is recognized in other comprehensive income.

Current income tax for current and prior periods is recognized at the amount expected to be paid or recovered from the tax authorities, using the tax rates and tax laws that have been enacted or substantively enacted by the reporting date.

Deferred income tax assets and liabilities are recognized for all temporary differences arising between the tax bases of assets and liabilities and their carrying amounts in the Restated financial statements except for the cases mentioned below.

Deferred income tax assets and liabilities are measured using tax rates and tax laws that have been enacted or substantively enacted by the balance sheet date and are expected to apply to taxable income in the years in which those temporary differences are expected to be recovered or settled. The effect of changes in tax rates on deferred income tax assets and liabilities is recognized as income or expense in the period that includes the enactment or substantive enactment date.

Deferred tax is not recognized for temporary differences arising on the initial recognition of assets and liabilities in a transaction that is not a business combination and that affects neither accounting nor taxable profits or loss at the time of the transaction.

Deferred tax assets are recognised to the extent that it is probable that future taxable profits will be available against which they can be used. The Company recognises a deferred tax asset only to the extent that it has sufficient taxable temporary differences or there is convincing other evidence that sufficient taxable profits will be available against which such deferred tax can be realised. Deferred tax assets, unrecognised or recognised, are reviewed at each reporting date and are recognised/reduced to the extent that it is probable/no longer probable respectively that the related tax benefit will be realised.

Minimum alternative tax ('MAT') paid in accordance with the tax laws, which gives rise to future economic benefits in the form of adjustment of future tax liability, is considered as an asset if there is convincing evidence that the Company will pay normal income tax in future years. Ind AS 12 defines deferred tax to include carry forward of unused tax credits that are carried forward by the entity for a specified period of time. Accordingly, MAT credit entitlement is grouped with deferred tax assets (net) in the balance sheet.

The Company offsets, the current tax assets and liabilities (on a year on year basis) and deferred tax assets and liabilities, where it has a legally enforceable right and where it intends to settle such assets and liabilities on a net basis.

(o) Provisions and Contingent Liabilities

(i) Provisions

Provisions are recognised when the Company has a present obligation (legal or constructive) as a result of a past event, it is probable that an outflow of resources embodying economic benefits will be required to settle the obligation and a reliable estimate can be made of the amount of the obligation. When the Company expects some or all of a provision to be reimbursed, the expense relating to a provision is presented in the statement of profit and loss net of any reimbursement. If the effect of the time value of money is material, provisions are discounted using a current pre-tax rate that reflects, when appropriate, the risks specific to the liability. When discounting is used, the increase in the provision due to the passage of time is recognised as a finance cost. Expected future operating losses are not provided for.

(ii) Onerous contract

Provision for onerous contracts. i.e. contracts where the expected unavoidable cost of meeting the obligations under the contract exceed the economic benefits expected to be received under it, are recognised when it is probable that an outflow of resources embodying economic benefits will be required to settle a present obligation as a result of an obligating event based on a reliable estimate of such obligation.

(iii) Contingent liabilities

A disclosure for contingent liabilities is made where there is a possible obligation or a present obligation that may probably not require an outflow of resources. When there is a possible or a present obligation where the likelihood of outflow of resources is remote, no provision or disclosure is made.

(p) Earnings per share

The basic earnings per share is computed by dividing the net profit attributable to the owners of the Company for the year by the weighted average number of equity shares outstanding during reporting period.

The number of shares used in computing diluted earnings per share comprises the weighted average shares considered for deriving basic earnings per share and also the weighted average number of equity shares which could have been issued on the conversion of all dilutive potential equity shares.

Dilutive potential equity shares are deemed converted as of the beginning of the reporting date, unless they have been issued at a later date. In computing diluted earnings per share, only potential equity shares that is dilutive and which either reduces earnings per share or increase loss per share are included. The Company does not have any dilutive equity shares.

Annexure V

Significant accounting policies (Continued)

(q) Segment reporting

Operating segments are reported in a manner consistent with the internal reporting provided to the chief operating decision maker (CODM). The Company has identified one reportable segment based on the dominant source, nature of risks and return and the internal organisation and management structure and for which discrete financial information is available. The CODM monitors the operating results of the entity as a whole for the purpose of making decisions about resource allocation and performance assessment. Refer Note 41 for segment information and segment reporting.

(r) Cash flow statement

Cash flows are reported using the indirect method, whereby net profit before taxes for the period is adjusted for the effects of transactions of a non-cash nature, any deferrals or accruals of past or future operating cash receipts or payments and item of income or expenses associated with investing or financing cash flows. The cash flows from operating, investing and financing activities of the Company are segregated.

(s) First-time adoption of Ind AS

Overall Principle:

The Company has prepared opening balance sheet as per Ind AS as of 01 April 2019 (transition date) by recognising all assets and liabilities whose recognition is required by Ind AS, not recognising items of assets or liabilities which are not permitted by Ind AS, by reclassifying items from previous Indian GAAP to Ind AS as required under Ind AS, and applying Ind AS in measurement for recognised assets and liabilities. However, this principle is subject to the certain exception and certain optional exemptions availed by the Company as detailed below.

(i) Deemed cost for Property, plant and equipment:

As permitted by Ind AS 101, the Company has elected to fair value its freehold land and uses that fair value as its deemed cost at the date of transition, viz., 01 April 2019. With respect to the remaining item of property, plant and equipment and intangible assets, the Company has elected to value them in accordance with Ind AS 16 and Ind AS 38 respectively.

(ii) Past business combinations:

The Company has elected to apply Ind AS 103 Business Combinations retrospectively to past business combinations that occurred before the Ind AS transition date of 01 April 2019, from 01 April 2018. Consequently,

- (a) The Company has kept the same classification for the past business combinations, for business acquisitions prior to 01 April 2018, as in its previous GAAP financial statements;
- (b) For business combinations taking place between 01 April 2018 to 01 April 2019 (date of transition), the Company has recognised assets and liabilities that were not recognised in accordance with previous GAAP in the balance sheet of the Company and would qualify for recognition in accordance with Ind AS;

(iii) Leases:

- 1. Company chose to assess whether a contract contains a lease on the basis of facts and circumstances existing as at transition date (instead of lease inception date).
- 2. As at the date of transition to Ind AS, Company chose to apply on a lease-by-lease basis:
- (a) apply a single discount rate to a portfolio of leases with reasonably similar characteristics
- (b) elect not to recognize ROU and lease liability for leases whose term ends within 12 months of the date of transition or underlying asset is of low value
- (c) exclude initial direct costs from the measurement of the right-of-use asset at the date of transition to Ind AS.
- (d) use hindsight, such as in determining the lease term if the contract contains options to extend or terminate the lease.

(iv) Derecognition of financial assets and liabilities:

The Company has applied the derecognition requirements of financial assets and financial liabilities prospectively for transactions occurring on or after 01 April 2019 (the transition date).

$(v) \quad Impairment \ of \ financial \ assets:$

The Company has applied the impairment requirements of Ind AS 109 retrospectively; however, as permitted by Ind AS 101, it has used reasonable and supportable information that is available without undue cost or effort to determine the credit risk at the date that financial instruments were initially recognised in order to compare it with the credit risk at the transition date. Further, the Company has not undertaken an exhaustive search for information when determining, at the date of transition to Ind AS, whether there have been significant increases in credit risk since initial recognition, as permitted by Ind AS 101.

(vi) Defined benefit plans:

Under Ind AS, remeasurements i.e. actuarial gains and losses and the return on plan assets, excluding amounts included in the net interest expense on the net defined benefit liability are recognized in other comprehensive income instead of profit or loss. Under the previous GAAP, these remeasurements were forming part of the profit or loss for the year.

Annexure V

Significant accounting policies (Continued)

(t) Recent Indian Accounting Standards (Ind-AS)

On 24 March 2021, the Ministry of Corporate Affairs ("MCA") through a notification, amended Schedule III of the Companies Act, 2013. The amendments revise Division I, II and III of Schedule III and are applicable from 01 April 2021. Key amendments relating to Division II which relate to companies whose restated financial statements are required to comply with Companies (Indian Accounting Standards) Rules 2015 are:

Balance Sheet:

- · Lease liabilities should be separately disclosed under the head 'financial liabilities', duly distinguished as current or non-current.
- Certain additional disclosures in the statement of changes in equity such as changes in equity share capital due to prior period errors and restated balances at the beginning of the current reporting period.
- Specified format for disclosure of shareholding of promoters.
- Specified format for ageing schedule of trade receivables, trade payables, capital work-in-progress and intangible asset under development.
- If a company has not used funds for the specific purpose for which it was borrowed from banks and financial institutions, then disclosure of details of where it has been used.
- Specific disclosure under 'additional regulatory requirement' such as compliance with approved schemes of arrangements, compliance with number of layers of companies, title deeds of immovable property not held in name of company, loans and advances to promoters, directors, key managerial personnel (KMP) and related parties, details of benami property held etc.

Statement of profit and loss:

• Additional disclosures relating to Corporate Social Responsibility (CSR), undisclosed income and crypto or virtual currency specified under the head 'additional information' in the notes forming part of the Restated financial statements.

The amendments are extensive, and the Company will evaluate the same to give effect to them as required by law.

Annexure VI

Part A: Restatement adjustment to audited financial statement

The summary of results of restatement adjustments made in the audited financial statements for the respective years and its impact on the profit/(loss) of the Company is as follows:

			(₹ in million)
	For the year ended	For the year ended	For the year ended
	31 March 2021	31 March 2020	31 March 2019
			(Proforma)
Net profit/(loss) as per audited/proforma financial statements under Ind AS*	477.65	412.85	376.01
Material adjustments on account of restatement:	-	-	-
Restated profit/(loss) after tax	477.65	412.85	376.01

^{*} Refer note No. 43 of Annexure VII for reconciliation of equity under previous GAAP and Ind AS as at 31 March 2020, 31 March 2019 (Proforma) and 01 April 2018 (Proforma) and Ind AS statement of profit and loss for the year ended 31 March 2020 and 31 March 2019 (Proforma).

Note: The above statement should be read together with significant accounting policies in Annexure V, restatement adjustments to audited financial statements in Annexure VI and notes to the restated financial statements in Annexure VII.

Non-adjusting items:

In addition to the audit opinion on the financial statements, the auditors are required to comment upon the matters included in the Companies (Auditor's Report) Order, 2016 ("the CARO 2016 Order") issued by the Central Government of India under sub-section (11) of Section 143 of Companies Act, 2013 on the financial statements as at and for the financial years ended 31 March 2021, 31 March 2020 and 31 March 2019 respectively. Certain statements/comments included in the CARO in the financial statements, which do not require any adjustments in the Restated Financial Information are reproduced below in respect of the financial statements presented.

Annexure to auditor's report for the financial year ended 31 March 2021: Clause (ii) of CARO 2016 Order

The inventory, except for goods in transit, has been physically verified by the management during the year. In our opinion, the frequency of such verification is reasonable. The discrepancies noticed on verification between physical stocks and the book records were not material.

Clause vii(a) of CARO 2016 Order

According to the information and explanations given to us and on the basis of our examination of the records of the Company, amounts deducted/accrued in the books of account in respect of undisputed statutory dues including provident fund, employees' state insurance, income tax, goods and services tax, duty of custom and other material statutory dues have generally been regularly deposited during the year by the Company with the appropriate authorities though there have been slight delays in a few cases. As explained to us, the Company did not have any dues on account of duty of excise, services tax, value added tax, sales tax and cess.

Clause vii(b) of the CARO 2016 Order

According to the information and explanations given to us, there are no dues of income tax, goods and services tax, sales tax, services tax, value added tax, duty of customs and duty of excise which have not been deposited with the appropriate authorities on account of any dispute, except for the following:

Nature of statute	Nature of dues	Amount	Period to which the amount relates	Forum where dispute is pending	
		(In ₹)	(Assessment Year)	is penuing	
The Income tax Act, 1961	Income tax and interest	16,317,609	2009-2010, 2014-2015,	Deputy Commissioner,	
The income tax Act, 1901	income tax and interest	(*16,317,609)	2017-2018 & 2018-2019	Income Tax, Bengaluru	
The Central Excise Act, 1944	Sales Rejections which were not repaired Or reworked Cenvat Credit availed for the period From 01.05.2004 To 12.05.2009	3,431,271 (**3,000,000)	June 2006 to March 2009	Customs, Excise and Service Tax Appellate Tribunal, Bengaluru	

^{*} Amount represents amounts adjusted by tax authorities.

^{**} Amount mention in parenthesis represents payments made under protest.

Annexure VI

Part A: Restatement adjustment to audited financial statement

Non-adjusting items (continued)

Annexure to auditor's report for the financial year ended 31 March 2020:

Clause (ii) of CARO 2016 Order

The inventory, except for goods in transit, has been physically verified by the management during the year. In our opinion, the frequency of such verification is reasonable. The discrepancies noticed on verification between physical stocks and the book records were not material.

Clause vii (a) of the CARO 2016 Order

According to the information and explanations given to us and on the basis of our examination of the records of the Company, amounts deducted/accrued in the books of account in respect of undisputed statutory dues including provident fund, employees' state insurance, income tax, goods and service tax, duty of custom, cess and other material statutory dues have generally been regularly deposited during the year by the Company with the appropriate authorities though there have been delays in a few cases. As explained to us, the Company did not have any dues on account of duty of excise, service tax, value added tax and sales tax.

Clause vii (b) of the CARO 2016 Order

According to the information and explanations given to us, there are no dues of income tax, goods and services tax, sales tax, services tax, value added tax, duty of customs and duty of excise which have not been deposited with the appropriate authorities on account of any dispute, except for the following:

Nature of statute	Nature of dues	Amount	Period to which the amount relates	Forum where dispute is pending
		(In INR)	(Assessment Year)	is penuing
Income tax Act, 1961	Income Tax	2,55,282	2002-2003	Income Tax Appellate Tribunal
Income tax Act, 1961	Income Tax	4,02,280	2011-2012	Assistant Commissioner, Income Tax
Central Excise Act, 1944	Excise Duty	4,31,271		Customs, Excise and Service Tax Appellate Tribunal
Income tax Act, 1961	Income Tax	2,44,920	20014-15	Deputy Commissioner, Income Tax

Annexure to auditor's report for the financial year ended 31 March 2019:

Clause (ii) of CARO 2016 Order

The inventory, except for goods in transit, has been physically verified by the management during the year. In our opinion, the frequency of such verification is reasonable. The discrepancies noticed on verification between physical stocks and the book records were not material.

Clause vii (a) of CARO 2016 Order

According to the information and explanations given to us and on the basis of our examination of the records of the Company, amounts deducted/accrued in the books of account in respect of undisputed statutory dues including provident fund, employees' state insurance, income tax, goods and service tax, duty of custom, cess and other material statutory dues have generally been regularly deposited during the year by the Company with the appropriate authorities though there have been delays in a few cases. As explained to us, the Company did not have any dues on account of duty of excise, service tax, value added tax and sales tax.

Clause vii(b) of the CARO 2016 Order

According to the information and explanations given to us, there are no dues of income tax, goods and services tax, sales tax, services tax, value added tax, duty of customs and duty of excise which have not been deposited with the appropriate authorities on account of any dispute, except for the following:

Nature of statute	Nature of dues	Amount	Period to which the amount relates	Forum where dispute is pending	
		(In Rs)	(Assessment Year)	13 pending	
Income tax Act, 1961	Income tax	2,55,282	2002-2003	Income Tax Appellate Tribunal	
Income tax Act, 1961	Income tax	4,02,280	2011-2012	Assistant Commissioner, Income Tax	
Central Excise Act, 1944	Excise duty	4,31,271		Customs, Excise and Service Tax Appellate Tribunal	
Income tax Act, 1961	Income tax	2,44,920	2014-2015	Deputy Commissioner, Income Tax	

Annexure VII
Notes to the restated financial statements

3 Property, plant and equipment

										(₹ in million)
Particulars	Freehold Land**	Building	Electrical installations	Plant and machineries	Furniture and fixtures	Computers (including servers)	Office equipment	Vehicles	Total Ca	apital work-ir progress
Cost or Deemed Cost*										
Balance as at 01 April 2018 (Proforma)	278.10	52.63	22.76	523.70	10.21	15.57	20.66	20.62	944.25	528.50
Additions	-	448.35	122.73	326.24	12.26	6.21	29.05	4.69	949.53	(526.68)
Deletions	-	-	(2.91)	(6.88)	(1.95)	(8.06)	(4.89)	(3.02)	(27.71)	
As at 31 March 2019 (Proforma)	278.10	500.98	142.58	843.06	20.52	13.72	44.82	22.29	1,866.07	1.82
Additions	-	6.83	0.03	126.43	5.22	1.18	0.47	11.20	151.36	0.64
Deletions	-	-	-	(1.62)	-	-	(0.19)	(0.01)	(1.82)	-
As at 31 March 2020	278.10	507.81	142.61	967.87	25.74	14.90	45.10	33.48	2,015.61	2.46
Additions	-	-	-	46.57	4.68	1.86	2.39	11.68	67.18	40.06
Deletions	-	-	(8.18)	(32.76)	(2.38)	(0.53)	(2.20)	(7.59)	(53.64)	-
As at 31 March 2021	278.10	507.81	134.43	981.68	28.04	16.23	45.29	37.57	2,029.15	42.52
Accumulated depreciation										
As at 01 April 2018 (Proforma)	-	22.27	15.19	273.64	8.39	12.48	12.46	7.31	351.74	-
Depreciation for the year	-	11.25	7.15	56.36	0.82	2.20	5.07	2.65	85.50	-
Depreciation on deletions	-	-	(2.76)	(5.31)	(1.82)	(7.66)	(4.64)	(0.80)	(22.99)	-
As at 31 March 2019 (Proforma)	-	33.52	19.58	324.69	7.39	7.02	12.89	9.16	414.25	-
Depreciation for the year	-	15.94	12.80	69.35	1.47	2.98	7.81	3.65	114.00	
Depreciation on deletions	-	-	_	(0.31)	-	-	(0.16)	-	(0.47)	-
As at 31 March 2020	-	49.46	32.38	393.73	8.86	10.00	20.54	12.81	527.78	-
Depreciation for the year	-	16.02	12.88	88.61	1.99	2.88	7.86	3.44	133.68	_
Depreciation on deletions	-	-	(7.77)	(23.84)	(1.97)	(0.50)	(2.07)	(5.18)	(41.33)	-
As at 31 March 2021	-	65.48	37.49	458.50	8.88	12.38	26.33	11.07	620.13	-
Net carrying amount*										
As at 01 April 2018 (Proforma) [#]	278.10	30.36	7.57	250.06	1.82	3.09	8.20	13.31	592.51	528.50
As at 31 March 2019 (Proforma)#	278.10	467.46	123.00	518.37	13.13	6.70	31.93	13.13	1,451.82	1.82
As at 31 March 2020	278.10	458.35	110.23	574.14	16.88	4.90	24.56	20.67	1,487.83	2.46
As at 31 March 2021	278.10	442.33	96.94	523.18	19.16	3.85	18.96	26.50	1,409.02	42.52

^{*}Refer note 43A(i)

^{**}The Company has elected to measure its freehold land at fair value as its deemed cost on the transition date to Ind AS i.e. 01 April 2019 (read along with note 39).

[#] Refer note 17 (i)

Annexure VII
Notes to the restated financial statements

4 Intangible assets

							(₹ in million)
Particulars			Oth	er intangible assets	S		Total
	Goodwill **	Software	Technical	Customer	Non-	Total (B)	(A+B)
	(A)		Know-how	relationship**	compete**		(A+D)
Cost or Deemed Cost*							
As at 01 April 2018 (Proforma)	-	12.10	2.92	-	-	15.02	15.02
Additions	-	9.26	-	-	-	9.26	9.26
Additions through business combination (refer note 42)	39.51	-	-	37.56	12.20	49.76	89.27
Deletions	-	(0.24)	-	-	-	(0.24)	(0.24)
As at 31 March 2019 (Proforma)	39.51	21.12	2.92	37.56	12.20	73.80	113.31
Additions	-	1.58	-	-	-	1.58	1.58
As at 31 March 2020	39.51	22.70	2.92	37.56	12.20	75.38	114.89
Additions	-	0.72	-	-	-	0.72	0.72
As at 31 March 2021	39.51	23.42	2.92	37.56	12.20	76.10	115.61
Accumulated amortization							
As at 01 April 2018 (Proforma)	-	9.54	2.92	-	-	12.46	12.46
Amortization for the year	-	2.45	-	4.92	3.73	11.10	11.10
Amortization for Disposal	-	(0.22)	-	-	-	(0.22)	(0.22)
As at 31 March 2019 (Proforma)	-	11.77	2.92	4.92	3.73	23.34	23.34
Amortization for the year	-	3.90	-	5.37	4.06	13.33	13.33
As at 31 March 2020	-	15.67	2.92	10.29	7.79	36.67	36.67
Amortization for the year	-	4.02	-	5.37	4.06	13.45	13.45
As at 31 March 2021	-	19.69	2.92	15.66	11.85	50.12	50.12
Net carrying amount							
As at 01 April 2018 (Proforma)	-	2.56	-	-	-	2.56	2.56
As at 31 March 2019 (Proforma)	39.51	9.35	_	32.64	8.47	50.46	89.97
As at 31 March 2020	39.51	7.03	_	27.27	4.41	38.71	78.22
As at 31 March 2021	39.51	3.73	-	21.90	0.35	25.98	65.49

^{*}Refer note 43A(i)

The recoverable amount of a cash-generating unit (CGU) is the higher of its fair value less costs of disposal and its value in use. The Company is expected to benefit from the synergies of the business acquisition and the Company is considered as a single CGU. For the purpose of determining fair value of a CGU, the estimated future cash flows are discounted to their present value using a pre-tax discount rate that reflects current market assessments of the time value of money and the risks specific to the asset for which the estimates of future cash flows have not been adjusted.

As of 31 March 2021 and 31 March 2020, the estimated recoverable amount of the CGU exceeded its carrying amount, hence no impairment is triggered.

^{**}Refer note 42

Annexure VII Notes to the restated financial statements

5 Loans

Carried at amortised cost

Carried at amortised cost			(₹ in million)	
Particulars	As at	As at	As at	
	31 March 2021	31 March 2020	31 March 2019	
			(Proforma)	
Non-current				
Unsecured, considered good				
Security deposit [refer Note 43 D(iv)]	7.87	9.78	8.05	
	7.87	9.78	8.05	
Current				
Unsecured, considered good				
Loans to employees	0.95	0.74	0.91	
Security deposit [refer Note 43 D(iv)]	0.73	0.86	0.71	
	1.68	1.60	1.62	

6 Other financial assets

Particulars	As at	As at	As at	
	31 March 2021	31 March 2020	31 March 2019	
			(Proforma)	
Non-current				
Unsecured, considered good				
Margin money deposits*	0.10	0.10	0.10	
	0.10	0.10	0.10	
Current				
Unsecured, considered good				
Interest accrued on fixed deposit	3.05	0.09	0.08	
Export incentives receivables	0.58	1.99	-	
	3.63	2.08	0.08	

^{*} Margin money provided as guarantee for Gurgaon Warehouse to Value Added Tax and Central Sales Tax Department.

7 Income tax assets (net)

Particulars	As at 31 March 2021	As at 31 March 2020	(₹ in million) As at 31 March 2019 (Proforma)
Non - current			<u> </u>
Advance tax and tax deducted at source, net of provision for tax [refer Note 32(d)]	16.36	54.83	54.48
	16.36	54.83	54.48

8 Other assets

Particulars	As at	As at	(₹ in million) As at
The details	31 March 2021	31 March 2020	31 March 2019 (Proforma)
Non - current			
Unsecured, considered good			
Capital advances (refer note c)	17.35	56.01	68.75
Other advances			
- Prepaid gratuity (refer note 40)	2.69	5.30	2.17
- Prepaid compensated absences (refer note 40)	0.53	-	-
Indirect tax paid under protest	-	3.00	3.00
Receivables from government authorities	10.57	15.41	15.41
	31.14	79.72	89.33
Unsecured, considered doubtful			
Indirect tax paid under protest	3.00	-	-
Less: Provision (refer note a)	(3.00)	-	-
	-	-	-
Receivables from government authorities	4.84	-	-
Less: Provision (refer note b)	(4.84)	-	-
	-	-	-
	31.14	79.72	89.33

8 Other assets (continued)

Current

			(₹ in million)
Particulars	As at 31 March 2021	As at 31 March 2020	As at 31 March 2019 (Proforma)
Unsecured, considered good			
Prepaid expenses	17.88	6.53	3.76
Balances with government authorities	1.29	4.40	0.58
Advance to suppliers	32.00	19.95	14.34
Other advances			
- Prepaid gratuity (refer note 40)	6.99	6.67	4.05
- Prepaid compensated absences (refer note 40)	1.44	3.40	-
Others	0.26	0.21	0.21
	59.86	41.16	22.94

a) The provision pertains to payment made to Central Excise Department under protest.

On account of the dispute, the acquisition compensation amount has been deposited by BMRCL in the Court till the final settlement. During the year, the Company has made a total provision of ₹4.84 million primarily towards the female legal heir share of claim.

c) Pursuant to a memorandum of understanding ('MOU") dated 8 April 2010, the Company had paid an advanced money of ₹ 15.00 million for lease of four acres of land for construction of a new factory covering 150,000 square feet for a period of 20 years. Subsequently, the land could not be converted to Industrial land due to conversion restriction from the civic authority. Consequently, the Company has requested for refund of the advance amount due to failure to satisfaction of the terms of the MoU. On non-receipt of the advance amount, the Company filed Suit in the Court of the City Civil and Sessions Judge, Mayo Hall, Bangalore during the year ended 31 March 2011. The matter is currently pending in the court for further hearing.

9 Inventories (Valued at lower of cost and net realizable value)

			(₹ in million)
Particulars	As at	As at	As at
	31 March 2021	31 March 2020	31 March 2019
			(Proforma)
Raw materials (refer note (a) and (b))	172.35	136.12	126.70
Good-in-transit	43.02	25.48	11.44
Work-in-progress	51.76	48.69	13.83
Finished goods (refer note (b))	101.96	85.79	103.07
Stores and spares	6.28	7.03	3.54
	332.35	277.63	247.14

⁽a) Including goods in transit as on 31 March 2021 ₹43.02 million (31 March 2020 ₹25.48 million , 31 March 2019 (Proforma) ₹11.44 million)

(₹ in million)

10 Current Investments

	As at	As at	As at
Particulars	31 March 2021	31 March 2020	31 March 2019
			(Proforma)
Investment in Mutual funds - Unquoted*	814.66	695.55	550.39
Carried at fair value through statement of profit and loss (FVTPL)			
			(₹ in million)
Particulars	As at	As at	As at
	31 March 2021	31 March 2020	31 March 2019
No. 15 Hall B. D. A. Le J. B.			(Proforma)
Mutual Fund held in liquid mutual fund units			
Nil units (31 March 2020:Nil unit; 31 March 2019 (Proforma): 405,694.32 units) in Birla Sun	-	-	40.67
Life Cash Plus			
Nil units (31 March 2020: Nil unit; 31 March 2019 (Proforma): 401,780.06 units) in ICICI	-	-	40.25
Prudential Liquid Fund			
Nil units (31 March 2020: Nil unit; 31 March 2019 (Proforma): 20,066.08 units) in Axis liquid	-	-	20.09
Fund			
Nil units (31 March 2020: Nil unit; 31 March 2019 (Proforma): 38,353.67 units) Reliance	-	-	58.66
Liquid Fund Treasury Plan			
Nil units (31 March 2020: Nil unit; 31 March 2019 (Proforma): 31,625.85 units) in UTI Liquid	-	-	31.73
cash plan			40.00
Nil units (31 March 2020: Nil unit; 31 March 2019 (Proforma): 401,752.62 units) Aditya Birla	-	-	40.29
Sun Life Savings Fund 117,486.89 units (31 March 2020: 111,079.49, 31 March 2019 (Proforma): Nil unit) in Aditya	130.36	119.77	
Birla Sun Overnight Fund - Reg - Growth	130.30	119.//	-

b) Bangalore Metro Rail Corporation Limited (BMRCL) has acquired a portion of the freehold land for an agreed compensation of ₹15.41 million (including tax deducted at source). On the above land, one of the female legal heir of the erstwhile owner of the freehold land has raised an allegation for separate possession of certain portion of the freehold land (Also refer note 39).

⁽b) Value of inventories above is stated after provisions ₹42.62 million (31 March 2020: ₹14.33 million, 31 March 2019 (Proforma): Nil) for write-downs to net realisable value and provision for slow-moving and obsolete items.

10 Current Investments (continued)

Particulars	As at	As at	(₹ in million)
raruculars	31 March 2021	31 March 2020	As a 31 March 201 (Proforma
Mutual Fund held in liquid mutual fund units (continued)			,
Nil units (31 March 2020: 43,449.87 units; 31 March 2019 (Proforma):Nil unit) in Kotak	-	46.28	-
Overnight Fund - Growth			
6519.92 units (31 March 2020: 12,492.62 units, 31 March 2019 (Proforma): Nil unit) in SBI	21.64	40.28	-
Magnum Overnight Fund - Growth			
12,309.15 units (31 March 2020: 12,218.21 units, 31 March 2019 (Proforma): Nil unit) in UTI	34.39	33.14	-
Overnight Fund Growth			
104,687.4 units (31 March 2020: Nil unit, 31 March 2019 (Proforma): Nil unit) in Axis	113.75	-	-
Overnight Fund - Reg - Growth	00.66		
30,477.46 units (31 March 2020: Nil unit, 31 March 2019 (Proforma): Nil unit) in HDFC	92.66	-	-
Overnight Fund - Reg - Growth	110.00		
1,005,205.37 units (31 March 2020: Nil unit, 31 March 2019 (Proforma): Nil unit) in Nippon	110.80	-	-
India Overnight Fund - Reg - Growth			
Mutual Fund held in arbitrage mutual fund units	161.44		
5,556,827.67 units (31 March 2020: Nil unit, 31 March 2019 (Proforma): Nil unit) in Kotak	161.44	-	-
Equity Arbitrage Fund - Reg - Growth			
7,183,204.63 units (31 March 2020: Nil unit, 31 March 2019 (Proforma): Nil unit) in Nippon	149.62	-	-
India Arbitrage Fund - Reg - Growth			
Nil units (31 March 2020: 10,263,288.06; 31 March 2019 (Proforma): 4,650,682) in Kotak	-	109.74	49.80
Equity Arbitrage Fund			
Nil units (31 March 2020: 8,292,906.5; 31 March 2019 (Proforma): 7,885,754) in ICICI	-	113.40	107.41
Prudential Equity Arbitrage Fund			
Nil units (31 March 2020: 21,829,791.38 units; 31 March 2019 (Proforma): 15,197,299 units)	-	232.94	161.49
n Reliance Arbitrage Advantage Fund			
Aggregate amount of unquoted investment and market value, thereof	814.66	695.55	550.39
Information about the Company's exposure to credit and market risks, and fair value measuremer!	ıt is included in note 3	4 & note 35.	
Frade receivables			

11

			(₹ in million)
Particulars	As at 31 March 2021	As at 31 March 2020	As at 31 March 2019 (Proforma)
Current			(
Unsecured			
Considered good	597.30	448.26	457.66
Considered doubtful	1.27	5.22	1.09
	598.57	453.48	458.75
Less: Impairment allowance	(1.27)	(5.22)	(1.09)
Net trade receivables	597.30	448.26	457.66

The Company's exposure to credit and currency risks, and loss allowances related to trade receivables is disclosed in note 35.

12 Cash and cash equivalents

			(₹ in million)
Particulars	As at	As at	As at
	31 March 2021	31 March 2020	31 March 2019
			(Proforma)
Balances with banks:			
- in current accounts	196.13	72.09	19.35
- in Exchange earner's foreign currency accounts	16.37	31.86	6.07
- Deposits with original maturity of less than 3 months	3.40	3.40	3.40
Cash on hand	0.22	0.26	0.19
	216.12	107.61	29.01

13 Bank balance other than cash and cash equivalents

•			(₹ in million)
Particulars	As at 31 March 2021	As at 31 March 2020	As at 31 March 2019 (Proforma)
Current			
Other bank balances			
In deposit accounts (with original maturity of more than 3 months and	159.94		
less than 12 months)		-	-
	159.94	-	-

14 Share capital

Particulars	As at 31 March 2021	As at 31 March 2020	(₹ in million) As at 31 March 2019 (Proforma)
Authorised Equity shares			
35,000,000 (31 March 2020- 31,000,000; 31 March 2019 (Proforma) - 31,000,000) equity shares of ₹10 each	350.00	310.00	310.00
	350.00	310.00	310.00

During the year ended 31 March 2021, the Company vide its resolution dated 11 March 2021 has increased their authorised share capital by ₹40 million.

Issued, subscribed and fully paid-up shares

			(₹ in million)
Particulars	As at	As at	As at
	31 March 2021	31 March 2020	31 March 2019
			(Proforma)
Equity share			
30,437,904 (31 March 2020- 30,437,904; 31 March 2019 (Proforma) - 30,437,904)	304.38	304.38	304.38
equity shares of ₹10 each			
	304.38	304.38	304.38

(a) Reconciliation of the shares outstanding at the beginning and end of the reporting year

(₹ in million)

Particulars	As at	t	As	at	As a	t
	31 March	2021	31 Mar	ch 2020	31 March	2019
					(Profor	ma)
	Number of	Amount	Number of	Amount	Number of	Amount
	shares		shares		shares	
Equity shares						
At the beginning of the year	3,04,37,904	304.38	3,04,37,904	304.38	3,04,37,904	302.19
Issued during the year*	-	-	-	-	=	2.19
At the end of the year	3,04,37,904	304.38	3,04,37,904	304.38	3,04,37,904	304.38

^{*}During the year ended 31 March 2018, the Company has made preferential allotment of 437,904 equity shares of ₹10.00 each at ₹100.00 per share. The shares were partly paid up as at 31 March 2018 and fully paid as at 31 March 2019 (Proforma).

(b) Rights, preferences and restrictions attached to equity shares

The Company has only one class of equity shares having par value of ₹10 each. All equity shares carry similar voting rights of 1:1 and similar dividend rights. In the event of liquidation of the Company, the holders of equity shares will be entitled to receive any of the remaining assets of the Company, after distribution of all preferential amounts, if any. The distribution will be in proportion to the number of equity shares held by the shareholders.

(c) Shares held by holding company:

Particulars	As at 31 March 2	021	As a 31 March		As at 31 March 2 (Proforn	2019
	Number of shares	%	Number of shares	%	Number of shares	%
Equity shares of ₹10 each fully paid up held by:						
Evergraph Holdings Pte. Ltd.	2,37,00,000	77.86%	2,37,00,000	77.86%	2,37,00,000	77.86%

(d) Details of shareholders holding more than 5% shares of a class of shares in the Company: -

Particulars	31 March 2021 31 March 2020 31 Ma						ch 2019
	Number of shares	% holding in the class	Number of shares	% holding in the class	Number of shares	% holding in the class	
Equity shares of ₹10 each fully paid up held by:							
Evergraph Holdings Pte. Ltd. K.A.Joseph	2,37,00,000 63,11,960	77.86% 20.74%	2,37,00,000 63,11,960	77.86% 20.74%	2,37,00,000 63,11,960	77.86% 20.74%	

Annexure VII

Notes to the restated financial statements

(e) Aggregate number of bonus shares issued, shares issued for consideration other than cash and shares bought back during the period of five years immediately preceding the reporting date:

During the financial year ended 31 March 2017, the Company had allotted 27,000,000 bonus shares of ₹10 each at par to then existing shareholders in the proportion of 9 equity shares of ₹10 each for one equity share held by them by capitalisation of surplus. No shares have been bought back, or issued for consideration other than cash during the five years immediately preceding the financial year other than above.

15 Other equity

			(₹ in million)
Particulars	As at	As at	As at
	31 March 2021	31 March 2020	31 March 2019
			(Proforma)
Securities premium account [Refer Note (a)]	39.41	39.41	39.41
Retained earnings [Refer Note (b)]	2,805.02	2,449.13	2,036.28
General reserve [Refer Note (c)]	8.85	8.85	8.85
Other comprehensive income [Refer Note (d)]	(5.50)	(5.27)	(3.35)
	2,847.78	2,492.12	2,081.19
			(₹ in million)
Particulars	As at	As at	As at
	31 March 2021	31 March 2020	31 March 2019 (Proforma)
a) Securities premium account			(1 TOTOT IIIa)
Opening balance	39.41	39.41	19.71
Increase during the year	-	-	19.70
Closing balance	39.41	39.41	39.41
b) Retained earnings			
Opening balance	2,449.13	2,036.28	1,660.27
Profit for the year	477.65	412.85	376.01
Dividend paid	(121.76)	-	-
Closing balance	2,805.02	2,449.13	2,036.28
c) General reserve	8.85	8.85	8.85
Opening balance	8.83	8.83	8.83
Increase during the year	- 0.05	- 0.07	- 0.07
Closing balance	8.85	8.85	8.85
d) Other comprehensive income			
Remeasurement of net defined benefit liability or asset			
Opening balance	(5.27)	(3.35)	_
Increase during the year	(0.23)	(1.92)	(3.35)
Closing balance	(5.50)	(5.27)	(3.35)

Nature and purpose of other reserves

a) Securities premium account :

Securities premium account has been created consequent to issue of shares at premium. The reserve can be utilised in accordance with the provisions of the Companies Act 2013.

b) Retained earnings:

Retained earnings comprises of prior and current year's undistributed earnings/accumulated losses after tax. During the year, the Company has paid an interim divided of ₹121.76 million from retained earnings. The interim divided of ₹4 per share was approved at the board meeting held on 30 September 2020.

c) General Reserve

General reserve has been created consequent to payment of dividend, in accordance with the provisions of the the applicable Companies Act declared at the time of dividend.

d) Other comprehensive income:

Differences between the interest income on plan assets and the return actually achieved and any changes in the liabilities over the year due to changes in actuarial assumptions or experience adjustments within the plans, are recognised in 'Other equity' as other comprehensive income net of taxes.

16 Deferred tax liabilities (net)*

			(₹ in million	
articulars	As at	As at	As a	
	31 March 2021	31 March 2020	31 March 2019	
			(Proforma	
Deferred tax liabilities				
Property, plant and equipment and intangible assets	130.53	134.44	140.89	
Prepaid expense	3.47	0.77	0.21	
Prepaid gratuity	2.44	3.01	1.81	
Prepaid compensated absences	0.50	0.86	-	
Fair value impact on investment in mutual fund	2.37	-	-	
Total deferred tax liabilities (A)	139.31	139.08	142.91	
Deferred tax assets				
Provision for inventory obsolescence	10.73	3.61	-	
Provision for compensated absences	-	-	0.30	
Provision for bonus	3.84	-	4.34	
Lease liability, net**	-	-	-	
Loss allowances on financial assets, net	0.32	1.31	0.32	
Provision for doubtful advances and receivables	1.97	-	-	
Due on account of business acquisition	-	6.20	20.60	
Discount payable and provision for sales return and claims	30.53	9.09	16.67	
Total deferred tax asset (B)	47.39	20.21	42.23	
Net deferred tax liabilities (A-B)	91.92	118.87	100.68	

^{*}Refer Note 32(f)

17 Borrowings

•			(₹ in million)
Particulars	As at	As at	As at
	31 March 2021	31 March 2020	31 March 2019
			(Proforma)
Current			
Secured loan			
Loan from bank repayable on demand			
Working Capital Loan(refer (i))	-	-	130.00
Unsecured loan			
From bank			
Bill discounting facility from bank (refer (ii))	92.07	61.70	102.89
Total current borrowings	92.07	61.70	232.89

⁽i) The working capital demand loans from Citi Bank carry interest at 9.50% per annum, computed on a monthly basis on the actual amount utilized, and are repayable on demand. These are secured by pari passu charge on movable and immovable property of the Company. The loan has been repaid during the year ended 31 March 2020.

18 Trade payables

			(₹ in million)
Particulars	As at 31 March 2021	As at 31 March 2020	As at 31 March 2019 (Proforma)
Total outstanding dues of micro enterprises and small enterprises (refer (ii))	100.79	76.78	22.01
Total outstanding dues of creditors other than micro enterprises and small enterprises	152.07	135.63	84.54
	252.86	212.41	106.55

^{**}The amount are less than $\ref{0.01}$ million and hence disclosed as (-)

⁽ii) The Company has availed bill discounting facility (with recourse) from State Bank of India which carries interest between 6.75% to 7.10% per annum (31 March 2020: 7.60% to 8.45% per annum; 31 March 2019 (Proforma): 8.10% to 8.45% per annum) and is payable within 45 days from the date of discounting of bills.

⁽iii) Information about the Company's exposure to interest rate, foreign currency and liquidity risks is included in Note 35

Annexure VII

Notes to the restated financial statements

18 Trade payables (continued)

Terms and conditions of above trade payables:

- (i) For explanation of Company's credit risk management refer Note 35
- (ii) Disclosure required under Clause 22 of Micro, Small and Medium Enterprises Development Act, 2006 refer below note.

			(< in million)
Particulars	As at	As at	As at
	31 March 2021	31 March 2020	31 March 2019
			(Proforma)
The principal amount and the interest due thereon remaining unpaid to any			<u> </u>
supplier as at the end of each accounting year:			
Principal amount due to micro and small enterprises.	100.79	76.78	22.01
Interest due on the above.	-	-	-
(i) The amount of interest paid by the buyer in terms of Section 16 of the	405.13	261.21	96.41
MSMED Act, 2006 along with the amounts of the payment made to the			
supplier beyond the appointed day during each accounting year.*			
(ii) The amount of interest due and payable for the period of delay in making	_	_	_
payment (which has been paid but beyond appointed day during the year) but			
without adding the interest specified under the MSMED Act, 2006.			
white was a second second with the members of the m			
(iii) The amount of interest accrued and remaining unpaid at the end of each	-	-	-
accounting year.			
(iv) The amount of further interest remaining due and payable even in the	-	-	-
succeeding years, until such date when the interest dues as above are actually			
paid to the small enterprise for the purpose of disallowance as a deductible			
expenditure under Section 23 of the MSMED Act, 2006.			

(₹ in million)

The above disclosures are provided by the Company based on the information available with the Company in respect of the registration status of its vendors/ suppliers.

19 Other financial liabilities

			(₹ in million)
Particulars	As at	As at	As at
	31 March 2021	31 March 2020	31 March 2019
			(Proforma)
Non-current			
Due on account of business acquisition [refer Note 42]	-	-	24.57
	-	-	24.57
Current			
Interest accrued			
Interest accrued but not due on borrowings	-	0.01	0.10
Others			
Employee related liabilities	40.47	21.05	23.23
Retention money	0.30	0.55	6.49
Due on account of business acquisition [refer Note 42]	-	24.57	46.17
Capital creditors	20.42	10.91	25.33
Discount Payable	108.62	26.82	47.73
	169.81	83.91	149.05

Information about the Company's exposure to interest rate, foreign currency and liquidity risks is included in Note 35

20 Provisions

			(₹ in million)
Particulars	As at	As at	As at
	31 March 2021	31 March 2020	31 March 2019
			(Proforma)
Current			
Provision for compensated absence	-	-	1.04
Others*			
Provision for claim	2.21	0.25	2.20
Provision for return	10.41	9.03	7.27
	12.62	9.28	10.51

^{*}This represents provision made for expected sales returns and claim by the customers. Revenue is adjusted for the expected value of return and claims. It is expected to be utilised within 12 months from the end of the year. The provision is based on estimates made of historical data.

^{*} denotes principle paid

Annexure VII

Notes to the restated financial statements

Provisions (continued)

Movement in other provisions for the year ended 31 March 2021

Particulars	As at 31 March 2020	Provision made during the year	Provision utilised during the year	Provision reversed during the year	(₹ in million) As at 31 March 2021
Provision for claim	0.25	2.21	(0.25)	-	2.21
Provision for return	9.03	10.41	(4.44)	(4.59)	10.41
	9.28	12.62	(4.69)	(4.59)	12.62

Movement in other provisions for the year ended 31 March 2020

(₹ in million)

Particulars	As at 31 March 2019 (Proforma)	Provision made during the year	Provision utilised during the year	Provision reversed during the year	As at 31 March 2020
Provision for claim	2.20	0.25	(0.85)	(1.35)	0.25
Provision for return	7.27	9.03	(6.07)	(1.20)	9.03
	9.47	9.28	(6.92)	(2.55)	9.28

Movement in other provisions for the year ended 31 March 2019

(₹ in million)

Particulars	As at 01 April 2018 (Proforma)	Provision made during the year	Provision utilised during the year	Provision reversed during the year	As at 31 March 2019 (Proforma)
Provision for claim	-	2.20	-	-	2.20
Provision for return	8.54	7.27	(5.27)	(3.27)	7.27
	8.54	9.47	(5.27)	(3.27)	9.47

21 Other liabilities

			(< in million)
Particulars	As at	As at	As at
	31 March 2021	31 March 2020	31 March 2019
			(Proforma)
Current			
Statutory dues payable	20.50	3.39	14.12
Advance from customers	4.00	5.46	0.01
Liability for CSR Contribution [refer Note 38]	2.17	1.13	=
	26.67	9.98	14.13

22 Leases

The Company has recognised right-of-use assets and lease liabilities as below:

			(₹ in million)
Particulars	As at	As at	As at
	31 March 2021	31 March 2020	31 March 2019
			(Proforma)
Right of use assets – land	77.40	35.72	36.08
Lease liabilities			
Non-current	0.08	0.05	0.05
Current	0.04	0.02	0.02

When measuring lease liabilities for leases that were classified as operating leases, the Company discounted lease payments using its incremental borrowing rate at date of commencement of lease. The weighted-average rate considered is 8.70% p.a..

22 Leases (continued)

Right-of-use assets: The details of the right-of-use asset held by the Company is as follows:

			(₹ in million)
Particulars	As at	As at	As at
	31 March 2021	31 March 2020	31 March 2019
			(Proforma)
Opening balance	35.72	36.08	36.44
Depreciation charge for the year	(0.36)	(0.36)	(0.36)
Additions to right of use asset*	42.04	-	-
Closing balance	77.40	35.72	36.08

The Company has certain warehouse and guest house on lease with contract terms of less than one year. These leases are classified as short-term. The Company has elected not to recognise right-of-use assets and lease liabilities for these leases.

*During the year, the Company has entered into a lease cum sale agreement with Karnataka Industrial Area Development Board (KIADB) for 2 acres of land for a period of 15 years. As per the lease cum sale agreement, the KIADB shall sell the land to the Company on the completion of 15 years, upon lessee performing all the conditions mentioned in the agreement and committed no breach thereof. Management expects that all the conditions stipulated in the agreement will be fulfilled and management has intention to buy the land at the end of 15 years. Accordingly, no depreciation has been charged on land taken on lease from KIADB.

Amounts recognised in statement of profit or loss:

Particulars	For the year ended 31 March 2021	For the year ended 31 March 2020	(₹ in million) For the year ended 31 March 2019
			(Proforma)
Interest on lease liabilities*	-	-	-
Expenses relating to short-term leases	2.47	2.05	4.47
	2.47	2.05	4.47

^{*} The amount are less than INR 0.01 million and hence disclosed as (-)

Amounts recognised in statement of cashflows:

During the year, the Company had a cash outflow of ₹2.39 million for right-of-use asset (Cash inflow during 31 March 2020 on account of refund of capital advance: ₹5.7 million and cash outflow on account of capital advance during 31 March 2019 (Proforma): ₹13.23 million).

During the year, for short term leases the Company had a cash outflow of ₹2.47 million (31 March 2020: ₹2.05 million, 31 March 2019 (Proforma): ₹4.47 million). No payment of principle and interest of lease liability was made during the year.

The table below provides details regarding the contractual maturities of lease liabilities as at 31 March 2021, 31 March 2020 and 31 March 2019 (Proforma).

			(₹ in million)
Particulars	As at	As at	As at
	31 March 2021	31 March 2020	31 March 2019
			(Proforma)
Less than one year	0.04	-	=
one to five years	0.04	0.05	0.04
more than five years	0.41	0.38	0.39
Less: Imputed interest	(0.37)	(0.36)	(0.36)
	0.12	0.07	0.07

23 Revenue from operations

(₹ in million) For the year ended Particulars For the year ended For the year ended 31 March 2021 31 March 2020 31 March 2019 (Proforma) Revenue from contract with customers 2,357.94 Sale of products 2,477.69 2,131.47 Sale of services 29.46 22.14 11.16 Other operating revenues: Export incentive benefit 3.82 3.33 Scrap sales 5.19 4.79 3.42 **Gross Revenue from operations** 2,516.16 2,161.73 2,372.52

Reconciling the amount of revenue recognised in the statement of profit and loss with the contracted price

(₹ in million)

Particulars	For the year ended	For the year ended	For the year ended
	31 March 2021	31 March 2020	31 March 2019
			(Proforma)
Revenue as per contract price	2,578.78	2,153.07	2,409.48
Reduction towards discount	(95.27)	(13.77)	(47.54)
Reduction towards sales return	(5.82)	(7.83)	(4.00)
Revenue from contract with customers	2,477.69	2,131.47	2,357.94

While disclosing the aggregate amount of transaction price yet to be recognised as revenue towards unsatisfied (or partially satisfied) performance obligations, along with the broad time band for the expected time to recognize those revenues, the Company has applied the practical expedient in Ind AS 115. Accordingly, the Company has not disclosed the aggregate transaction price allocated to unsatisfied (or partially satisfied) performance obligations which pertain to contracts where revenue recognised corresponds to the value transferred to customer typically involving event based contracts.

Contract balances

(₹ in million)

Particulars	As at 31 March 2021	As at 31 March 2020	As at 31 March 2019
			(Proforma)
Trade receivables	597.30	448.26	457.66
Advance from customers	4.00	5.46	0.01

24 Other income

(₹ in million)

Particulars	For the year ended	For the year ended	For the year ended
	31 March 2021	31 March 2020	31 March 2019
			(Proforma)
Interest income:			
On deposits with bank	4.44	0.17	0.20
On income tax refund	1.99	-	-
On others	0.62	0.47	0.24
Dividend income	-	30.05	24.42
Other non-operating income:			
Fair value gain on current investment measured at FVTPL	9.43	0.75	0.08
Gain/(loss) on sale of current investments measured at FVTPL	18.08	0.79	(0.70)
Net gain on foreign currency transactions	-	14.85	8.47
Liabilities no longer required, written back	0.28	3.27	2.09
Miscellaneous	0.54	0.65	0.31
	35.38	51.00	35.11

25 Cost of raw material consumed

(₹ in million)

Particulars	For the year ended 31 March 2021	For the year ended 31 March 2020	For the year ended 31 March 2019
			(Proforma)
Inventory of materials at the beginning of the year#	136.12	126.70	121.63
Add: Purchases	1,026.52	854.11	953.19
Less: Inventory of materials at the end of the year#	172.35	136.12	126.70
	990.29	844.69	948.12

[#] Net of provision for obsolescence

26 Changes in inventory of finished goods, work-in-progress and stores and spares

(₹ in million)

Particulars	For the year ended	For the year ended	For the year ended
	31 March 2021	31 March 2020	31 March 2019
			(Proforma)
Opening stock			
Finished goods	85.79	103.07	84.19
Stores and spares	7.03	3.54	2.34
Work-in-progress	48.69	13.83	37.00
	141.51	120.44	123.53
Closing Stock			
Finished goods	101.96	85.79	103.07
Stores and spares	6.28	7.03	3.54
Work-in-progress	51.76	48.69	13.83
	160.00	141.51	120.44
Changes in inventory of finished goods, work-in-progress and stores	(18.49)	(21.07)	3.09
and spares			

27 Employee benefits expense

(₹ in million)

Particulars	For the year ended	For the year ended	For the year ended
	31 March 2021	31 March 2020	31 March 2019
			(Proforma)
Salaries, wages and bonus	300.91	266.87	257.10
Expense related to post-employment benefit plans-gratuity	6.99	6.67	4.05
Expenses related to compensated absences	1.44	3.64	5.29
Contribution to provident fund	12.16	12.50	11.95
Staff welfare expenses	39.18	39.37	38.25
	360.68	329.05	316.64

28 Finance Costs

(₹ in million)

Particulars	For the year ended	For the year ended	For the year ended
	31 March 2021	31 March 2020	31 March 2019
			(Proforma)
Interest expense on:			
Short term borrowings	4.53	10.18	10.15
Income tax	2.81	0.89	-
Other financial liability	0.43	3.83	6.48
Lease liabilities*	-	-	
	7.77	14.90	16.63

^{*} The amount's are less than INR 0.01 million and hence disclosed as (-)

29 Depreciation and amortisation expense

(₹ in million)

Particulars	For the year ended	For the year ended	For the year ended
	31 March 2021	31 March 2020	31 March 2019
			(Proforma)
Depreciation of property, plant and equipment (refer Note 3)	133.68	114.00	85.50
Amortisation of intangible assets (refer Note 4)	13.45	13.33	11.10
Amortisation of Right of use assets (refer Note 22)	0.36	0.36	0.36
	147.49	127.69	96.96

30 Other expenses

(₹ in million)

Particulars	For the year ended 31 March 2021	For the year ended 31 March 2020	For the year ended 31 March 2019
	4.00		(Proforma)
Subcontracting charges	163.00	134.82	130.50
Power and fuel	51.77	56.74	53.72
Freight charges	38.33	29.67	24.04
Repairs and maintenance			
- plant and machinery	29.90	29.57	28.17
- building	2.51	1.18	0.40
- others	5.37	6.06	7.50
Rent [refer Note 22]	2.47	2.05	4.47
Legal and professional [refer Note (a) & (b) below]	37.86	32.28	21.78
Rates and taxes	7.74	5.75	6.24
Travel and conveyance	6.86	13.78	15.22
Housekeeping charges	17.45	18.90	22.41
Corporate social responsibility [refer Note 38]	11.79	12.39	11.95
Sales promotion expenses	8.88	8.12	73.65
Insurance	7.41	5.19	4.31
Printing and stationery	4.35	3.54	4.25
Bank charges	4.92	2.92	3.24
Communication	1.82	1.85	3.23
Loss on sale and write off of property, plant and equipment, net	10.30	1.32	2.83
Bad debts written-off	1.58	1.49	2.49
Loss allowances on financial assets, net	(3.95)	4.13	0.42
Provision for doubtful advances and receivables	7.84	-	-
Donation	0.04	0.11	0.12
Net loss on foreign currency transactions	1.39	=	=
Miscellaneous	2.39	2.11	2.43
	422.02	373.97	423.37

(a) Payment to auditors:

(₹ in million)

Particulars	For the year ended 31 March 2021	For the year ended 31 March 2020	For the year ended 31 March 2019
			(Proforma)
As auditor:			
Audit fee	3.90	2.00	2.00
Tax audit fee	0.20	0.20	0.20
Reimbursement of expenses	0.10	0.17	0.10
	4.20	2.37	2.30

⁽b) Refer Note 37 for transactions with related parties.

31 Exceptional items

(₹ in million)

Particulars	For the year ended 31 March 2021	For the year ended 31 March 2020	For the year ended 31 March 2019
			(Proforma)
Plant relocation	-	-	73.22
	-	-	73.22

During the year ended 31 March 2019 (Proforma), the Company had shifted their production and other facilities to new premises. Due to the relocation of the production and other facilities, Company had incurred significant expenses to the extent of ₹73.22 million during the initial phase of production in the new factory. These expenses are non-recurring in nature and significant in size, hence the same has been presented as an exceptional items in the financial statements.

Annexure VII Notes to the restated financial statements

32 Income tax

			(₹ in million)
Particulars	For the year ended	For the year ended	For the year ended
	31 March 2021	31 March 2020	31 March 2019
			(Proforma)
a) Amount recognised in the statement of profit or loss			
Current tax	191.01	111.81	119.35
Deferred tax charge/ (credit)	(26.88)	18.84	34.24
Income tax expense reported in the statement of profit or loss	164.13	130.65	153.59
b) Income tax recognised in other comprehensive income			
On re-measurement of defined benefit obligation	(0.07)	(0.65)	(1.38)
Income tax charges to OCI	(0.07)	(0.65)	(1.38)
c) Reconciliation of tax expense and tax based on accounting profit:			
Profit before income tax expense	641.78	543.50	529.60
Tax at the Indian tax rate of 25.17% (2020: 25.17%)	161.54	136.80	154.22
Tax effect of:			
Expenditure for which deduction is not allowed under Income Tax	3.03	3.16	5.17
Act,1961			
Tax effect on donation	0.01	(1.22)	(1.71)
Change in tax rate for future period considered for deferred tax	=	(6.21)	(0.75)
Lower tax rate on capital gains	(0.65)	(6.30)	(6.93)
Other deductions	0.20	4.42	3.59
Income tax expense	164.13	130.65	153.59

d) The following table provides the details of income tax liabilies and assets as of 31 March 2021, 31 March 2020 and 31 March 2019:

			(₹ in million)
Particulars	As at 31 March 2021	As at 31 March 2020	As at 31 March 2019
	31 Water 2021	31 Waten 2020	(Proforma)
Non current			
Income tax asset	16.36	54.83	54.48
Current			
Current income tax liabilities	37.21	29.83	16.47
Net income tax (liability)/asset at the end	(20.85)	25.00	38.01

32 Income tax (continued)

e) The gross movement in the income tax (liability) / asset for the year ended 31 March 2021, 31 March 2020 and 31 March 2019 is as follows:

			(₹ in million)
Particulars	For the year ended	For the year ended	For the year ended
	31 March 2021	31 March 2020	31 March 2019
			(Proforma)
Net income tax asset at the beginning	25.00	38.01	(28.64)
Current income tax expense	(191.01)	(111.81)	(119.35)
Interest on income tax paid	(2.81)	(0.89)	-
Income tax paid (including interest)	183.07	99.69	186.00
Refund received (including interest)	(37.09)	-	-
Interest income on tax refund	1.99	-	-
Net income tax (liability) /asset at the end	(20.85)	25.00	38.01

f) Deferred tax For the year ended 31 March 2021

(₹ in million)

				(₹ in million)
Particulars	As at	As at Recognised in Other cognised in Statement		
	31 March 2020	Comprehensive Income	of Profit and Loss	31 March 2021
Deferred tax liability				
Property, plant and equipment and intangible assets	134.44	-	(3.91)	130.53
Prepaid expense	0.77	-	2.70	3.47
Fair value impact on investment in mutual fund	-	-	2.37	2.37
Prepaid gratuity	3.01	(0.07)	(0.50)	2.44
Prepaid compensated absences	0.86	-	(0.36)	0.50
	139.08	(0.07)	0.30	139.31
Deferred tax asset				
Provision for inventory obsolescence	3.61	-	7.12	10.73
Provision for bonus	-	-	3.84	3.84
Lease liability, net*	-	-	-	-
Loss allowances on financial assets, net	1.31	-	(0.99)	0.32
Provision for doubtful advances and	-	-	1.97	1.97
Due on account of business acquisition	6.20	-	(6.20)	-
Discount payable and provision for sales				
return and claims	9.09	-	21.44	30.53
	20.21	-	27.18	47.39
Deferred tax liability, net	118.87	(0.07)	(26.88)	91.92

^{*} The amount are less than ₹0.01 million and hence disclosed as (-)

For the year ended 31 March 2020

(₹ in million)

Particulars	As at	Recognised in Other cognised in Statement		As at
	31 March 2019	Comprehensive Income	of Profit and Loss	31 March 2020
	(Proforma)			
Deferred tax liability				
Property, plant and equipment and	140.89	=	(6.45)	134.44
intangible assets				
Prepaid expense	0.21	-	0.56	0.77
Prepaid gratuity	1.81	(0.65)	1.85	3.01
Prepaid compensated absences	-	-	0.86	0.86
	142.91	(0.65)	(3.18)	139.08

Annexure VII Notes to the restated financial statements

32 Income tax (continued)

f) Deferred tax (continued)

For the year ended 31 March 2020 (₹ in million) **Particulars** As at Recognised in Other cognised in Statement As at 31 March 2019 **Comprehensive Income** of Profit and Loss 31 March 2020 (Proforma) 3.61 Provision for inventory obsolescence 3.61 Provision for compensated absences 0.30 (0.30)Provision for bonus 4.34 (4.34)Lease liability, net* Loss allowances on financial assets, net 0.32 0.99 1.31 Due on account of business acquisition 20.60 (14.40)6.20 Discount payable and provision for sales return and claims 16.67 (7.58)9.09 42.23 (22.02)20.21 100.68 (0.65)18.84 118.87 Deferred tax liability, net

For the year ended 31 March 2019 (Proforma)

(₹ in million) **Particulars** As at Recognised in Other cognised in Statement As at 01 April 2018 Comprehensive Income 31 March 2019 of Profit and Loss (Proforma) (Proforma) Deferred tax liability Property, plant and equipment and 87.78 53.11 140.89 intangible assets Prepaid expense 0.21 0.21 (0.91)(1.38)Prepaid gratuity 4.10 1.81 86.87 (1.38)57.42 142.91 Deferred tax asset Provision for compensated absences 0.54 (0.24)0.30 Provision for bonus 4.34 4.34 Lease liability, net 0.09 0.32 Loss allowances on financial assets, net 0.23 Due on account of business acquisition 20.60 20.60 Discount payable and provision for sales return and claims 18.28 (1.61)16.67 19.05 23.18 42.23 67.82 (1.38) 34.24 100.68 Deferred tax liability, net

33 Earnings per share ['EPS']

The following reflects the income and share data used in the basic and diluted EPS computations:

			(₹ in million)
Particulars	For the year ended	For the year ended	For the year ended
	31 March 2021	31 March 2020	31 March 2019
			(Proforma)
Reconciliation of earnings			
Profit after tax attributable to equity holders of the Company (a)	477.65	412.85	376.01
Total profit for the year	477.65	412.85	376.01
Reconciliation of basic and diluted shares used in computing earnings	per share :		
Weighted average number of shares outstanding during the year for basic	3,04,37,904	3,04,37,904	3,04,37,904
Weighted average number of shares outstanding during the year for	3,04,37,904	3,04,37,904	3,04,37,904
Earnings per share :			
Basic Earning per share (in ₹) (a/b)	15.69	13.56	12.35
Diluted Earning per share (in ₹) (a/c)	15.69	13.56	12.35

^{*} The amount are less than ₹0.01 million and hence disclosed as (-)

S.J.S. Enterprises Limited (formerly known as S.J.S. Enterprises Private Limited)

Annexure VII

Notes to the restated financial statements

34 Financial instruments - fair values and risk management

Accounting classification and fair value

The following table shows the carrying amount and fair value of financial assets and financial liabilities including their level of fair value hierarchy:

Fair value hierarchy

The section explains the judgement and estimates made in determining the fair values of the financial instruments that are:

- a) recognised and measured at fair value
- b) measured at amortised cost and for which fair values are disclosed in the financial statements.

To provide an indication about the reliability of the inputs used in determining fair value, the Company has classified its financial instruments into the three levels prescribed under the Indian Accounting Standard.

The following table shows the carrying amounts of financial assets and financial liabilities as at 31 March 2021:

(₹ in million)

Particulars	Carrying Amount		Fair Value		T-4-1
	31 March 2021	Level 1	Level 2	Level 3	Total
Financial assets measured at amortised cost					
Loans	9.55	-	-	=	-
Trade receivables	597.30	-	-	-	-
Cash and cash equivalents	216.12	-	-	-	-
Bank balance other than cash and cash equivalents	159.94	-	-	-	-
Other financial assets	3.73	-	-	-	-
Financial assets measured at Fair Value					
Investment in mutual funds	814.66	-	814.66	-	814.66
Total financial assets	1,801.30	-	814.66	-	814.66
Financial liabilities measured at amortised cost					
Lease liabilities	0.12	-	-	-	-
Current borrowings	92.07	-	-	-	-
Trade payables	252.86	-	-	-	-
Other financial liabilities	169.81	-	-	-	-
Total financial liabilities	514.86	-	-	-	-

The following table shows the carrying amounts of financial assets and financial liabilities as at 31 March 2020:

(₹ in million)

Particulars	Carrying Amount		Fair Value		T-4-1
raruculars	31 March 2020	Level 1	Level 2	Level 3	Total
Financial assets measured at amortised cost					
Loans	11.38	-	-	-	-
Trade receivables	448.26	-	-	-	-
Cash and cash equivalents	107.61	-	-	-	-
Bank balance other than cash and cash equivalents	-	-	-	-	-
Other financial assets	2.18	-	-	-	-
Financial assets measured at fair value					
Investment in mutual funds	695.55	-	695.55	-	695.55
Total financial assets	1,264.98	-	695.55	-	695.55
Financial liabilities measured at amortised cost					
Lease liabilities	0.07	-	-	-	-
Current borrowings	61.70	-	-	-	-
Trade payables	212.41	-	-	-	-
Other financial liabilities	83.91	-	-	-	-
Total financial liabilities	358.09	-	-	-	-

Annexure VII

Particulars

Loans

Trade receivables

Cash and cash equivalents

Notes to the restated financial statements

Financial assets measured at amortised cost

Bank balance other than cash and cash equivalents

34 Financial instruments - fair values and risk management (continued)

The following table shows the carrying amounts of financial assets and financial liabilities as at 31 March 2019 (Proforma):

Carrying Amount

31 March 2019

(Proforma)

9.67

457.66

29.01

Level 3 Total

Fair Value

Level 2

Level 1

(₹ in million)

Other financial assets 0.18 - - - - - Financial assets measured at fair value Investment in mutual funds 550.39 - 550.39 - 55

550.39 **Total financial assets** 1,046.91 550.39 550.39 Financial liabilities measured at amortised cost Lease liabilities 0.07 Current borrowings 232.89 Trade payables 106.55 Other financial liabilities 173.62 Total financial liabilities 513.13

Fair value hierarchy

Level 1: Level 1 hierarchy includes financial instruments measured using quoted prices.

Level 2: The fair value of financial instruments that are not traded in an active market (for example, traded bonds, over-the-counter derivatives) is determined using valuation techniques which maximize the use of observable market data and rely as little as possible on entity-specific estimates. If all significant inputs required to fair value an instrument are observable, the instrument is included in level 2. This includes investment in mutual funds. The fair values of investments in units of mutual fund are based on the Net Asset Value (NAV) as per the fund statement.

Level 3: If one or more of the significant inputs is not based on observable market data, the instrument is included in level 3.

Fair valuation method

The fair value of the financial assets and liabilities is included at the amount at which the instrument could be exchanged in a current transaction between willing parties, other than in a forced or liquidation sale. The following methods and assumptions were used to estimate the fair values. Investments in mutual funds carried at fair value are generally based on the Net Asset Value (NAV) as per the fund statement.

Financial assets:

Fair value of all the above financial assets are measured at balance sheet date value, as most of them are settled within a short period and so their fair value are assumed to be almost equal to the balance sheet date value.

Financial liabilities:

Borrowing: It includes cash credit and bill discounting facilities (short term borrowings). Short term borrowings are classified and subsequently measured in the financial statements at amortised cost. Considering that the interest rate on short term borrowings is reset on a periodic basis, the carrying amount of the short term borrowings would be a reasonable approximation of its fair value.

Trade payables and other financial liabilities: Fair values of trade payables and other financials liabilities are measured at balance sheet date value, as most of them are satisfied within a short period and so their fair values are assumed almost equal to balance sheet date values.

35 Financial Risk Management

The Company's activities expose to a variety of financial risks: credit risk, liquidity risk and market risk.

Risk management

The Company's Board of Directors have overall responsibility for the establishment and oversight of the Company's risk management framework. The Company's risk management policies are established to identify and analyze the risks faced by the Company, to set appropriate risk limits and controls and to monitor risks and adherence to limits. Risk management policies and systems are reviewed regularly to reflect changes in market conditions and the Company's activities. The Company, through its training and management standards and procedures, aims to maintain a disciplined and constructive control environment in which all employees understand their roles and responsibilities.

Annexure VII Notes to the restated financial statements

35 Financial Risk Management (continued)

(i) Credit Risk

Credit risk is the risk of financial loss to the Company, if a customer or counterparty to a financial instrument fails to meet its contractual obligations, and arises principally from the Company's receivables from customers and loans given. Credit risk arises from cash held with banks and financial institutions, as well as credit exposure to clients, including outstanding accounts receivables. The maximum exposure to credit risk is equal to the carrying value of the financial assets. The objective of managing counterparty credit risk is to prevent losses in financial assets. The Company assesses the credit quality of the counterparties, taking into account their financial position, past experience and other factors. The carrying amount of financial asset represents the maximum credit exposure.

Trade and other receivables

The maximum exposure to credit risk at the reporting date is primarily from trade receivables. However, the management also considers the factors that may influence the credit risk of its customer base. Customers of the Company are spread across diverse industries and geographical areas. The Company limits its exposure to credit risk from trade receivables by establishing a maximum credit period and takes appropriate measures to mitigate the risk of financial loss from defaults. Recurring credit evaluation of credit worthiness is performed based on the financial condition of respective customer.

Expected credit loss assessment for trade receivables as at 31 March 2021, 31 March 2020 and 31 March 2019 are as follows:

The Company establishes an allowance for credit loss that represents its estimate of expected losses in respect of trade and other receivables based on past and the recent collection trend. The maximum exposure to credit risk as at reporting date is primarily from trade receivables as at 31 March 2021 amounting to ₹597.30 million (31 March 2020: ₹448.26 million; 31 March 2019 (Proforma): ₹457.66 million). The movement in allowance for credit loss in respect of trade and other receivables during the year was as follows.

			(₹ in million)
Particulars	As at	As at	As at
	31 March 2021	31 March 2020	31 March 2019
			(Proforma)
Balance as at the beginning of the year	5.22	1.09	0.67
Net measurement of loss allowance (excluding bad debts written off)	(3.95)	4.13	0.42
Balance as at the end of the year	1.27	5.22	1.09

The following table provides information about the exposure to credit risk and expected credit loss for trade receivables:

As at 31 March 2021	Gross carrying amount	Weighted average loss rate	Loss allowance
Current (not past due)	542.34	0.06%	0.35
0-90 days	53.08	0.81%	0.43
91-180 days	2.72	6.99%	0.19
181-270 days	0.16	18.75%	0.03
271-365 days	<u>-</u>	43.88%	-
> 365 days	0.27	100.00%	0.27
Balance as at the end of the year	598.57		1.27

As at 31 March 2020	Gross carrying	Weighted	Loss allowance
	amount avera		
Current (not past due)	389.83	0.13%	0.49
0-90 days	51.73	0.73%	0.38
91-180 days	6.47	11.75%	0.76
181-270 days	1.16	14.66%	0.17
271-365 days	1.43	39.16%	0.56
> 365 days	2.86	100.00%	2.86
Balance as at the end of the year	453.48		5.22

As at 31 March 2019 (Proforma)	Gross carrying amount	Weighted average loss rate	Loss allowance
Current (not past due)	399.48	0.02%	0.07
0-90 days	51.45	0.10%	0.05
91-180 days	4.99	8.82%	0.44
181-270 days	1.73	5.78%	0.10
271-365 days	0.85	21.18%	0.18
> 365 days	0.25	100.00%	0.25
Balance as at the end of the year	458.75		1.09

Annexure VII

Notes to the restated financial statements

35 Financial Risk Management (continued)

(ii) Liquidity risk

Liquidity risk is the risk that the Company will not be able to meet its financial obligation as they become due. The Company's approach to managing liquidity is to ensure, as far as possible, that it will have sufficient liquidity to meet its liabilities when they are due, under both normal and stressed conditions, without incurring unacceptable losses or risking damage to the Company's reputation. Management monitors rolling forecast of the Company's liquidity position and cash and cash equivalents on the basis of expected cash flows. This is generally carried out by the management in accordance with practice and limits set by the Company.

In addition, the Company's liquidity management policy involves projecting cash flows and considering the level of liquid assets necessary to meet these, monitoring balance sheet liquidity ratios against internal and external regulatory requirements and maintaining debt financing plans.

Financing arrangement:

The Company maintains the following line of credit:

- (i) Cash credit for banks from carry interest rate of 9.50% per annum, computed on a monthly basis on actual amount utilized, and are repayable on demand. These are secured by pari passu charge on movable and immovable property of the Company.
- (ii) The Company has availed bill discounting facility (with recourse) from banks which carries interest between 6.75% to 7.10% per annum (31 March 2020: 7.60% to 8.45%; 31 March 2019 (Proforma): 8.10% to 8.45%) and is payable within 45 days from the date of discounting of bills.

The table below provides details regarding the contractual maturities of significant financial liabilities as at 31 March 2021, 31 March 2020 and 31 March 2019 (Proforma). The amounts are gross and undiscounted contractual cash flow includes contractual interest payment and excludes netting arrangements:

As at 31 March 2021

(₹ in million)

Particulars		Contractual cash flows					
	Carrying Amount	Total	0-1 year	1-3 years	3 years and		
					above		
Borrowings	92.07	92.07	92.07	-	-		
Lease liabilities	0.12	0.49	0.04	0.03	0.42		
Trade payables	252.86	252.86	252.86	-	-		
Other financial liabilities	169.81	169.81	169.81	-			

As at 31 March 2020

(₹ in million)

Particulars	Contractual cash flows				
	Carrying Amount	Total	0-1 year	1-3 years	3 years and above
Borrowings	61.70	61.70	61.70	-	-
Lease liabilities	0.07	0.43	-	0.04	0.39
Trade payables	212.41	212.41	212.41	-	-
Other financial liabilities	83.91	83.91	83.91	=	

As at 31 March 2019 (Proforma)

(₹ in million)

Particulars	Contractual cash flows				
	Carrying Amount	Total	0-1 year	1-3 years	3 years and above
Borrowings	232.89	232.89	232.89	-	-
Lease liabilities	0.07	0.43	-	0.03	0.40
Trade payables	106.55	106.55	106.55	-	-
Other financial liabilities	173.62	173.62	149.05	24.57	

Annexure VII

Notes to the restated financial statements

35 Financial Risk Management (continued)

(iii) Market risk

Market risk is the risk that the fair value of future cash flows of a financial instrument will fluctuate because of changes in market prices. Market risk comprises three types of risk: interest rate risk, currency risk and equity price risk as discussed below:

A) Currency risk

The Company is exposed to currency risk to the extent that there is a mismatch between the currencies in which sales and purchases are denominated and the respective functional currency of the Company. The functional currency of the Company is primarily INR. The currencies in which these transactions are primarily denominated are USD, EUR, JPY etc.

Management monitors the movement in foreign currency and the Company's exposure in each of the foreign currency. Based on the analysis and study of movement in foreign currency, the Company decides to exchange its foreign currency.

Exposure to currency risk

The summary quantitative data about the Company's exposure to currency risk as reported to management is as follows:

(₹ in million)

Particulars	Currency	As a	t	As a	t	As at	t
		31 March 2021		31 March 2020		31 March 2019 (Proforma)	
		Amount in foreign currency	Amount in ₹	Amount in foreign currency	Amount in ₹ fo	Amount in preign currency	Amount in ₹
Trade receivables	USD	1.60	117.61	1.36	102.53	1.12	77.41
	EURO	-	-	-	0.49	-	0.05
Trade payables	USD	0.07	5.15	0.08	6.03	0.10	6.91
	EURO	0.02	1.72	0.04	3.32	-	-
	JPY	0.03	0.02	-	-	0.06	0.04
Bank accounts - EEFC	USD	0.22	16.14	0.42	31.73	0.09	6.04
	EURO*	-	0.23	-	0.13	-	0.03
Liability for capital							
goods	USD	0.24	17.64	0.03	2.26	0.03	2.07

^{*} The amount's are less than INR 0.01 million and hence disclosed as (-)

Sensitivity analysis

A reasonably possible strengthening (weakening) of the USD, EURO and JPY against INR at 31 March 2021, 31 March 2020 and 31 March 2019 (Proforma) would have affected the measurement of financial instruments denominated in foreign currency and affected equity and profit and loss by the amounts shown below. This analysis assumes that all other variables, in particular interest rates, remain constant.

(₹ in million)

				- (th million)
Particulars	Profit and	d loss	Equity, net	of tax
	Strengthening	Weakening	Strengthening	Weakening
31 March 2021				
USD (1% movement)	1.11	(1.11)	0.83	(0.83)
EURO (1% movement)	(0.01)	0.01	(0.01)	0.01
JPY (1% movement)	-	-	-	-
31 March 2020				
USD (1% movement)	1.26	(1.26)	0.94	(0.94)
EURO (1% movement)	(0.03)	0.03	(0.02)	0.02
JPY (1% movement)	-	-	-	-
31 March 2019 (Proforma)				
USD (1% movement)	0.74	(0.74)	0.52	(0.52)
EURO (1% movement)	-	`-	-	- 1
JPY (1% movement)	-	-	-	-

B) Interest rate risk

Interest rate risk is the risk that the fair value or future cash flows of a financial instrument will fluctuate because of changes in market interest rates. As the company does not have any floating interest rate borrowings or deposits, it is not exposed to interest rate risk.

Annexure VII Notes to the restated financial statements

36 Capital management

The Company's policy is to maintain stable ring strong capital base structure with a focus on total equity so as to maintain investor, creditor and market confidence and to sustain future development and growth of the business. The Company monitor's the return on capital as well as the level of dividends on its equity shares. The Company's objective when managing capital is to maintain an optimal structure so as to maximize shareholder value and safeguard its ability to continue as a going concern.

The Company monitors capital using a ratio of 'adjusted net debt' to equity'. For the purpose of Company's capital management, adjusted net debt is defined as short-term borrowings less cash and cash equivalent, bank balance other than cash and cash equivalents and current investments and total equity includes issued capital and all other equity reserves.

The Company's adjusted net debt equity ratio were as follows:

			(₹ in million)
Particulars	As at	As at	As at
	31 March 2021	31 March 2020	31 March 2019
			(Proforma)
Short term borrowings	92.07	61.70	232.89
Less: cash and cash equivalent	216.12	107.61	29.01
Less: Bank balance other than cash and cash equivalents	159.94	-	-
Less: Current Investments	814.66	695.55	550.39
Adjusted net debt	(1,098.65)	(741.46)	(346.51)
Total equity	3,152.16	2,796.50	2,385.57
Net Debt to Equity Ratio	-	-	

No changes were made in the objectives, policies or processes for managing capital during the year ended 31 March 2021, 31 March 2020 and 31 March 2019 (Proforma).

37 Related Party Disclosure

(i) Name of related parties and description of relationship:

Entities where control exists Evergraph Holdings Pte. Ltd. (Holding Company)

Key management personnel (KMP) 1. Mr. K.A. Joseph (Managing Director and Shareholder)

2. Mr. Sanjay Thapar (Director)3. Mr. Kazi Arif Uz Zaman (Director)

4. Mr. Vishal Sharma (Director)

Transaction with the parties in which

directors are interested

Sanders Consulting Private Limited (Shareholder)

Relative of key management personnel

Mrs. Daisy Joseph (Wife of Managing Director and Shareholder)

(ii) The following table is the summary of significant transactions with related parties by the Company:

	_			(₹ in million)
Particulars	Type of transaction	For the year ended 31 March 2021	For the year ended 31 March 2020	For the year ended 31 March 2019 (Proforma)
Mr. Kazi Arif Uz Zaman	Professional fees	3.50	-	-
Evergraph Holdings Pte. Ltd.	Interim dividend paid*	94.80	-	-
Mr. K.A. Joseph	Interim dividend paid*	25.25	-	-
Mrs. Daisy Joseph	Interim dividend paid*	0.32	-	-
Sanders Consulting Private Limited	Interim dividend paid*	1.39	-	-
		125.26	-	-

^{*} Gross of Tax Deducted at Source

(iii) Compensation of Key Management Personnel ('KMP')*

			(₹ in million)
Particulars	For the year ended	For the year ended	For the year ended
	31 March 2021	31 March 2020	31 March 2019
			(Proforma)
Mr. K.A. Joseph	24.12	24.12	22.97
Mr. Sanjay Thapar	24.12	24.12	21.78
	48.24	48.24	44.75

^{*}As the liability for gratuity and compensated leave absences is provided on an actuarial basis for the Company as a whole, the amount pertaining to the directors are not included above.

S.J.S. Enterprises Limited (formerly known as S.J.S. Enterprises Private Limited)

Annexure VII

Notes to the restated financial statements

38 Corporate Social Responsibility ('CSR') expenditure

The Company has spent ₹9.62 million (2019-20: ₹11.26 million 2018-19: ₹11.95 million) towards various schemes of corporate social responsibility as prescribed under Section 135 of the Companies Act,2013.The details are:

- (a) Gross amount to be spent by the Company during the current year:₹ 11.79 million (2019-20: ₹12.39 million 2018-19: ₹9.72 million)
- (b) Amount spent during the year on CSR are as below:

Details of CSR expenditure are as follows:

			(₹ in million)
Particulars	For the year ended 31 March 2021	For the year ended 31 March 2020	For the year ended 31 March 2019
			(Proforma)
(i) Construction/acquisition of any asset	-	-	=
(ii) For purpose other than (i) above	9.62	11.26	11.95
	9.62	11.26	11.95

39 Commitments and Contingent Liabilities

Particulars	As at 31 March 2021	As at 31 March 2020	As at 31 March 2019 (Proforma)
i) Capital Commitments Estimated amounts of contracts remaining to executed on capital account and not provided for	4.03	-	0.80
ii) Contingent liabilities Guarantee deposits with banks Claim towards freehold land (refer note below)	0.10 20.40	0.10 20.40	0.10 20.40

The Company had purchased a freehold land of 37 guntas consisting of Schedule A (19 guntas) and Schedule B (17 guntas) in the year 2001. On transition to Ind AS, the Company has elected to fair value the freehold land as deemed cost at INR 278.10 million. The Company is in legal dispute with one of the female legal heir of the erstwhile owner of the freehold land for separate possession of 1/7 share of Schedule A of the freehold land. The above amount of INR 20.40 million has been arrived at basis 1/7 share of fair value of Schedule A of the freehold land, as the Company is contesting this claim in the court of law. Outflows and other consequential payments, if any, arising out of this claim would depend on the outcome of this dispute with the legal heir.

Annexure VII Notes to the restated financial statements

40 Assets and liabilities relating to employee benefits

g			(₹ in million)
Particulars	As at	As at	As at
	31 March 2021	31 March 2020	31 March 2019
			(Proforma)
Prepaid gratuity	9.68	11.97	6.22
Prepaid compensated absences	1.97	3.40	-
Total employee benefit assets	11.65	15.37	6.22
Non-current	3.22	5.30	2.17
Current	8.43	10.07	4.05
			(₹ in million)
Particulars	As at	As at	As at
	31 March 2021	31 March 2020	31 March 2019
			(Proforma)
Provision for compensated absence	-	-	1.04
Total employee benefit liabilities	-	-	1.04
Non-current	-	=	-
Current	-	-	1.04

The Company operates the following post-employment defined benefit plan

(a) Defined benefit plans (funded):

The Company operates post-employment defined benefit plan that provide gratuity, governed by the Payment of Gratuity Act,1972. Employees who are in continuous service for a period of 5 years are eligible for gratuity. The amount of gratuity payable on retirement/termination is the employees last drawn salary per month computed proportionately for 15 days salary multiplied for the number of years of service or part thereof in excess of six months. The gratuity plan is a funded plan. The Company does not fully fund the liability and maintains a target level of funding to be maintained over a period of time based on estimations of expected gratuity payments.

These defined benefit plans expose the Company to actuarial risks., such as longevity risk. currency risk, interest rate risk and market (investment) risk.

A. Funding

Company's gratuity scheme for employees is administered through a trust with the SBI Life Insurance Company Limited. The funding requirements are based on the gratuity fund's actuarial measurement framework set out in the funding policies of the plan. The funding is based on a separate actuarial valuation for funding purposes for which the assumptions may differ from the assumptions set out in (E). Employees do not contribute to the plan.

B. Reconciliation of net defined benefit liability

The following table shows a reconciliation from the opening balances to the closing balances for the net defined assets/ liability and its components

Reconciliation of present value of the defined benefit asset

			(₹ in million)
Particulars	As at	As at	As at
	31 March 2021	31 March 2020	31 March 2019 (Proforma)
Obligation at the beginning of the year	75.30	61.59	49.88
Current service cost	8.01	7.40	6.90
Interest cost	5.17	4.65	3.75
Benefits paid	(3.47)	(1.03)	(1.18)
Actuarial gain/ (losses) on obligations recognised in recognised in			
Other Comprehensive Income (OCI)			
Changes in financial assumption	6.73	4.52	1.97
Experience adjustment	(6.90)	(1.83)	0.27
Obligation at the end of the year	84.84	75.30	61.59
Reconciliation of present value of the plan assets			
Plan assets at the beginning of the year	87.27	67.81	47.26
Interest income on plan assets	6.19	5.38	6.60
Contributions	5.00	14.99	17.62
Benefits paid	(3.47)	(1.03)	(1.18)
Return on plan assets excluding interest income recognised in OCI	(0.47)	0.12	(2.49)
Plan assets at the end of the year at fair value	94.52	87.27	67.81
Net defined benefit asset	9.68	11.97	6.22

Annexure VII

Notes to the restated financial statements

40 Assets and liabilities relating to employee benefits (continued)

C. (i) Expense recognised in the statement of profit or loss

		(₹ in million)
For the year ended	For the year ended	For the year ended
31 March 2021	31 March 2020	31 March 2019
		(Proforma)
8.01	7.40	6.90
5.17	4.65	3.75
(6.19)	(5.38)	(6.60)
6.99	6.67	4.05
	8.01 5.17 (6.19)	8.01 7.40 5.17 4.65 (6.19) (5.38)

(ii)Remeasurement recognised in other comprehensive Income

(₹ in million)

Particulars	For the year ended 31 March 2021	For the year ended 31 March 2020	For the year ended 31 March 2019
			(Proforma)
Actuarial loss on defined benefit obligation	(0.18)	2.69	2.24
Return on plan assets, excluding interest income	0.48	(0.12)	2.49
	0.30	2.57	4.73

D. Plan assets

			(₹ in million)
Particulars	As at	As at	As at
	31 March 2021	31 March 2020	31 March 2019
			(Proforma)
Insurance fund	94.52	87.27	67.81
	94.52	87.27	67.81

E. Defined benefit obligation

(i)Actuarial Assumption:

			(₹ in million)
Particulars	As at	As at	As at
	31 March 2021	31 March 2020	31 March 2019
			(Proforma)
Rate of return on plan assets	7.03%	7.61%	7.60%
Discounting rate	7.03%	6.66%	7.61%
Future salary growth	12.00%	10.00%	10.00%
Attrition rate	13.98%	13.90%	12.00%
Weighted average duration of Defined benefit obligation(in years)	9.86	10.63	10.70
Retirement age	58 Years	58 Years	58 Years

Notes:

- (i) The discount rate is based on the prevailing market yield on Governmental Securities as at the balance sheet date for the estimate defined obligations.
- (ii)The expected return on plan assets is determined considering several applicable factors mainly the composition of the plan assets held, assessed risk of asset management. historical results of the return on plan assets and the Company's policy for plan asset management.
- (iii) The estimate of future salary increases considered in actuarial valuation takes in to account inflation, seniority, promotion and other relevant factors such as supply and demand in the employment market.

(ii)Sensitivity analysis

Reasonably possible changes at the reporting date to one of the relevant actuarial assumptions, holding other assumptions constant, would have affected the defined benefit obligation by the amounts shown below:

(₹ in million)

Particulars	As at	As at	As at
	31 March 2021	31 March 2020	31 March 2019
			(Proforma)
Projected benefit obligation on Current assumption	84.84	75.30	61.59
Impact of change in discount rate by +1%	(7.03)	(6.09)	(5.29)
Impact of change in discount rate by -1%	8.13	7.06	6.17
Impact of change in salary rate by +1%	4.74	4.77	4.35
Impact of change in salary rate by -1%	(4.78)	(4.61)	(4.07)
Impact of change in employee turnover rate by +1%	(1.73)	(1.19)	(0.78)
Impact of change in employee turnover rate by -1%	1.94	1.35	0.89
Impact of change in mortality rate by +1%	(0.04)	(0.03)	(0.02)
Impact of change in mortality rate by -1%	-	-	-

(b) Defined contribution plan:

The Company makes contributions for qualifying employees to Provident Fund and other defined contribution plans. During the year, the Company recognised ₹12.16 million (31 March 2020: ₹12.50 million and 31 March 2019 (Proforma): ₹11.95 million) towards defined contribution plans.

Annexure VII

Notes to the restated financial statements

41 Segment Information

The Company is engaged in the manufacturing and selling of self-adhesive labels like automotive dials, overlays, badges and logos for automotive electronics and appliances industry. The Board of Directors being the Chief Operating Decision Maker (CODM) evaluates the Company's performance and allocates resources based on an analysis of various performance indicators by industry classes. All operating segments operating results are reviewed regularly by CODM to make decisions about resources to be allocated to the segments and assess their performance. CODM believes that these are governed by same set of risks and returns hence, CODM reviews them as one component. Further, the economic environment in which the Company operates is significantly similar and not subject to materially different risk and rewards. The revenues, total expenses and net profit as per the Statement of profit and loss represents the revenue, total expenses and net profit of the sole reportable segment.

A Geographical information

The geographical information analyses the Company's revenue by the Company's country of domicile (i.e. India) and other countries. In presenting the geographical information, segment revenue has been based on the geographical location of the customer and segment assets which have been based on the geographical location of the assets.

Revenue from operations

			(₹ in million)
Particulars	For the year ended I	For the year ended	For the year ended
	31 March 2021	31 March 2020	31 March 2019
			(Proforma)
Revenue from external customers			
India	2,112.31	1,839.90	2,139.60
Rest of the world	403.85	321.83	232.92
Total	2,516.16	2,161.73	2,372.52

Non current assets

All non -current assets other than financial instruments of the Company are located in India.

B Major customer

Following is the breakup of customer individually accounted for more than 10% of the revenue from external customers during the year ended 31 March 2021, 31 March 2020 and 31 March 2019 (Proforma).

Particulars	For the year ended I	For the year ended For the year ended		
	31 March 2021	31 March 2020	31 March 2019	
			(Proforma)	
Customer A	540.64	518.60	797.00	
Customer B	298.33	333.04	386.19	
Customer C	283.25	163.34	171.35	
Customer D	270.08	146.01	75.15	
Total	1,392.30	1,160.99	1,429.69	

42 Business combinations

The Company had entered into a Settlement and Termination agreement ('Agreement') dated 18 April 2018, and acquired the business of Delta Ram Enterprises, Sirisha Enterprises and SM Enterprises ('Selling parties') effective 1 May 2018 ('Acquisition date'). The Selling parties were earlier acting as sole selling agents of the Company and were providing end-to-end customer relationship and marketing services to the Company. The acquisition was made to gain the synergies of the business and the customers developed by the Selling parties and hence the management concluded this transaction to be a business combination as per Ind AS 103. Pursuant to this Agreement, the Company has acquired the business of the Selling parties for a total cash consideration of ₹100 million to be paid over a period of 2 years in 24 equal installment effective 01 October 2018.

The Company has conducted the fair valuation of the business on the date of acquisition and accordingly have recognised the following assets and liabilities at the Acquisition date:

(₹ in million)

	(< in million)
Particulars	Amount
Intangible assets	
Customer relationships	37.56
Non-compete	12.20
Total fair value of net assets acquired (A)	49.76
Fair value of purchase consideration (B)	89.27
Goodwill arising on acquisition (C) = (B-A)	39.51

The aforesaid goodwill is not deductible under Income Tax Act, 1961.

S.J.S. Enterprises Limited (formerly known as S.J.S. Enterprises Private Limited)

Annexure VII

Notes to the restated financial statements

43 First-time adoption of Ind-AS

As stated in Note 1, the Company has prepared its first financials statements in accordance with Ind AS. For the purposes of transition from previous GAAP to Ind AS, the Company has followed the guidance prescribed in Ind AS 101 - First Time adoption of Indian Accounting Standards ("Ind AS 101"), with effect from 1 April, 2019 ("transition date"). For the year ended 31 March 2020, the Company had prepared its financials statements in accordance with Company's (Accounts) Rules 2014, notified under section 133 of the Act and other relevant provisions of the Act ("previous GAAP" or "Indian GAAP").

The accounting policies set out in Note 2 have been applied in preparing the restated financial statements for the year ended 31 March 2021 including the comparative information the year ended 31 March 2020 and 31 March 2019 (Proforma).

In preparing its Ind AS balance sheet as at 01 April 2019 and in presenting the comparative information for the year ended 31 March 2020, the Company has adjusted amounts reported previously in financial statements prepared in accordance with previous GAAP. This note explains the principal adjustments made by the Company in restating its financial statements prepared in accordance with previous GAAP, and how the transition from previous GAAP to Ind AS has affected the Company's financial position and financial performance. There were no significant reconciling items between cash flows prepared under Indian GAAP and those prepared under Ind AS, except ones that are disclosed in Note C (5) below.

The restated financial statements for the year ended 31 March 2019 have been prepared on Proforma basis in accordance with requirements of SEBI Circular dated 31 March 2016 and Guidance Note On Reports in Company Prospectus issued by the Institute of Chartered Accountants of India. For the purpose of Proforma restated financial statements as at and for the year ended 31 March 2019, the Company has followed the same accounting policy and accounting policy choices (both mandatory exceptions and optional exemptions availed as per Ind AS 101) as initially adopted on the transition date i.e. 01 April 2019.

Optional exemptions availed and mandatory exceptions

In preparing the Ind AS financial statements, the Company has applied the below mentioned optional exemptions and mandatory exceptions.

A Optional exemptions availed:

(i) Property, plant and equipment and intangible assets:

As per Ind AS 101 an entity may elect to:

- (a) measure an item of property, plant and equipment at the date of transition at its fair value and use that fair value as its deemed cost at that date;
- (b) use the previous GAAP revaluation of an item of property, plant and equipment at or before the date of transition as deemed cost at the date of the revaluation, provided the revaluation was, at the date of the revaluation, broadly comparable to:
- -fair value:
- -or cost or depreciated cost under Ind AS adjusted to reflect, for example, changes in a general or specific price index,
- The elections under (a) and (b) above are also available for intangible assets that meets the recognition criteria in Ind AS 38, Intangible Assets, (including reliable measurement of original cost); and criteria in Ind AS 38 for revaluation (including the existence of an active market).
- (c) use carrying values of property, plant and equipment and intangible assets as on the date of transition to Ind AS (which are measured in accordance with previous GAAP and after making adjustment relating to decommissioning liability prescribed under Ind AS 101) if there has been no change in its functional currency on the date of transition.

As permitted by Ind AS 101, the Company has elected to fair value its freehold land and uses that fair value as its deemed cost at the date of transition, viz., 01 April 2019. With respect to the remaining item of property, plant and equipment and intangible assets, the Company has elected to value them in accordance with Ind AS 16 and Ind AS 38 respectively.

ii) Business Combination

As per Ind AS, at the date of transition an entity may elect not to restate business combination that occurred before the date of transition. If the entity restate any business combination that occurred before the date of transition, then it restates all later business combinations. The Company has elected to apply Ind AS 103, Business Combinations retrospectively to past business combinations that occurred before the Ind AS transition date of 01 April 2019, from 01 April 2018.

B Mandatory exemptions availed:

Ind AS 101 also allows first-time adopters can claim mandatory exceptions to be applied for retrospective application of certain requirements under Ind AS for transition from the previous GAAP (IGAAP):

43 First-time adoption of Ind-AS (continued)

(i) Estimates:

As per Ind AS 101, an entity's estimates in accordance with Ind AS at the date of transition to Ind AS shall be consistent with estimates made for the same date in accordance with previous GAAP (after adjustments to reflect any difference in accounting policies), unless there is objective evidence that those estimates were in error. However, the estimates should be adjusted to reflect any differences in accounting policies.

As per Ind AS 101, where application of Ind AS requires an entity to make certain estimates that were not required under previous GAAP, those estimates should be made to reflect conditions that existed at the date of transition (for preparing opening Ind AS balance sheet) or at the end of the comparative period (for presenting comparative information as per Ind AS).

Ind AS estimated as at 01 April 2019 are consistent with the estimates as at the same date made in conformity with previous GAAP. The Company made estimates for following items in accordance with Ind AS at the date of transition as these were not required under previous GAAP:

- -Fair valuation of financial instruments carried at fair value through profit and loss or fair value through other comprehensive income,
- -Impairment of 'financial assets based on expected credit loss model,
- -Determination of the discounted value for financial instruments carried at amortised cost, and

Upon the assessment of the estimate made under previous GAAP, the Company has concluded that there was no necessity to revise such estimates under Ind AS, other than those which are required due to application of Ind AS.

(ii) Derecognition of financial assets and liabilities:

As per Ind AS 101 an entity should apply the recognition requirements in Ind AS 109, Financial Instruments, prospectively for transaction occurring after the date of transition to Ind AS However an entity may apply the derecognition requirements retrospectively from a date chosen by it if the information needed to apply Ind AS 109 to financial assets and financial liabilities derecognized as a result of past transaction were obtained at the time of initially accounting for those transactions.

The Company has chosen to avail the exception to apply the derecognition provision of Ind AS 101 prospectively from the date of transition.

(iii) Classification and measurement of financial assets:

Ind AS 101 requires an entity to classify and measure its financial assets into amortised cost, fair value through profit or loss or fair value through other comprehensive income based on the business model assessment and solely payment of principal and interest ("SPPI") criterion based on facts and circumstances that exist at the date of transition. Further, the standard permits measurement of financial assets accounted at amortised cost based on the facts and circumstances existing at the date of transition if retrospective application is impracticable.

Accordingly, the Company has determined the classification of financial assets based on facts and circumstances that exist on the date of transition. Measurement of the financial assets accounted at amortised cost has been done retrospectively.

S.J.S. Enterprises Limited (formerly known as S.J.S. Enterprises Private Limited)

Annexure VII

Notes to restated financial statements

43 First-time adoption of Ind-AS (continued)

C Reconciliation of equity as previously reported under Previous GAAP to Ind AS

The following reconciliations provides the effect of transition to Ind AS from previous GAAP in accordance with Ind AS 101:

- 1. Balance sheet as at 31 March 2019 (Proforma) and 31 March 2020
- 2. Net profit for the year ended 31 March 2019 (Proforma) and 31 March 2020
- 3 Total equity as at 31 March 2019 (Proforma) and 31 March 2020
- 4. Total comprehensive income reconciliation for the year ended 31 March 2019 (Proforma) and 31 March 2020
- 5. Cash flow reconciliation for the year ended 31 March 2019 (Proforma) and 31 March 2020

1) Reconciliation of Balance Sheet as previously reported under previous GAAP to Ind AS

Particulars	Note	Balance Sheet as at	31 March 2020			at 31 March 2019	(Proforma)
		Previous GAAP*	Adjustments*	Ind AS	Previous GAAP*	Adjustments*	Ind As
ASSETS							
Non-current assets							
Property, plant and equipment	(i),(iii)	1,247.33	240.50	1,487.83	1,211.68	240.14	1,451.82
Capital work-in-progress		2.46	-	2.46	1.82	-	1.82
Right-of-use assets	(iii)	-	35.72	35.72	-	36.08	36.08
Goodwill	(ii)	-	39.51	39.51	-	39.51	39.51
Other intangible assets	(ii)	7.03	31.68	38.71	9.35	41.11	50.46
Financial assets							-
i. Loans	(iv)	10.64	(0.86)	9.78	8.76	(0.71)	8.05
ii. Other non-current financial		0.10	-	0.10	0.10	-	0.10
Income tax assets (net)		54.66	0.17	54.83	54.31	0.17	54.48
Other non-current assets		89.79	(10.07)	79.72	91.00	(1.67)	89.33
Total non-current assets		1,412.01	336.65	1,748.66	1,377.02	354.63	1,731.65
Current assets							
Inventories		277.63	-	277.63	247.14	-	247.14
Financial assets							
i. Investments		695.55	-	695.55	550.39	-	550.39
ii. Trade receivables	(v)	453.08	(4.82)	448.26	458.35	(0.69)	457.66
iii. Cash and cash equivalents		107.61	-	107.61	29.01	· -	29.01
iv. Loans	(iv)	0.74	0.86	1.60	0.91	0.71	1.62
v. Other current financial assets		2.08	-	2.08	0.08	-	0.08
Other current assets	(vi)	28.22	12.94	41.16	18.34	4.60	22.94
Total current assets	`	1,564.91	8.98	1,573.89	1,304.22	4.62	1,308.84
Total assets		2,976.92	345.63	3,322.55	2,681.24	359.25	3,040.49
EQUITY AND LIABILITIES		,		,	,		,
-							
Equity		20120		20120	20120		20120
Equity share capital	(2)	304.38	-	304.38	304.38	-	304.38
Other equity	(3)	2,248.54	243.58	2,492.12	1,860.86	220.33	2,081.19
Total Equity		2,552.92	243.58	2,796.50	2,165.24	220.33	2,385.57
Liabilities							
Non-current liabilities							
Financial liabilities							
i. Lease liabilities	(iii)	-	0.05	0.05	-	0.05	0.05
ii. Other financial liabilities	(ii)	-	-	-	-	24.57	24.57
Deferred tax liabilities (net)	(vii)	41.46	77.41	118.87	32.57	68.11	100.68
Total non-current liabilities		41.46	77.46	118.92	32.57	92.73	125.30
Current liabilities							
Contract liabilities							
Financial liabilities							
i. Current borrowings		61.70	-	61.70	232.89	-	232.89
ii. Lease liabilities	(iii)	-	0.02	0.02	-	0.02	0.02
iii. Trade payables							
a) total outstanding dues to	micro	76.78	-	76.78	22.01	-	
enterprises and small enterprises							22.01
b) total outstanding dues to		135.63	_	135.63	84.54	_	84.54
other than micro enterprises		155.05		155.05	01.51		01.51
enterprises	s and sman						
iv. Other current financial	(ii)	59.34	24.57	83.91	102.88	46.17	149.05
Income tax liability (net)	(11)	29.83		29.83	102.88	40.17	149.03
Other current liabilities		29.83 9.98	-	9.98	14.13	-	16.47
			-			-	
Current provisions		9.28	24.50	9.28	10.51	46.10	10.51
Total current liabilities		382.54	24.59	407.13	483.43	46.19	529.62
Total liabilities		424.00	102.05	526.05	516.00	138.92	654.92
Total equity and liabilities		2,976.92	345.63	3,322.55	2,681.24	359.25	3,040.49

^{*}The previous GAAP figures have been reclassified to confirm to Ind AS presentation requirements for the purpose of this note.

Annexure VII Notes to the restated financial statements

43 First-time adoption of Ind-AS (continued)

2) Reconciliation of Statement of Profit and Loss as previously reported under previous GAAP to Ind AS

(₹ in million) **Particulars** For the year ended 31 March 2020 For the year ended 31 March 2019 (Proforma) Previous Adjustments Ind AS Previous GAAP* Adjustments Ind AS GAAP* Income Revenue from operations (vi) 2,162.73 (1.00)2,161.73 2,372.55 (0.03)2,372.52 35.11 Other income 51.00 51.00 35.11 Total income 2,213.73 (1.00)2,212.73 2,407.66 (0.03)2,407.63 **Expenses** 844.69 948.12 948.12 Cost of raw materials consumed 844.69 Changes in inventories of finished (21.07)(21.07)3.09 3.09 goods and work-in-progress (0.19)Employee benefits expense (viii) 329.24 329.05 323.75 (7.11)316.64 Finance costs (ii), (iii)11.07 3.83 14.90 10.15 6.48 16.63 118.26 9.43 88.32 96.96 Depreciation and amortization expense (ii), (iii) 127.69 8.64 Other expenses (ii), (v), (vi) 373.16 0.81 373.97 448.64 (25.27)423.37 1,655.35 13.88 1,669.23 1,822.07 (17.26)1,804.81 **Total expenses** Restated profit before exceptional 558.38 (14.88)543.50 585.59 17.23 602.82 items and tax **Exceptional Items** (ii) 50.00 (50.00)73.22 73.22 Profit before tax 508.38 35.12 543.50 512.37 17.23 529.60 Tax expenses 119.35 Current tax 111.81 111.81 119.35 (vii) 9.94 6.15 Deferred tax charge/ (credit) 8.90 18.84 28.09 34.24 Total tax expense 120.71 9.94 130.65 147.44 6.15 153.59 387.67 364.93 11.08 376.01 25.18 412.85 Restated profit for the year Other comprehensive (expense) / income Items that will not be reclassified subsequently to profit or loss Re-measurements of defined benefit (viii) (2.57)(2.57)(4.73)(4.73)plans Income tax relating to items that will 0.65 0.65 1.38 1.38 (vii) not be reclassified to profit or loss Other comprehensive expense for the (1.92)(1.92)(3.35)(3.35)year, net of tax 387.67 Total comprehensive income for the 23.26 410.93 364.93 7.73 372.66

3) Total equity as at 31 March 2020 and 31 March 2019 (Proforma)

(₹ in million) **Particulars** As at Notes As at As at 31 March 2019 01 April 2018 31 March 2020 (Proforma) (Proforma) Equity as reported under previous GAAP 2,552.92 2,165.24 1,778.41 Ind AS adjustments Fair value adjustments: Property, plant and equipment - Land (i) 276.16 276.16 276.16 Impact of business combination (ii) 46.62 9.88 (0.21)Allowance of expected credit losses on (v) (4.82)(0.69)Others (vi) 3.02 3.09 (0.01)Deferred tax impact on the aforesaid (vii) (77.40)(68.11)(63.33)adjustments Total adjustments 243.58 220.33 212.61 Total Equity under Ind AS 2,796.50 2,385.57 1,991.02

^{*&#}x27;The previous GAAP figures have been reclassified to confirm to Ind AS presentation requirements for the purpose of this note.

S.J.S. Enterprises Limited (formerly known as S.J.S. Enterprises Private Limited)

Annexure VII Notes to the restated financial statements

43 First-time adoption of Ind-AS (continued)

4) Total comprehensive income reconciliation for the year ended 31 March 2020 and 31 March 2019 (Proforma)

(₹ in million) **Particulars** For the year ended For the year ended 31 March 2020 31 March 2019 (Proforma) Profit after tax as per previous GAAP 387.67 364.93 Ind AS adjustments 9.88 Impact of business combination (ii) 36.74 Allowance of expected credit losses on trade receivables (v) (4.13)(0.48)(iii) Remeasurement of employee benefit obligation (viii) 0.19 7.11 Others (iv) 2.32 0.72 (9.94)Deferred tax impact on the aforesaid adjustments (vii) (6.15)Net Profit after tax as per Ind AS 376.01 412.85 Other comprehensive income (net of tax) (viii) (1.92)(3.35)Total comprehensive income as per Ind AS 410.93 372.66

5) Cash flow reconciliation for the year ended 31 March 2020

			(₹ in million)
Particulars	Previous GAAP*	Adjustments#	Ind AS
Net cash flows from operating activities	532.67	50.00	582.67
Net cash flows used in investing activities	(274.10)	(50.00)	(324.10)
Net cash flows from financing activities	(181.46)	-	(181.46)
Effect of exchange differences on cash and cash equivalents held	1.49	-	1.49
in foreign currency			
Cash and cash equivalents at the beginning of the year	29.01	-	29.01
Cash and cash equivalents at the end of the year	107.61	-	107.61

^{*}The previous GAAP figures have been reclassified to confirm to Ind AS presentation requirements for the purpose of this note.

Cash flow reconciliation for the year ended 31 March 2019 (Proforma)

		(₹ in million)
Previous GAAP*	Adjustments#	Ind AS
333.27	25.00	358.27
(418.87)	(25.00)	(443.87)
89.04	-	89.04
-	-	-
25.57	-	25.57
29.01	-	29.01
	333.27 (418.87) 89.04 - 25.57	333.27 25.00 (418.87) (25.00) 89.04 - 25.57 -

^{*}The previous GAAP figures have been reclassified to confirm to Ind AS presentation requirements for the purpose of this note.

D Notes to Ind AS transition and to Proforma Ind AS financial statements for the year ended 31 March 2019:

(i) Property, plant and equipment

The Company has elected to fair value the freehold land and uses that fair value as its deemed cost at the date of Ind AS transition, i.e, 01 April 2019 and 01 April 2018 for the Proforma financial statement. With respect to the remaining item of property, plant and equipment and intangible assets, the Company has valued in accordance with Ind AS 16 and Ind AS 38 respectively. The resulting fair value is recognised in retained earnings. The Company has recorded a fair value adjustment of ₹276.16 million to retained earnings as at 01 April 2019 in its Ind AS Financial Statements and 01 April 2018 in the proforma financial statements (refer Note 39). Hence, at the date of transition to Ind AS and 01 April 2018 for the proforma financial statement, a net increase to the extent of above has been recognised in property, plant and equipment.

[#] Refer note D (ii)

[#] Refer note D (ii)

Annexure VII

Notes to the restated financial statements

43 First-time adoption of Ind-AS (continued)

D Notes to Ind AS transition and to Proforma Ind AS financial statements for the year ended 31 March 2019 (continued)

(ii) Business combination

Under the previous GAAP, the Company has recorded the amount paid towards acquisition of business from Delta Ram Enterprises, Sirisha Enterprises and SM Enterprises ('Selling parties') as sales commission charges in the Statement of profit and loss as an exceptional item. Under Ind AS - 103, the Company has accounted the business combination using acquisition method. The excess of consideration paid and fair value of identifiable assets recorded as goodwill on the date of acquisition. Refer Note 4, 19 & 42.

On the date of Ind AS transition following adjustment were made against retained earnings:

- 1. (₹8.64 million) is on account of amortization of Intangible assets (customer relationship and non compete fees).
- 2. ₹25.00 million is on account of reversal of sales commission expenses.
- 3. (₹6.48 million) is on account of discounting of consideration payable

As at ended 31 March 2020 following adjustments were made against retained earnings:

- 1. (₹9.43 million) is on account of amortization of Intangible assets (customer relationship and non compete fees).
- 2. ₹50.00 million is on account of reversal of sales commission expenses.
- 3. (₹3.83 million) is on account of discounting of consideration payable.

As at ended 31 March 2019 (Proforma) following adjustments were made against retained earnings:

- 1. (₹8.64 million) is on account of amortization of Intangible assets (customer relationship and non compete fees).
- 2. ₹25.00 million is on account of reversal of sales commission expenses.
- 3. (₹6.48 million) is on account of discounting of consideration payable.

Cash flow impact

Under the previous GAAP, the exceptional item of ₹50 million for the year ended 31 March 2020 and ₹25 million for the year ended 31 March 2019 (Proforma) was considered as operating cashflow, on transition to Ind AS the amount paid toward business acquisition was shown as an investing activity in Statement of Cash Flows for the year ended 31 March 2020 and 31 March 2019 (Proforma).

(iii) Lease:

Under the previous GAAP, lessee classified a lease as an operating or a finance lease based on whether or not the lease transferred substantially all risk and rewards incidental to the ownership of an asset. Operating lease were expensed in the statement of profit and loss. Pursuant to application of Ind AS - 116, for operating leases other than those for which the Company has opted for short-term or low value exemption, the Company has recorded a right-of-use assets of ₹36.08 million as on 31 March 2019 (Proforma) (31 March 2020: ₹35.72 million) and lease liabilities of ₹0.07 million as on 31 March 2019 (Proforma) (31 March 2020: ₹0.07 million). Right-of-use asset is amortised over the lease term or useful life of the leased assets whichever is lower and lease liabilities is subsequently measured at amortised cost and interest expense is recognized. For the year ended 31 March 2019 (Proforma) ,the Company has recognized ₹0.02 million in retained earning and for the year ended 31 March 2020, the Company has recognized ₹0.36 million in Statement of profit and loss towards amortisation of right of use asset and interest expense of lease liability.

The Company has measured the right-of-use asset at the date of transition at its carrying amount as if Ind AS - 116 had been applied since the commencement date of the lease and the lease liability is measured at present value of the remaining lease payments since the date of commencement.

(iv) Loans and other financial assets

The movement in loans is arising mainly on account of reclassification of security deposit from non-current to current basis the lease term schedule.

(v) Trade receivable

Under previous GAAP, the Company has created provision for impairment of receivables based on the incurred loss model. Under Ind AS, impairment loss has been determined as per Expected credit loss (ECL) model over and above the amount carried under IGAAP based on specific identification of such provision required. The provision required under Ind AS - ECL is recognized as retained earnings on date of transition and subsequently in the statement of profit and loss account. For the year ended 31 March 2019 (Proforma) the Company has provided for ECL through retained earnings ₹0.69 million and during the year 31 March 2020 the Company has further provided ₹4.13 million to statement of profit and loss towards increase in allowance of ECL.

(vi) Others

Others include amount towards deferred expense impact related to business support expenditure, leases and reconciliation of prepaid compensated absences.

Annexure VII

Notes to the restated financial statements

43 First-time adoption of Ind-AS (continued)

D Notes to Ind AS transition and to Proforma Ind AS financial statements for the year ended 31 March 2019 (continued)

(vii) Deferred tax liabilities

Indian GAAP requires deferred tax accounting using the income statement approach, which focuses on differences between taxable profits and accounting profits for the period. Ind-AS 12 requires entities to account for deferred taxes using the balance sheet approach, which focuses on temporary differences between the carrying amount of an asset or liability in the balance sheet and its tax base. The application of Ind-AS 12 approach has resulted in recognition of deferred tax on new temporary differences which was not required under Indian GAAP. In addition, the various transitional adjustments lead to temporary differences.

(viii) Remeasurement of post employee benefits expense

Under Ind AS, remeasurements i.e. actuarial gains and losses and the return on plan asset, excluding amounts included in the net interest expense on the net defined benefit liability are recognized in other comprehensive income instead of profit or loss. Under the previous GAAP, these remeasurements were forming part of the profit or loss for the year.

44 Events after the reporting period

- i) In April 2021, the Company has acquired the entire equity shares from the existing equity shareholders of Exotech Plastics Private Limited ("Exotech"), a company engaged in the business of manufacturing and supply of automobile components and other components. The Company has paid ₹640 million as a consideration for acquisition and accordingly, Exotech has become a wholly owned subsidiary of the Company.
- ii) After the reporting period, the board of directors of the Company has proposed vide board meeting dated 9th April 2021 an interim dividend of ₹50.22 million i.e. ₹1.65 per share. The dividends have not been recognised as liabilities and there are no tax consequences.
- iii) The Company proposes to undertake an Initial Public offer of its equity shares of face value of Rs. 10 each ("the Equity Shares") by way of an offer for sale of Equity Shares by certain exisiting shareholders of the Company ("the offer"), and subsequently list the Equity Shares on one or more stock exchanges. Accordingly, the Company has received approval on 04 June 2021 from Registrar of Companies, Bangalore Karnataka, for the name change of the Company to S.J.S. Enterprises Limited.

There were no other subsequent events after the reporting date which requires disclosure or adjustment to the reported amounts.

As per our report of even date attached

for BSR & Co. LLP Chartered Accountants

Firm's registration number: 101248W/W-100022

for and on behalf of Board of Directors of

S.J.S. Enterprises Limited

(formerly known as S.J.S. Enterprises Private Limited)

Umang Banka

Partner

Membership number: 223018

Place: Bengaluru Date: 19 July 2021 K A Joseph Managing Director DIN: 00784084 Place: Bengaluru

Date: 19 July 2021

Sanjay Thapar CEO and Director DIN: 01029851 Place: Bengaluru Date: 19 July 2021

Thabraz Hushain Company Secretary PAN: ABVPW4613P Place: Bengaluru Date: 19 July 2021

Amit Kumar Garg Chief Financial Officer PAN: AAIPG1333L Place: Bengaluru

Date: 19 July 2021

OTHER FINANCIAL INFORMATION

The accounting ratios required under Clause 11 of Part A of Schedule VI of the SEBI ICDR Regulations are given below:

(in ₹ million, unless stated otherwise)

Particulars	As at and for the year	As at and for the year	As at and for the year
T di ticulars	ended March 31, 2021	ended March 31, 2020	ended March 31, 2019
Profit after tax attributable to equity holders	477.65	412.85	376.01
of our Company (A)	477.03	412.63	370.01
Weighted average number of equity shares	30,437,904	30,437,904	30,437,904
outstanding during the year for basic EPS	30,437,704	30,437,704	30,437,704
(B)			
Weighted average number of equity shares	30,437,904	30,437,904	30,437,904
outstanding during the year for diluted EPS		, ,	, ,
(C)			
Basic Earnings per Share (in ₹) (D = A/B)	15.69	13.56	12.35
Diluted Earnings per Share (in ₹) (E =	15.69	13.56	12.35
A/C)			
Net worth (A)	3,152.16	2,796.50	2,385.57
Profit for the year (B) (₹ in million)	477.65	412.85	376.01
Return on Net Worth $(C = B/A)$ (%)	15.15	14.76	15.76
Total Equity (A)	3,152.16	2,796.50	2,385.57
Weighted average number of equity shares	30,437,904	30,437,904	30,437,904
in calculating basic EPS (B)			
Weighted average number of equity shares	30,437,904	30,437,904	30,437,904
in calculating diluted EPS (C)			
Net Asset Value per Equity Share (basic)	103.56	91.88	78.37
$(\mathbf{D} = \mathbf{A}/\mathbf{B}) \text{ (in } \mathbf{T})$			
Net Asset Value per Equity Share	103.56	91.88	78.37
(diluted)			
$(\mathbf{E} = \mathbf{A/C}) \text{ (in } \mathbf{T})$			
EBITDA	797.04	686.09	643.19
EBITDA Margin (%)	31.68	31.74	27.11

Numbers have not been annualized.

The ratios have been computed as under:

- 1. Basic and Diluted Earnings/ (Loss) per Equity Share: Basic and Diluted Earnings/ (Loss) per Equity Share are computed in accordance with Indian Accounting Standard 33 notified under the Companies (Indian Accounting Standards) Rules of 2015 (as amended).
- 2. Return on Net Worth ratio: Profit after tax attributable to equity shareholders of our Company divided by Net Worth (total equity) of our Company for the year
- 3. EBITDA refers to earnings before interest, taxes, depreciation and amortization. EBITDA Margin is calculated by dividing our Company's EBITDA during a given period by total operating revenue during that period, and is expressed as a percentage. For a brief explanation on the calculation of EBITDA and EBITDA Margin, see "Management's Discussion and Analysis of Financial Conditional and Results of Operations—Non-GAAP Measures—EBIT, EBITDA and EBITDA Margin" on page 239.

The audited financial statements of our Company as at and for the year ended March 31, 2021, March 31, 2020, and March 31, 2019, respectively ("Audited Financial Statements") are available at www.sjsindia.com/investors.html#financials. Our Company is providing a link to this website solely to comply with the requirements specified under the SEBI ICDR Regulations. The Audited Financial Statements do not constitute, (i) a part of this Draft Red Herring Prospectus; or (ii) a prospectus, a statement in lieu of a prospectus, an offering circular, an offering memorandum, an advertisement, an offer or a solicitation of any offer or an offer document to purchase or sell any securities under the Companies Act, 2013, the SEBI ICDR Regulations, or any other applicable law in India or elsewhere in the world. The Audited Financial Statements should not be considered as part of information that any investor should consider to for or purchase any securities of our Company, or any entity in which it or its shareholders have significant influence (collectively, the "Group") and should not be relied upon or used as a basis for any investment decision. None of the Group or any of its advisors, nor any Book Running Lead Managers, nor any of their respective employees, directors, affiliates, agents or representatives accept any liability whatsoever for any loss, direct or indirect, arising from any information presented or contained in the Audited Financial Statements, or the opinions expressed therein.

Related Party Transactions

For details of the related party transactions, as per the requirements under applicable Accounting Standards, i.e., Ind AS 24 - Related Party Disclosures read with the SEBI ICDR Regulations, for the Financial Year 2021, Financial Year 2020, and Financial Year 2019, see "Financial Statements – Annexure VI - Note 37: – Related Party Disclosure" on page 220.

FINANCIAL INDEBTEDNESS

Our Company and our Subsidiary have availed loans in the ordinary course of its business for the purposes of working capital and for general corporate purposes. For details see, "Risk Factors – 34. Our financing arrangements contain restrictive covenants. Our inability to meet our obligations under our debt financing arrangements could adversely affect our business and financial condition." on page 42. For the borrowing powers of our Board of Directors, see "Our Management - Borrowing powers of our Board of Directors" on page 157.

The following table sets forth details of the aggregate outstanding borrowings of our Company, on a consolidated basis, as on April 30, 2021:

Category of borrowing	Sanctioned Amount (in ₹ million)	Outstanding amount (₹ in million)*
Company ^{\$}		
Secured		
Working capital loan	130.00	-
Unsecured		
Fund-based working capital loan	150.00	71.82
Total (A)	280.00	71.82
Subsidiary		
Secured		
Working capital loan, bill discounting facilities	146.00	42.76
and cash credit facilities		
Non-fund based [@]	0.50	0.50
Total (B)	146.50	43.26
Total (A+B)	426.50	115.08

^{*} As certified by Ramanand & Associates, Chartered Accountants by way of their certificate dated July 27, 2021, 2021.

Principal terms of the borrowings availed by our Company and Subsidiary:

The details provided below are indicative and there may be additional terms, conditions and requirements under the various borrowing arrangements entered into by us.

- 1. **Interest:** Interest rate charged by the lenders are EBLR+0.15bps or MCLR + 1.80% or between 10.00% and 12.00% or as mutually agreed by the parties.
- 2. **Tenor:** The tenor of the working capital limits (including overdraft, letter of credit, buyers' credit, bank guarantee, cash credit) typically ranges from 30 days to five years.
- 3. **Security:** In terms of our borrowings where security needs to be created, we are typically required to create charge on all existing and future current assets of our Company, lien on fixed deposits, demand promissory note for entire bill discounting limit and receivables under hundi discounting.
- 4. **Prepayment:** The lender may typically charge prepayment premium at 2% of outstanding principal amount or such rate as may be advised by the lender at time of request for prepayment of outstanding principal amount together with interest due in full or in part before the due dates.
- 5. **Re-payment:** The working capital facilities are typically repayable on demand or within twelve months.

6. Key covenants:

In terms of our facility agreements and sanction letters, we are required to:

- (a) utilize the facilities sanctioned by the lenders solely for the purpose for which the facilities are sanctioned;
- (b) not invest in any stock exchange and/or in the capital market or for investments in subsidiaries, acquisition or real estate;
- intimate the lenders if any person makes or files or initiates any application/proceedings under the Insolvency and Bankruptcy Code, 2016 against our Company;
- (d) take prior consent of the lenders to diversify into non-core areas of business;

[®] Includes bank guarantee (sanctioned amount ₹0.50 million, outstanding amount ₹0.50 million) issued to our Subsidiary by Axis Bank Limited in favour of the Regional Officer, Maharashtra Pollution Control Board against any non-compliance of consent condition/ directions or damages etc. caused to the environment by reason of any breach of provision of Air (Prevention and Control of Pollution) Act, 1981, Water (Prevention and Control of Pollution) Act, 1974, Environment (Protection) Act, 1986, and the relevant notices, letters, instructions etc issued by the Maharashtra Pollution Control Board. This bank guarantee is valid up to February 28, 2022.

Post April 30, 2021, our Company has availed a working capital loan with a sanctioned amount of ₹100.00 million from Kotak Mahindra Bank Limited on June 30, 2021. As at the date of this Draft Red Herring Prospectus, the entire sanctioned amount on this loan is outstanding.

- (e) take prior consent of the lenders for change in capital structure, change in shareholding pattern and management control in our Company;
- (f) take prior consent from the lenders for entering into any scheme for merger, amalgamation, compromise or reconstruction;
- (g) take prior consent of lenders before modification / amendment of the constitutional documents of our Company or change in constitution of our Company;
- (h) take prior consent of lenders before effecting dividend payout, capital withdrawal; and
- (i) take prior written permission for any reduction or change in promoter shareholding or change in promoter directorship resulting in change of management control.

7. Events of Default:

In terms of the facility agreements and sanction letters, the following, among others, constitute events of default:

- (a) failure and/or breach by our Company to perform any of the obligations or terms or conditions applicable under the deed/other documents/any other agreement with any person including non-payment in full of any part of the obligations when due or when demanded by the lender;
- (b) any misrepresentation or misstatement under the agreement;
- (c) event of death, winding up, failure in business, insolvency, bankruptcy, or initiations of any proceedings/actions/notices for any of them including insolvency and bankruptcy under IBC/actions/notices, change or termination of employment/profession/business for any reason whatsoever or change in constitution, management or existing ownership or control of the identified obligor including by reason of liquidation, amalgamation, merger, reconstruction;
- (d) inability of the borrower to repay debts to any person or any steps being taken by any person, accelerating the payment obligations of the borrower or declaration by any person of an event of default under their respective agreement with our Company;
- (e) issuance of any demand notice by any of the creditors (whether operational or financial) under the IBC;
- (f) our Company ceasing or threatening to cease to carry on its business; and
- (g) material change in the our ownership or management, in the opinion of the lender, which would prejudicially affect the interest of the lender.

8. Consequences of occurrence of events of default:

In terms of the facility agreements and sanction letters, in case of an occurrence of any event of default set out above, our lenders may, among others:

- (a) declare that the dues and all obligations shall immediately become due and payable irrespective of any agreed maturity;
- (b) enforce their security; and
- (c) convert, at their option, whole or part of outstanding due amounts under the facility into equity shares of our Company at face value and/or formulate mechanism for resolution of the stressed asset.

CAPITALISATION STATEMENT

The following table sets forth our Company's capitalization as at March 31, 2021, on the basis of our Restated Financial Information, and as adjusted for the Offer. This table should be read in conjunction with the sections titled "Management's Discussion and Analysis of Financial Condition and Results of Operations", "Financial Information" and "Risk Factors" on pages 236, 174 and 24, respectively.

(₹ in million)

Particulars	Pre-Offer (as at March 31, 2021)	Post-Offer*
Borrowings		[•
Current borrowings [#]	92.07	[•
Non-current borrowings (including current maturity)#	-	[•
Total Borrowings	92.07	-
Equity		
Equity Share capital#	304.38	[•
Other equity#	2,847.78	[•
Total Equity	3,152.16	[•
Ratio: total borrowings/ total equity	0.03	[•

^{*} These amounts (as adjusted for the Offer) are not determinable at this stage pending the completion of the Book Building Process and hence have not been furnished.

Notes:

- 1. The amounts disclosed above are derived from the Restated Financial Information.
- 2. Our Company has availed a working capital loan with a sanctioned amount of ₹100.00 million from Kotak Mahindra Bank Limited on June 30, 2021. As at the date of this Draft Red Herring Prospectus, the entire sanctioned amount on this loan is outstanding.

^{*} These terms shall carry the meaning as per Schedule III of the Companies Act.

MANAGEMENT'S DISCUSSION AND ANALYSIS OF FINANCIAL CONDITION AND RESULTS OF OPERATIONS

The following discussion of our financial condition and results of operations should be read in conjunction with our Restated Financial Information, including the respective schedules, annexures and notes thereto, and the related auditors' examination reports thereon, included in "Financial Information" on page 174. Unless otherwise stated, the financial information used in this section is derived from our Restated Financial Information.

Our Proforma Condensed Consolidated Financial Information included in this Draft Red Herring Prospectus shows the impact of the Exotech Acquisition on our Company, its financial performance for the year ended March 31, 2021 and financial condition as at March 31, 2021, as if the acquisition had been completed at an earlier date selected in accordance with the SEBI ICDR Regulations. For further information, see "—Exotech Acquisition and Basis of Preparation of the Proforma Condensed Consolidated Financial Information" on page 237.

In this Draft Red Herring Prospectus, unless specified otherwise, any reference to the "the Company" or "our Company" refers to S.J.S. Enterprises Limited, on a standalone basis, and a reference to "we", "us" or "our": (1) for any period prior to April 1, 2020 is a reference to our Company on a standalone basis, and (2) for any period after April 1, 2020 is a reference to our Company together with our Subsidiary, on a consolidated basis, reflecting the effects of the Exotech Acquisition. Additionally, please refer to "Definitions and Abbreviations" on page 1 for certain terms used in this section.

This discussion contains forward-looking statements and reflects our current views with respect to future events and financial performance. Actual results may differ materially from those anticipated in these forward-looking statements. Given these uncertainties, prospective investors are cautioned not to place undue reliance on such forward-looking statements. Factors that could cause or contribute to such differences include, but are not limited to, those discussed in "Risk Factors" and "Our Business" on pages 24 and 114, respectively. Also see "Forward Looking Statements" on page 22.

Our Fiscal commences on April 1 and ends on March 31 of the immediately subsequent year, and references to a particular Fiscal are to the 12 months ended March 31 of that particular year.

The industry related information contained in this section is derived or extracted from the CRISIL Report which has been commissioned, and paid for, by our Company for the purposes of confirming our understanding of the aesthetics industry exclusively in connection with the Offer. Neither we nor the BRLMs nor any other person connected with the Offer has independently verified this information. See "Industry Overview" on page 90 for more information relating to the markets covered by the CRISIL Report and the size of the aesthetics industry. Also see "Risk Factors—46. This Draft Red Herring Prospectus contains information from industry sources including the industry report commissioned from CRISIL. Investors are advised not to place undue reliance on such information." on page 47.

Overview

Our Company is one of the leading players in the Indian decorative aesthetics industry in terms of revenue in Fiscal 2020 and as at March 31, 2021, offered the widest range of aesthetics products in India, according to the CRISIL Report. We are a "design-to-delivery" aesthetics solutions provider with the ability to design, develop and manufacture a diverse product portfolio for a wide range of customers primarily in the automotive and consumer appliance industries. Our Company supplied over 115 million parts with more than 6,000 SKUs in Fiscal 2021 to around 170 customers in approximately 90 cities across 20 countries. We differentiate ourselves on the basis of the wide range of our product portfolio, quality of our product offerings, our product design and development capabilities and the strength of our relationships with customers located across various industries globally.

In addition to manufacturing aesthetics products that cater to the requirements for two-wheeler, passenger vehicle and consumer appliance industries, we also manufacture a wide range of aesthetics products that cater to the requirements of the commercial vehicles, medical devices, farm equipment and sanitary ware industries. Our product offerings include decals and body graphics, 2D appliques and dials, 3D appliques and dials, 3D lux badges, domes, overlays, aluminium badges, "In-mould" label or decoration parts ("IML/IMD(s)"), lens mask assembly and chrome-plated, printed and painted injection moulded plastic parts. We also offer a variety of accessories for the two-wheelers' and passenger vehicles' aftermarket under our "Transform" brand.

Our key customer base includes:

- well-known automotive original equipment manufacturers ("**OEMs**") such as Suzuki, Mahindra & Mahindra, John Deere, Volkswagen, Honda Motorcycle, Bajaj Auto, Royal Enfield and TVS Motors;
- Tier-1 automotive component suppliers such as Marelli, Visteon and Mindarika,;
- well-known consumer durables/appliances manufacturers such as Whirlpool, Panasonic, Samsung, Eureka Forbes, Godrej and Liebherr;
- medical devices manufacturers such as Sensa Core; and
- sanitary ware manufacturers such as Geberit.

We have developed long-standing relationships with several customers. As at March 31, 2021, our Company's relationship

with its 10 largest customers in terms of revenue averaged approximately 15 years. We believe that this is attributable to our collaborative design and product development approach and high product quality. We also credit our customer loyalty to our ability to offer "design-to-delivery" aesthetics solutions with the use of sophisticated equipment and application of new techniques.

In Fiscals 2021, 2020 and 2019, sales to OEMs contributed 69.94%, 69.75% and 74.26%, respectively and sales to Tier-1 suppliers contributed 29.70%, 29.88% and 25.60%, respectively, to our Company's revenue from operations in those periods. In Fiscals 2021, 2020 and 2019, sales of products and services to two-wheeler OEMs and Tier-1 suppliers for contributed 58.01%, 61.29% and 69.99% and sales of products and services to passenger vehicle OEMs and Tier-1 suppliers contributed 16.63%, 14.73% and 10.22%, to our Company's revenue from operations, respectively, with a majority of the remaining portion being contributed by sales to consumer appliance manufacturers. Our Subsidiary, Exotech, which we acquired on April 5, 2021, caters to requirements in the two-wheelers, passenger vehicles, consumer durables/appliances, farm equipment and sanitary ware industries for chrome-plated, printed and painted injection moulded plastic parts. The acquisition has enhanced our product suite and customer base and provided us cross-selling opportunities to our existing and future customer base.

According to the CRISIL Report, the demand for aesthetics in India is expected to grow at a CAGR of approximately 20.00% over the Fiscal 2021 to Fiscal 2026 period to reach approximately ₹49.20 billion by Fiscal 2026 and is expected to surpass volume growth in demand for two-wheelers, passenger vehicles and consumer durables over that period. We expect the global aesthetics industry to follow a similar trend. According to the CRISIL Report, the aesthetics products industry is expected to benefit from the increasing use by consumers of premium, aesthetically superior and technologically advanced products, which are characterized by relatively higher pricing and higher growth potential. According to the CRISIL Report, use of technologically advanced and higher value aesthetic products in end industries is contributing to increased realizations for aesthetic product manufacturers. Examples of this trend include use of IML/IMD components in passenger vehicles interiors, 3D appliques instead of 2D appliques in passenger vehicles and hybrid analogue-digital dials instead of analogue dials in two-wheelers.

With significant experience in the aesthetics industry and track record of supplying premium products, we believe that we are well positioned to benefit from these growth trends. We have demonstrated the ability to offer premium products through our design capabilities. For instance, we successfully diversified our product portfolio with IMLs/IMDs, 3D appliques, lens mask assemblies and optical plastics in anticipation of, and to benefit from, these trends.

We manufacture our products from modern manufacturing facilities located in Bengaluru and Pune in India, with the facility in Pune acquired as part of the recent acquisition of our Subsidiary. As at March 31, 2021, the annual production capacity of the Bengaluru and Pune facilities was 208.61 million and 29.50 million products, respectively. In Fiscal 2021, our Company and our Subsidiary produced 91.94 million and 15.60 million products, respectively, resulting in capacity utilization rates of 44.07% and 52.88%, respectively, and their revenue from operations during Fiscal 2021 were ₹2,516.16 million and ₹685.26 million, respectively and their revenue from operations during Fiscal 2021 were ₹2,516.16 million and ₹685.26 million, respectively. Our Company incurred capital expenditure in Fiscals 2018 and 2019 for its Bengaluru facility, with advanced equipment and technology systems.

Our Company has a strong focus on new product development. It has a dedicated NPD team and an in-house styling studio with design, development, engineering and technological capabilities, which enables us to co-design new products with customers in the product development process. We also conceptualize new designs at the design studio in our Company's Bengaluru facility. Our products are subject to stringent quality checks and testing in laboratories at our facilities. We have an established supply chain and a well distributed delivery mechanism. Our Company has implemented systems for ERP and our Subsidiary has implemented automation and centralized control through the SCADA system.

We have received various awards and recognitions from our customers, including for excellence in supply, quality, performance, delivery and price competitiveness, which is a testimony to the value we offer our customers. Our Company has received awards from ACMA and recognition from QCFI, an industry body.

K.A. Joseph, our Managing Director and one of our Promoters, has over 34 years of experience in the aesthetics printing business and has been instrumental in the establishment and growth of our business. Sanjay Thapar, our Chief Executive Officer, has over 30 years of experience in the automotive industry and has been associated with our Company since 2015. He has led, and has shaped, our Company's product strategy and international business expansion in recent years. We have a professional management team with extensive experience across various industries and a proven track record of performance. As at March 31, 2021, our Company had 488 permanent employees and our Subsidiary had 100 permanent employees. Our Company also received the "Great Workplace" award in the category of "Small and Mid-Sized Organizations" by Great Place to Work Institute, India in 2020 and 2019. See "History and Certain Corporate Matters—Awards, certifications, accreditations and recognitions received by our Company" on page 147 for further details.

Despite the initial impact of the COVID-19 pandemic that resulted in a slowdown in the automotive and consumer appliance industries, our Company was able to grow its overall business and operations in Fiscal 2021, with its revenue from operations aggregating ₹2,516.16 million, reflecting a year-on-year growth of 16.40%. There has been a second wave of COVID-19 in India which has had a temporary impact on our business and operations, as well as the business and operations of our customers

and suppliers. It is difficult for us to predict the impact that the second wave of COVID-19 pandemic will have on us, our customers or suppliers in Fiscal 2022 and future operating periods and we continue to monitor its impact. We, however, believe that our Company will not experience the same effects on its business, operations and financial performance as a result of the second wave of COVID-19 compared to those that it did during the first wave of COVID-19 in the first quarter of Fiscal 2021. The industries that we cater to may also experience comparatively improved business conditions in Fiscal 2022, according to the CRISIL Report. For further details, see "—*Principal Factors affecting our Financial Condition and Results of Operations*— *Impact of the COVID-19 Pandemic*" on page 138.

See "—Principal Factors affecting our Financial Condition and Results of Operations—Our financial and operational performance" on page 243 for a summary of our Company's financial and operational performance in Fiscals 2021, 2020 and 2019.

Exotech Acquisition and Basis of Preparation of the Proforma Condensed Consolidated Financial Information

Our Company acquired our Subsidiary, Exotech on April 5, 2021. Since the Exotech Acquisition was a material acquisition for our Company, our Proforma Condensed Consolidated Financial Information has been prepared, for illustrative purposes only, by adjusting the Restated Financial Information prepared for the purposes of inclusion in Draft Red Herring Prospectus, in order to illustrate the impact that the Exotech Acquisition would have had on our Company's results of operations for the year ended March 31, 2021 and the financial position as at March 31, 2021 of our Company as at March 31, 2021 had the Exotech Acquisition been completed at an earlier date selected in accordance with the SEBI ICDR Regulations. The Proforma Condensed Consolidated Financial Information comprise the proforma condensed consolidated balance sheet as at March 31, 2021 and the proforma condensed consolidated statement of profit and loss (including other comprehensive income) for the year ended March 31, 2021, read with select explanatory notes thereto and have been prepared in accordance with Ind AS, the Guidance Note and the relevant provisions of the SEBI ICDR Regulations. These were prepared by our management by making proforma adjustments to:

- (a) the restated statement of asset and liabilities of our Company as at March 31, 2021 and the restated statement of profit and loss (including other comprehensive income) of our Company for the year ended March 31, 2021 (which are forming part of this Draft Red Herring Prospectus); and
- (b) the audited statement of asset and liabilities and statement of profit and loss (including other comprehensive income) of Exotech as at and for the year ended March 31, 2021.

The adjustments set forth in our Proforma Condensed Consolidated Financial Information are based upon available information and assumptions that our management believes to be reasonable. Our Proforma Condensed Consolidated Financial Information should be read in conjunction with the "Basis of Preparation of the Proforma Condensed Consolidated Financial Information" appearing in "Proforma Condensed Consolidated Financial Information" included on page 270, including for details in connection with the proforma adjustments.

Our Proforma Condensed Consolidated Financial Information is not a substitute for our past results and may not necessarily be indicative of what our actual results of operations, financial position and cash flows would have been for such period or as at such date, nor are they intended to be indicative of expected results or operations in the future periods or our future financial position. Our Proforma Condensed Consolidated Financial Information does not include all of the information required for financial statements under Ind AS. It does not include any adjustment for liabilities or related costs that may result from the Exotech Acquisition, nor do they reflect any adjustments for potential synergies therefrom. Certain liabilities and related costs may ultimately be recorded for costs associated with the Exotech Acquisition, and there can be no assurance that any synergies will be achieved. Further, our Proforma Condensed Consolidated Financial Information was not prepared in accordance with auditing or other standards and practices generally accepted in other jurisdictions or in connection with an offering registered with the SEC under the U.S. Securities Act, and consequently, does not comply with the presentation of proforma financial information in accordance with those standards and practices. Accordingly, the degree of reliance placed by investors in other jurisdictions on our Proforma Condensed Consolidated Financial Information should be limited.

Also see "History and Certain Corporate Matters—Material acquisitions or divestments of business or undertakings, mergers, amalgamations or revaluation of assets in the last 10 years" and "Risk Factors—35. The Proforma Condensed Consolidated Financial Information included in this DRHP to reflect the impact of the Exotech Acquisition is not indicative of our future financial condition or financial performance." on pages 149 and 43, respectively.

Non-GAAP Measures

We use certain supplemental non-GAAP measures to review and analyse our financial and operating performance from period to period, and to evaluate our business. Although these non-GAAP measures are not a measure of performance calculated in accordance with applicable accounting standards, our Company's management believes that they are useful to an investor in evaluating us because they are widely used measures to evaluate a company's operating and financial performance. Presentation of these non-GAAP financial measures and key performance indicators should not be considered in isolation from, or as a

substitute for, analysis of our historical financial performance, as reported and presented in our Restated Financial Information or the Proforma Condensed Consolidated Financial Information set out in this Draft Red Herring Prospectus.

These non-GAAP financial measures are not defined under Ind AS, are not presented in accordance with Ind AS and have limitations as analytical tools which indicate, among other things, that they do not reflect our cash expenditures or future requirements for capital expenditure or contractual commitments; changes in, or cash requirements for, our working capital needs; and the finance cost, or the cash requirements necessary to service our debt. Although depreciation and amortization are non-cash charges, the assets being depreciated and amortized will often have to be replaced in the future, and these measures do not reflect any cash requirements for such replacements. These non-GAAP financial measures may differ from similar titled information used by other companies, including peer companies, who may calculate such information differently and hence their comparability with those used by us may be limited. Therefore, these non-GAAP financial measures and key performance indicators should not be viewed as substitutes for performance or profitability measures under Ind AS or as indicators of our operating performance, cash flows, liquidity or profitability.

Set out below are definitions of certain key non-GAAP financial measures and key performance indicators such as FCFF, EBIT, EBITDA, EBITDA Margin, PAT Margin, RoE, RoCE, Net Worth, Capital Employed and RoNW presented in this Draft Red Herring Prospectus, along with a brief explanation of their calculation. Certain other non-GAAP financial measures such as NAV are defined in "Definitions and Abbreviations" on page 1.

RoNW and Net Worth

"RoNW" is defined as profit after tax attributable to equity shareholders of our Company divided by Net Worth (total equity) of our Company for the year. "Net Worth" is defined as the aggregate of share capital and other equity. The table below reconciles our Company's profit for the year to RoNW, for the periods indicated.

Particulars	Fiscal 2021	Fiscal 2020	Fiscal 2019
		(₹ million)	
Profit for the year (A)	477.65	412.85	376.01
Share Capital	304.38	304.38	304.38
Other Equity	2,847.78	2,492.12	2,081.19
Net Worth (B)	3,152.16	2,796.50	2,385.57
Return on Net Worth (A/B) (%)	15.15	14.76	15.76
Weights	3	2	1
Weighted Average (%)	15.12	-	-

EBIT, EBITDA and EBITDA margin

"EBIT" is defined as earnings before interest and taxes. "EBITDA" is defined as earnings before interest, taxes, depreciation and amortization. "EBITDA Margin" is defined as our EBITDA during a given period as a percentage of revenue from operations during that period. "PAT Margin" is calculated by dividing our profit for the year by revenue from operations during that period, and is expressed as a percentage. The table below reconciles our Company's profit for the year to EBIT and EBITDA, for the periods indicated, and sets out our Company's EBITDA Margin and PAT Margin, for the periods indicated.

Particulars	Proforma Fiscal	Fiscal 2021	Fiscal 2020	Fiscal 2019
	2021			
		(₹ mi	llion)	
Profit for the year (A)	519.81	477.65	412.85	376.01
Add:				
Finance cost	31.71	7.77	14.90	16.63
Income tax expense	178.15	164.13	130.65	153.59
EBIT (B)	729.67	649.55	558.40	546.23
Add:				
Depreciation and amortization expense	205.72	147.49	127.69	96.96
EBITDA (C)	935.39	797.04	686.09	643.19
Revenue from operations (D)	3,201.42	2,516.16	2,161.73	2,372.52
EBITDA Margin (C/D) (%)	29.22	31.68	31.74	27.11
PAT Margin (A/D) (%)	16.24	18.98	19.10	15.85

FCFF

Free cash flow to the firm ("FCFF") represents the amount of cash flow from operations available for distribution after accounting for depreciation and amortization expense, income tax expense, working capital and investments. The table below sets out the reconciliation of our Company's profit before tax to its FCFF, for the periods indicated.

Particulars	Proforma Fiscal Fiscal 2021		Fiscal 2020	Fiscal 2019*
	2021			
		(₹ mi	llion)	
Profit before tax	697.96	641.78	543.50	529.60
Add:				
Interest expense	31.71	7.77	14.90	16.63
Depreciation and amortisation expense	205.72	147.49	127.69	96.96
Less:				
Tax expense**	(183.66)	(163.49)	(140.55)	(159.06)
Change in working capital	(46.40)	(52.10)	32.99	(79.68)
Net capital expenditure	(69.80)	(125.03)	(211.16)	(477.70)
FCFF	635.53	456.42	367.37	(73.25)

^{*} Our Company incurred capital expenditure of ₹454.62 million in Fiscal 2019 for purchase of property, plant and equipment in connection with the setting of our Company's Bengaluru manufacturing facility.

RoCE

"RoCE" is calculated by dividing our EBIT during a given period by Capital Employed (total assets less current liabilities, cash and cash equivalents, bank balances other than cash and cash equivalents and investments) during that period. The table below sets out the reconciliation of our Company's RoCE to its EBIT, for the periods indicated.

Particulars	Pro-forma Fiscal 2021	Fiscal 2021	Fiscal 2020	Fiscal 2019
	(₹ million)			
EBIT (A)	729.67	649.55	558.40	546.23
Total assets (B)	4,283.70	3,835.44	3,322.55	3,040.49
Less:				
Cash and cash equivalents (B1)	191.14	216.12	107.61	29.01
Bank balances other than cash and cash equivalents (B2)	173.54	159.94	-	-
Investments (B3)	310.87	814.66	695.55	550.39
Current liabilities (B4)	885.06	591.28	407.13	529.62
Capital employed $\{C = B - (B1+B2+B3+B4)\}$	2,723.09	2,053.44	2,112.26	1,931.47
RoCE (A/C) (%)	26.80	31.63	26.44	28.28

RoE

"RoE" is equal to profit for the year divided by the total equity during that period, and is expressed as a percentage. The table below sets out the reconciliation of our Company's RoE to its profit for the year, for the periods indicated.

Particulars	Pro-forma Fiscal 2021	Fiscal 2021	Fiscal 2020	Fiscal 2019
	(₹ million)			
Profit for the year (A)	519.81	477.65	412.85	376.01
Total equity (B)	3,152.16	3,152.16	2,796.50	2,385.57
RoE (A/B) (%)	16.49	15.15	14.76	15.76

Principal Factors affecting our Financial Condition and Results of Operations

Our financial condition and results of operations are affected by numerous factors and uncertainties, including those discussed in the section "*Risk Factors*" beginning on page 24. The following is a discussion of certain factors that have had, and we expect will continue to have, a significant effect on our financial condition and results of operations:

The impact of COVID-19

In response to the outbreak of COVID-19, the governments of many countries, including India, have taken preventive or protective actions, such as prohibiting people from assembling in heavily populated areas, instituting quarantines, issuing advisories and imposing country or state wide lockdowns, including restrictions on travel and temporary closure of business operations, restricting the types of businesses that may continue to operate, 'stay-at-home' orders, and enforcing increased remote working protocols. The resultant disruptions to the supply chain, consumer spending and industrial production in India and the affected countries has precipitated an economic slowdown in those economies which, if prolonged, could cause a global recession. Supply of raw materials from our domestic and international suppliers were also briefly impacted. Such disruptions in operations impacted our Company's and our Subsidiary's business performance. The ongoing impact of the COVID-19 pandemic and resulting government actions on our business and operations, includes, but is not limited to implementation of staggered or altered work shifts and other social distancing efforts at our manufacturing facilities and labour shortages, which

^{**} Tax expenses for the purposes of FCFF has been calculated based on earnings before interest and tax, where tax rate is that of the respective financial year.

could result in decreased productivity and a slowdown in our operations. Other effects include extension on credit terms offered to certain customers and the inability to collect full or partial payments from customers due to deterioration in customer liquidity.

There have been instances of resurgence of the COVID-19 pandemic around the world, which has brought about fresh lockdowns and caused further disruptions to economies. Since April 2021, there was a substantial increase in the number of COVID-19 cases in India, leading to reintroduction of movement restrictions to limit the spread and impact of the COVID-19 pandemic by the governments in various states of India, including those by the states of Karnataka and Maharashtra where we operate. As a result, our business and operations, as well as the business of our customers and suppliers, were temporarily affected for a few days during this period. This may also affect the underlying assumptions and estimates with respect to demand for our products and services in the future or our ability to meet demands of our customers and may increase our costs of production. It is difficult for us to predict the impact that the second wave of COVID-19 pandemic will have on us, our customers or suppliers in Fiscal 2022 and future operating periods and we continue to monitor its impact. We, however, believe that our Company will not experience the same effects on its business, operations and financial performance as a result of the second wave of COVID-19 compared to those that it did during the first wave of COVID-19 in first quarter of Fiscal 2021 and the industries that we cater to may also experience comparatively improved business conditions in Fiscal 2022.

General economic conditions

Our performance and growth will depend to a large extent on the health of the economies in which we operate. While our Company is incorporated in India, our products are sold in, among other regions, India, the rest of Asia, the United States, Europe, Africa, the Middle East and Latin America. We are therefore dependent on domestic, regional and global economic and market conditions. Our business, results of operation and financial condition could be influenced by factors such as inflation, access to capital and borrowing costs, trade policies in terms of tariff and non-tariff barriers, India's trade deficit, fluctuations in global commodity and crude oil prices, fluctuations in India's foreign exchange reserves or currency exchange rates, among others.

Progress of vaccination in some countries, and better-than-expected data on economic recovery from various parts of the world have resulted in the International Monetary Fund ("**IMF**") raising its estimates of world economic growth. IMF's global economic growth estimate for calendar year 2021 is at 5.50% and for 2022, at 4.20%. With recovery in demand, oil prices are expected to rise in 2021. Non-oil commodity prices are also expected to increase, with those of metals projected to show strong appreciation in 2021. Nevertheless, even with anticipated recovery, IMF does not expect output gaps to close until after 2022. Consistent with negative output gaps, it also forecasts subdued inflation during 2021 and 2022 in both, advanced and emerging economies in comparison with their historical averages. In 2021, trade growth is expected to rebound over 8.00 % due to the low base effect, and then moderate to approximately 6.30% in 2022. IMF expects growth in 2021 to be higher for emerging and developing markets. (*Source: CRISIL Report.*)

According to the CRISIL Report, India's GDP growth will rebound to 9.50% in Fiscal 2022 over a low base of Fiscal 2021 supported by government's vaccination drive, focus on infrastructure spends, global economic recovery and rising consumer confidence. CRISIL also expects India's GDP to grow at an average of 6.60% between Fiscal 2023 and Fiscal 2026.

Performance of the automotive and consumer appliance industries

Sales to two-wheeler OEMs and Tier-1 suppliers contributed 58.01%, 61.29% and 69.99%, while sales to passenger vehicle OEMs and Tier-1 suppliers contributed 16.63%, 14.73% and 10.22%, to our Company's revenue from operations in Fiscals 2021, 2020 and 2019, respectively. During those periods, sales to consumer appliance manufacturers contributed 25.00%, 23.61% and 19.64% to our Company's revenue from operations, respectively. As a result, we are affected by the general macro-economic conditions, trends and conditions in the automotive and consumer appliance industries, which tend to be affected directly by changes in general economic conditions and other factors. Some of the general macro-economic factors impacting these industries and which can affect demand for our products and as a result for our business include widespread or prolonged changes in consumer confidence, employment levels, exchange rates, interest rates, inflation rates, fuel prices, financing options, labour relations issues, technological developments, regulatory requirements and trade agreements.

Any disruption that changes the way these industries operate could affect our customers if they are unable to anticipate and act upon these changes. For example, heightened uncertainty and higher unemployment rates on account of the COVID-19 pandemic have driven lower household disposable incomes. These factors and a rise in inflation may result in a reduced consumer demand for passenger automobiles, consumer appliances and other related products that our customers manufacture or assemble, which may adversely affect their production plans. According to the CRISIL Report, the market for two-wheelers, four-wheelers and consumer appliances experienced decreased production volume in India by around 13.00%, 10.00% and 19.00%, respectively, in Fiscal 2021.

According to the CRISIL Report, in Fiscal 2022, a gradual improvement in consumer confidence amid expectations of a faster economic growth will revive vehicle sales. In addition to this, consumer preference for own vehicle for personal mobility supported by lower financing costs and new model launches is likely to support underlying demand for passenger vehicles. Indian two-wheeler and passenger vehicle production is expected to grow at a CAGR of 10.00% to 12.00% between Fiscal 2022 and Fiscal 2026. Indian sales of two-wheeler and passenger vehicles are estimated to grow at a CAGR of 11.00% to 13.00%

and 10.00% to 11.00%, respectively, during this period. Exports of two-wheeler and passenger vehicles are estimated to grow at a CAGR of 9.00% to 10.00% and 11.00% to 13.00%, respectively, during this period. According to the CRISIL Report, the market size of the consumer appliances industry is expected to grow at a CAGR of 12% to 14% during the period between Fiscal 2021 and Fiscal 2026, on a lower base of Fiscal 2021.

In Fiscals 2021, 2020 and 2019, 16.05%, 14.89% and 9.82%, respectively, of our Company's revenue from operations were derived from sales to customers outside India (i.e., rest of the world). Our export sales are dependent upon the policies of the governments of the importing countries and any changes to the policies of these countries relating to the exports from India, or the quality, characteristics and variety of the products exported by us to such countries could impact our revenues from exports. Our business could also be impacted by any regulatory development or change in the GoI's policies on export including export duties and other forms of export restrictions.

Recent trends in the aesthetics industry

Our results of operations are significantly influenced by the trends in the aesthetics industry globally and in India and we expect that the market opportunity will drive the growth of our business in future periods. We believe that with our experience in the aesthetics industry and track record of supplying premium products, we are well positioned to take advantage of certain favourable trends.

The Indian aesthetics products industry generated ₹19.90 billion in revenue in Fiscal 2021, according to the CRISIL Report. According to that report, as the Indian market is currently under penetrated with respect to aesthetic content in the products in comparison to global counterparts across automobiles and consumer durables, the growth of the Indian decorative aesthetics market in value terms is expected to surpass volume growth in demand for two-wheeler, passenger vehicle and consumer durables over the Fiscal 2021 to Fiscal 2026 period. Accordingly, while demand in India from two-wheelers, passenger vehicles and consumer durables is expected to grow at a CAGR of 10.00% to 12.00% each in volume terms over the Fiscal 2021 to Fiscal 2026 period, the demand for aesthetics is expected to grow faster, i.e., at a CAGR of approximately 20.00% over the same period to reach approximately ₹49.20 billion by Fiscal 2026 and we expect the global aesthetics industry to follow a similar trend. The size of decorative aesthetics market for passenger vehicles in countries such as the U.S., the European Union and the U.K, which represented 32.00% of global passenger vehicle sales in 2019, was estimated to be U.S.\$2.70 billion during that period.

The demand for aesthetic products is expected to recover and grow by approximately 17.00% in Fiscal 2022, as the demand and production of two-wheelers, passenger vehicles and consumer durables recover from the impact of the COVID-19 pandemic. Two-wheelers and passenger vehicles will continue to dominate the demand accounting for approximately 45.00% to 47.00% of the decorative aesthetic market each in Fiscal 2026 whereas consumer durables will contribute approximately 8.00% to 9.00% to the overall demand. Demand for decorative aesthetics is expected to grow fastest in passenger vehicles at a CAGR of approximately 25.00%, followed by a CAGR of 19.00% and 16.00% in consumer durables and two-wheelers, respectively.

According to the CRISIL Report, consumers increasingly prefer premium, aesthetically superior and technologically advanced products for two-wheelers, passenger vehicles and consumer durables, driven by rising disposable income and exposure to developed markets. Accordingly, manufacturers of automobiles and consumer durables are focusing on improving the overall aesthetics of their products. This has also led to a growing trend towards the use of superior aesthetics products such as optical plastics and chrome plated parts. Advances in technology is resulting in use of newer and higher value aesthetic products in end industries and consequently increased realizations for aesthetic product manufacturers. According to the CRISIL Report, some of the emerging industry trends include, among others, the use of visually and aesthetically superior 3D appliques instead of 2D appliques in passenger vehicles, use of hybrid analogue-digital dials instead of analogue dials in two-wheelers, use of touch-based navigation systems instead of analogue based navigation systems in passenger vehicles, leading to higher demand for optical plastics, shift from plain moulded components to visually appealing IML/IMDs in passenger vehicles, use of aesthetically superior 3D lux logos/badges instead of chrome-plated logos in two-wheelers and use of capacitive touch overlays instead of traditional overlays in consumer appliances. Another growth trend in the aesthetics products industry, according to the CRISIL Report, is expected to be driven by growing premiumization and rise in adoption of electric vehicles ("EVs") over next five years. According to the CRISIL Report, the rising EV adoption is likely to benefit the decorative aesthetic industry in terms of higher realizations on account of propensity for high value aesthetic product incorporation in EVs compared to internal combustion vehicles.

We have successfully anticipated the shift towards premium aesthetics products and diversified our product portfolio with evolving technology trends. We have demonstrated the ability to differentiate our offerings and believe that we are well positioned to continue to benefit from the increasing trend of premiumization across the automotive and consumer appliances industries. For instance, we successfully anticipated the shift towards premium aesthetics products and diversified our product portfolio. We began offering IML/IMD, 3D appliques, lens mask assemblies and optical plastics to meet the increasing demand from our customers and have been customizing products for our customers based on their needs. We intend to develop and introduce IMEs and internet of things (IOTs) enabled solutions which allow integration of electronic chips and circuit boards within a plastic injection moulded part. We will continue to leverage and build our capabilities to innovate and develop new products, increase the application of our products across industries to proactively address evolving customer preferences.

Our financial and operational performance

Set out below is a summary of our Company's financial and operational performance, for the periods indicated.

Particulars	Proforma Fiscal	Fiscal 2021	Fiscal 2020	Fiscal 2019
	2021			
Revenue from operations (₹ million)	3,201.42	2,516.16	2,161.73	2,372.52
FCFF (₹ million)	635.53	456.42	367.37	(73.25)
EBITDA (₹ million)	935.39	797.04	686.09	643.19
EBITDA Margin (%)	29.22	31.68	31.74	27.11
Profit for the year (" PAT ") (₹ <i>million</i>)	519.81	477.65	412.85	376.01
PAT Margin (%)	16.24	18.98	19.10	15.85
RoE (%)	16.49	15.15	14.76	15.76
RoCE (%)	26.80	31.63	26.44	28.28
Ratio of EBITDA to net cash flow generated from	-	1.38	1.18	1.80
operating activities				
FCFF to EBITDA ratio (%)	67.94	57.26	53.55	(11.39)
FCFF to PAT ratio (%)	122.26	95.55	88.98	(19.48)

See "—Non-GAAP Measures" on page 239 for the definitions and the manner of calculation of FCFF, EBIT, EBITDA, EBITDA Margin, PAT Margin, RoE and RoCE.

Over the years, the growth of the automotive and consumer appliances industries was impacted by factors such as demonetization in Fiscals 2017 and 2018, the banking and credit issues in Fiscals 2018 and 2019, the transition to Bharat Stage VI emission standard for all categories of vehicles in Fiscals 2019 and 2020. While these factors and the performance of the automotive and consumer appliance industries also impacted our Company's growth trajectory, our Company was able to grow its revenue from operations during this period, which growth was attributable to our wide range of products, ability to offer "design-to-delivery" aesthetics solutions, strong innovation and product design and development capabilities, manufacturing capabilities supported by an established supply chain and delivery mechanism, high product quality and our focus on growing our long-standing relationships with key customers. Our Company's financial performance was primarily a result of an increase in revenue from sale of products and services to four-wheeler OEMs and related Tier-1 suppliers and consumer appliance manufacturers, increase in revenue from exports, higher share of business from certain select customers supplying components to four-wheeler OEMs and increase in sale of products such as 3D appliques and dials, overlays, IMLs/IMDs and lens mask assemblies.

Our Company's EBITDA increased by 6.67% to ₹686.09 million in Fiscal 2020 from ₹643.19 million in Fiscal 2019. Our Company's EBITDA Margin was 31.74% in Fiscal 2020 compared to 27.11% in Fiscal 2019. Our Company's RoCE was 26.44% in Fiscal 2020 and 28.28% in Fiscal 2019. Our Company has demonstrated growth that surpassed the average performance on these parameters from other peer companies operating in the Indian aesthetics industry in Fiscal 2020. See "Industry Overview—Summary financial indicators for key aesthetics industry players" on page 238 for details in relation to average financial performance of the aesthetics industry.

According to the CRISIL Report, the domestic production for two-wheelers, passenger vehicles and large consumer durables declined by approximately 13.00%, 10.00% and 19.00%, respectively, in Fiscal 2021 due to the impact of the COVID-19 pandemic. Despite the resultant slowdown in these industries and the temporary effects of COVID-19 on its operations, our Company was able to grow its overall business and operations, with a growth of 16.40% in its revenue from operations to ₹2,516.16 million in Fiscal 2021 from ₹2,161.73 million in Fiscal 2020, a 16.17% growth in EBITDA to ₹797.04 million in Fiscal 2021 from ₹412.85 million in Fiscal 2020 and a 15.70% growth in profit for the year to ₹477.65 million in Fiscal 2021 from ₹412.85 million in Fiscal 2020. Our Company's EBITDA Margin increased marginally to 31.68% in Fiscal 2021 from 31.74% in Fiscal 2020, which was primarily due to a combination of operating efficiency improvements, alternative and cheaper sourcing arrangements and value-added engineering.

As at March 31, 2021, our Company had a strong balance sheet with total equity of ₹3,152.16 million and low leverage levels, with borrowings (current and non-current) of ₹92.07 million, which only comprised working capital facilities. As at March 31, 2021, the aggregate of our Company's cash and cash equivalents of ₹216.12 million, bank balance other than cash and cash equivalents of ₹159.94 million and investments in mutual funds of ₹814.66 million was ₹1,190.72 million. Our Company's cash flows from operating activities were ₹579.38 million, ₹582.67 million and ₹358.27 million in Fiscals 2021, 2020 and 2019, respectively.

Relationship with, and purchasing pattern of, our significant customers

As at March 31, 2021, our Company sold products to around 170 customers in approximately 90 cities across 20 countries, including those with end-use in India, North America, Italy, Russia, Japan, Thailand, South Africa and Poland. As at March 31, 2021, our Subsidiary sold products to more than 70 customers in India including those with end-use in automobile, agricultural machinery and sanitary ware industries. Sales to our Company's top five customers (based on revenue in Fiscal 2021) represented 62.66%, 59.73% and 65.90% of its revenue from operations in Fiscals 2021, 2020 and 2019, respectively, and sales

to our Company's top 10 customers (based on revenue in Fiscal 2021) represented 87.33%, 86.40% and 85.66% of its revenue from operations in Fiscals 2021, 2020 and 2019, respectively. Out of customers accounting for more than 10% of the revenue from operations in Fiscal 2021, sales to our Company's top customer accounted for 21.49%, 23.99% and 33.59% of its revenue from operations in Fiscals 2021, 2020 and 2019, respectively.

Since we are dependent on certain key customers for a significant portion of our sales, the loss of any of such customers or a reduction in demand from such customers, and the customer accounting for more than 10% in particular, for any reason, including due to loss of contracts, delay in fulfilling existing orders, failure to negotiate acceptable terms in negotiations, disputes or a loss of market share or a downturn in such customers' business, if not suitably replaced with another customer, could adversely affect our business and results of operations. The volume and timing of sales to our customers may vary due to variation in demand for our customers' products, their attempts to manage their inventory, design changes, changes in their product mix, manufacturing and growth strategy. Our revenues and profitability may also be adversely affected if there's a reduction in our customers' production volumes or if there is a significant reduction in the volume of our business with such customers, or if our customers prefer our competitors over us, and we may not remain the exclusive aesthetics products and solutions provider for certain of our customers.

We do not have firm commitment or long-term supply agreements with our customers, and instead rely on letters of intent, purchase orders, statements of work and customer schedules to govern the volume, price and other terms of the development program and sales, which may be amended or cancelled prior to finalization. Any failure to meet our customers' expectations could result in the cancellation of orders. Our customers may terminate their arrangements with us for cause or otherwise for, among others, our non-compliance with contractual obligations such as standards for product quality and quantity as well as delivery schedules, and in certain cases have no liability to pay for or reimburse lost profits, unabsorbed overheads, capital investments made by us, product development and engineering costs, facilities and equipment rental and other related costs such as penalties or administrative charges incurred directly or indirectly by us in connection with cancelled orders. In addition, we do not have exclusive contracts with any of our large customers, which entitles them to replace us with another supplier under certain circumstances.

As at March 31, 2021, our Company's relationship with its 10 largest customers in terms of revenue has averaged approximately 15 years. Our long-standing relationships are largely attributable to our collaborative design and product development approach. We also credit our customer loyalty to our ability to offer "design-to-delivery" aesthetics solutions. Our Company's robust account management processes has resulted in an increase in the number of customers with whom it had over ₹100.00 million in yearly annual sales from five in Fiscal 2016 to eight in Fiscal 2021, as a result deepening their relationship with our Company and us becoming an integral part of their supply chain.

We aim to be a market-leader in our product categories and pursue cross-selling opportunities to expand to other product lines and geographic areas. Due to the nature of their products, passenger vehicles and consumer appliances offer more opportunities for integration of aesthetic products such as IML/IMD interior components, instrument clusters, optical plastics for touch based navigation systems, chrome-plated parts and accessories and capacitive touch overlays. In addition to the automotive, consumer durables/appliances, medical devices, farm equipment and sanitary ware industries, which we currently focus on, we also intend to pursue opportunities in other industries such as outdoor equipment and FMCG.

Our recent acquisition and inorganic growth plans

Our Company completed the Exotech Acquisition on April 5, 2021, which has enhanced our product portfolio, increased our manufacturing capabilities and increased our customer base.

According to the CRISIL Report, while chrome-plated parts constituted the second largest product segment within the overall aesthetics market in India in Fiscal 2021, it is expected to be the largest product segment within the overall aesthetics market in India in Fiscal 2026. In addition, the trend of increasing chrome-plated part intensity in a vehicle is likely to continue. As a result, demand for chrome-plated parts from OEMs is likely to grow rapidly in future. According to the CRISIL Report, the demand for chrome-plated parts comprised 23.00% to 25.00% of the total demand in India for decorative aesthetics in Fiscal 2021, which is expected to increase to 26.00% to 28.00% of the total demand in India for decorative aesthetics by Fiscal 2026. We expect to leverage our existing capabilities, product offerings and customer base to capitalize on this market opportunity. We have started offering products that use chrome-plated, printed and painted injection moulded plastic parts, such as wheel covers, radiator grills and door handles, following the acquisition of our Subsidiary. We expect that the combination of decorative printing and injection moulding with plastic chrome-plating capabilities will help us provide diversified aesthetic products to customers. The acquisition has also helped reduce the risk of product substitution for us. For example, we would be able to attract and retain customers that may consider switching 3D lux badges with chrome-plated plastic parts.

Exotech's customers include leading passenger vehicles automotive OEMs and Tier-1 suppliers and customers in the two-wheelers, passenger vehicles, consumer durables/appliances, farm equipment and sanitary ware industries. This provides us the opportunity to cross-sell our Company's existing products as well as our Subsidiary's products across a diversified customer base.

Although we intend to continue to grow organically, we believe that inorganic growth opportunities may act as an enabler for growing our businesses. We intend to continue to evaluate, and selectively pursue, inorganic opportunities where products, resources, capabilities, operations and strategies are complementary and that will diversify our product portfolio, provide us access to a wider customer base, help us expand into new markets and geographies and consolidate our existing capabilities. These opportunities could be by way of strategic alliances, acquisitions, joint ventures, technological collaborations, partner tie-ups and other strategic and business combinations.

Cost of raw materials and employee benefits expense

We use a variety of raw materials to manufacture our aesthetic products. The principal raw materials and components we use include plastics, copper, nickel, aluminium, paints, inks, chemicals, adhesives, plastic polymers such as PVC, metallized polyester, PET, PC in the form of films, sheets and resins. Our Company's total cost of raw materials consumed constituted 39.36%, 39.07% and 39.96% of our Company's revenue from operations in Fiscals 2021, 2020 and 2019, respectively, and 51.85%, 50.60% and 52.53%, respectively, of our Company's total expenses in those periods. Our Subsidiary's total cost of raw materials, including changes in inventories of finished goods and work-in-progress, accounted for 54.56% of the revenue from operations in Fiscal 2021. Purchases from our Company's top 10 suppliers constituted 62.48%, 64.26% and 78.53% of the total cost of raw materials in Fiscals 2021, 2020 and 2019, respectively. Approximately 33.74% of the raw materials that our Company sources are imported from vendors outside India whereas the remaining 66.26% of raw materials and components are procured from Indian vendors. Our Subsidiary purchases raw materials from India.

Volatility in commodity prices can affect our raw material costs. Further, volatility in fuel prices can also affect commodity prices worldwide which may increase our raw material costs. We do not currently have long term contracts or exclusive supply arrangements with any of our suppliers and we purchase the raw materials on spot order basis. Any significant disruptions in the sourcing and/or supply of our raw materials could affect the availability of key materials at reasonable prices.

Employee benefit expenses constituted 14.33%, 15.22% and 13.35% of our revenue from operations in Fiscals 2021, 2020 and 2019, respectively. Our work force is a critical factor in maintaining quality and safety, which strengthen our competitive position. Our employee benefits expenses generally comprise (i) salaries, wages and bonus paid to our employees; (ii) contribution to provident fund; and (iii) employee welfare expenses. Since our workforce requirements are ultimately dependent upon our production volumes, the use of temporary workers allows us the flexibility to expand or reduce our workforce depending upon business volume. We employ a significant number of employees based on short-term contracts to maintain operational flexibility.

Capacity utilization

Capacity utilization is affected by the demand and supply balance, which in turn affects our profit margin. High capacity utilization allows us to optimize costs, resulting in a high profit margin. Our actual production levels and utilization rates may differ from the estimated manufacturing capacities of our facilities. We manufacture our products from manufacturing facilities located in Bengaluru and Pune in India, with the facility in Pune acquired as part of the recent acquisition of our Subsidiary. As at March 31, 2021, the annual production capacity of the Bengaluru and Pune manufacturing facilities was 208.61 million and 29.50 million products, respectively. In Fiscal 2021, our Company and our Subsidiary produced 93.50 million and 13.50 million products, respectively, resulting in capacity utilization rates of 44.07% and 52.88%, respectively, and their revenue from operations during Fiscal 2021 were ₹2,516.16 million and ₹685.26 million, respectively. Our Company incurred capital expenditure in Fiscals 2018 and 2019 for its Bengaluru manufacturing facility, with advanced equipment and technology systems.

Cyclical and seasonal variations

Our sales are also affected by inventory levels and production levels of automotive and consumer appliance manufacturers. We cannot predict when manufacturers will decide to either build or reduce inventory levels or whether new inventory levels will approximate historical inventory levels. This may result in variability in demand for our products and, as a result, our sales and profitability. The automobile industry is also subject to seasonal characteristics. Generally, demand for our products increases during the automotive industry's festive selling season from September until January. Demand for our products generally decreases during the months of May to August each year due to the impact of scheduled customer plant shutdowns and inventory rationalization at OEMs for vacations and changeovers in production lines for new models in December.

Basis of preparation of Restated Financial Information

Transition from Indian GAAP to Ind AS

The Restated Financial Information has been compiled from the audited financial statements of our Company as at and for the years ended March 31, 2021, March 31, 2020, and March 31, 2019. The Restated Financial Information does not reflect the effects of events that occurred subsequent to the respective dates of board meeting on the audited financial statements mentioned above.

Our Company transitioned to the Ind AS with a transition date of April 1, 2019. Our Company's financial statements as at and for the financial year ended March 31, 2021 are the first that we have prepared in accordance with Ind AS. The restated financial statements as at and for the years ended March 31, 2021 and March 31, 2020 have been compiled by our management from the audited financial statements of our Company as at and for the year ended March 31, 2020 prepared in accordance with Ind AS. The proforma restated financial statements as at and for the year ended March 31, 2020 prepared in accordance with Ind AS. The proforma restated financial statements as at and for the year ended March 31, 2019 have been compiled by our management from the audited financial statements of our Company as at and for the year ended March 31, 2019 prepared in accordance with the Indian GAAP and have been prepared by making Ind AS adjustments in accordance with the provisions of SEBI Circular SEBI/HO/CFD/DIL/CIR/P/2016/47 dated March 31, 2016 and the Guidance Note.

For the purposes of transition from the Indian GAAP to Ind AS, our Company has followed the guidance prescribed in Ind AS 101 – First Time adoption of Indian Accounting Standards ("Ind AS 101"), with effect from April 1, 2019 and for the purpose of proforma restated financial statements as at and for the year ended March 31, 2019, our Company has followed the same accounting policy and accounting policy choices (both mandatory exceptions and optional exemptions availed as per Ind AS 101) as were initially adopted on the transition date, i.e., April 1, 2019.

For preparing its Ind AS balance sheet as at April 1, 2019 and in presenting the comparative information for the year ended March 31, 2020, our Company has adjusted amounts reported previously in financial statements prepared in accordance with the Indian GAAP. Note 43 included in Annexure VII to the Restated Financial Information explains the principal adjustments made by our Company in restating its financial statements prepared in accordance with Indian GAAP, and effect of transition from the Indian GAAP to Ind AS on Company's financial position and financial performance and cash flows. In preparing the Ind AS financial statements, our Company has certain optional exemptions and mandatory exceptions. See Note 43 included in Annexure VII to the Restated Financial Information for further details in connection with reconciliation of balance sheet, statement of profit and loss and statement of cash flows between Indian GAAP and Ind AS.

Restatement Adjustments

The Restated Financial Information has been prepared so as to contain information/disclosures and incorporating adjustments set out below in accordance with the SEBI ICDR Regulations:

- (a) adjustments for audit qualification requiring corrective adjustment in the financial statements, if any;
- (b) adjustments for the material amounts in respective years to which they relate, if any;
- (c) adjustments for previous years identified and adjusted in arriving at the profits or losses of the years to which they relate irrespective of the year in which the event triggering the profit or loss occurred, if any;
- (d) adjustments to the profits or losses of the earlier years and of the year in which the change in the accounting policy has taken place is recomputed to reflect what the profits or losses of those years would have been if a uniform accounting policy was followed in each of these years, if any;
- (e) adjustments for reclassification of the corresponding items of income, expenses, assets and liabilities, in order to bring them in line with the groupings as per the audited financial statements of the Company for the year ended March 31, 2019 (proforma) and the requirements of the SEBI ICDR Regulations, if any; and
- (f) the resultant tax impact due to the aforesaid adjustments, if any.

Annexure VI to the Restated Financial Information explains the principal adjustments made by our Company to its audited financial statements for preparation of the Restated Financial Information.

Critical accounting estimates, assumptions and judgments

The preparation of Restated Financial Information in conformity with Ind AS requires management to make judgments, estimates and assumptions that affect the application of accounting policies and the reported amounts of assets, liabilities, income and expenses and disclosure of contingent liabilities at the end of the reporting period. Although these estimates are based upon management's best knowledge of current events and actions, uncertainty about these assumptions and estimates could result in the outcomes requiring a material adjustment to the carrying amounts of assets or liabilities in future periods. Changes in estimates are reflected in the Restated Financial Information in the period in which changes are made and if material, their effects are disclosed in the notes to the Restated Financial Information.

Information about significant areas of estimation or uncertainty and judgments in applying accounting policies that have the most significant effect on the restated financial statements are as follows:

- measurement of useful life and residual values of property, plant and equipment and useful life of intangible assets;
- impairment assessment of non-financial assets and financial assets;
- measurement of defined benefit obligations: key actuarial assumptions;

- judgment required to determine probability of recognition of deferred tax assets: availability of future taxable profit against which tax losses carried forward can be used; and
- judgment required to determine probability of recognition and measurement of provisions and contingencies: key assumptions about the likelihood and magnitude of an outflow of resources.

Judgments, assumptions and estimation uncertainties

There are no judgments, assumptions and estimation uncertainties that have a significant risk of resulting in a material adjustment within the next financial year except as disclosed in the notes set out below included in Annexure V to the Restated Financial Information:

- Notes 2(c) and 2(d) Useful life of property, plant and equipment and intangible assets;
- Note 2(g) *Impairment test of financials assets*;
- Note 2(k) Measurement of defined benefit obligations: key actuarial assumptions;
- Note 2(m) *Lease classification*;
- Note 2(o) Recognition and measurement of provisions and contingencies: key assumptions about the likelihood and magnitude of an outflow of resources.

Current and non-current classification

Our Company presents assets and liabilities in the balance sheet based on current and non-current classification.

An asset is treated as current when it is:

- expected to be realized or intended to be sold or consumed in normal operating cycle;
- held primarily for the purpose of trading;
- expected to be realized within 12 months after the reporting period; or
- cash or cash equivalent unless restricted from being exchanged or used to settle a liability for at least 12 months after the reporting period.

All other assets are classified as non-current.

A liability is treated as current when:

- it is expected to be settled in normal operating cycle;
- it is held primarily for the purpose of trading;
- it is due to be settled within 12 months after the reporting period; or
- there is no unconditional right to defer the settlement of the liability for at least 12 months after the reporting period.

All other liabilities are classified as non-current.

Deferred tax assets and liabilities are classified as non-current assets and non-current liabilities.

The operating cycle is the time between the acquisition of assets for processing and their realization in cash and cash equivalents. Our Company has identified 12 months as its operating cycle.

Fair value measurement

Certain accounting policies and disclosures of our Company require the measurement of fair values, for both financial and non-financial assets and liabilities.

Our Company has an established control framework with respect to the measurement of fair values. The valuation team regularly reviews significant unobservable inputs and valuation adjustments.

Fair values are categorized into different levels in a fair value hierarchy based on the inputs used in the valuation techniques as follows:

- Level 1: quoted prices (unadjusted) in active markets for identical assets or liabilities.

- Level 2: inputs other than quoted prices included in Level 1 that are observable for the asset or liability, either directly (i.e. as prices) or indirectly (i.e. derived from prices).
- Level 3: inputs for the asset or liability that are not based on observable market data (unobservable inputs).

When measuring the fair value of an asset or a liability, our Company uses observable market data as far as possible. If the inputs used to measure the fair value of an asset or a liability fall into different levels of the fair value hierarchy, then the fair value measurement is categorized in its entirety in the same level of the fair value hierarchy as the lowest level input that is significant to the entire measurement.

Our Company recognizes transfers between levels of the fair value hierarchy at the end of the reporting period during which the change has occurred.

Summary of Significant Accounting Policies

The significant accounting policies have been set forth below and are consistently applied by our Company in preparation of the Restated Financial Information. Unless otherwise stated, these policies are consistent with those adopted in the preparation of financial statements for the year ended March 31, 2021.

Revenue Recognition

Sale of products

Revenue is recognized upon transfer of control of promised goods or services to customer in an amount that reflects the consideration our Company expects to receive in exchange for those goods or services. Our Company recognizes revenue to depict the transfer of promised goods or services to customers in an amount that reflects the consideration to which the entity expects to be entitled in exchange for those goods or services.

Revenue is measured at fair value of the consideration received or receivable, after deduction of any trade discounts, volume rebates and any taxes or duties collected on behalf of the government which are levied on sales such as goods and services tax, etc. For certain contracts that permits the customer to return an item, revenue is recognized to the extent that it is probable that a significant reversal in the amount of cumulative revenue recognized will not occur and is reassessed at the end of each reporting period. Revenue from sale of products is recognized at the point in time when control is transferred to customer. Costs that relate directly to a contract and incurred in securing a contract are recognized as an asset and amortized over the contract term as reduction in revenue.

Further, revenue from sale of products is recognized based on a five-step methodology which is set out below.

- Step 1: Identify the contract(s) with a customer
- Step 2: Identify the performance obligation in contract
- Step 3: Determine the transaction price
- Step 4: Allocate the transaction price to the performance obligations in the contract
- Step 5: Recognize revenue when (or as) the entity satisfies a performance obligation

Contracts are subject to modification to account for changes in contract specification and requirements. Our Company reviews modification to contract in conjunction with the original contract, basis which the transaction price could be allocated to a new performance obligation, or transaction price of an existing obligation could undergo a change. In the event transaction price is revised for existing obligation, a cumulative adjustment is accounted for.

Contract balances

Trade receivables

A trade receivable is recognized if the amount of consideration is unconditional (i.e., only the passage of time is required before payment of the consideration is due).

Unbilled revenue/contract assets

Unbilled revenue/contract assets are recognized when there is excess of revenue earned over billings on contracts. Contract assets are classified as unbilled receivables (only act of invoicing is pending) when there is unconditional right to receive cash, and only passage of time is required, as per contractual terms. Unearned or deferred revenue is recognized when there are billings in excess of revenues.

Sale of services

Revenue with respect to sale of services is recognized when the services are rendered and no significant uncertainty exists regarding the collection of consideration.

Export incentives

Government incentives are accrued for based on fulfilment of eligibility criteria for availing the incentives and when there is no uncertainty in receiving the same.

Variable consideration

If the consideration in a contract includes a variable amount, our Company estimates the amount of consideration to which it will be entitled in exchange for transferring the goods to the customer. The variable consideration is estimated at contract inception and constrained until it is highly probable that a significant revenue reversal in the amount of cumulative revenue recognized will not occur when the associated uncertainty with the variable consideration is subsequently resolved.

Other income

Other income comprises interest income on deposits, gains / (losses) on disposal of financial assets and non-financial assets. It is recognized on accrual basis except where the receipt of income is uncertain. Interest income is recognized using the effective interest method. The 'effective interest rate' is the rate that exactly discounts the estimated future cash payments or receipts over the expected life of the financial instrument to:

- the gross carrying amount of the financial asset; or
- the amortized cost of the financial liability.

Dividend income

Dividend income is accounted when the right to receive the dividend is established.

Business Combination

In accordance with Ind AS 103, our Company accounts for the business combinations (other than common control business combinations) using the acquisition method when control is transferred to our Company. The cost of an acquisition is measured as the fair value of the assets given, equity instruments issued, and liabilities incurred or assumed at the date of exchange. The cost of acquisition also includes the fair value of any contingent consideration. Identifiable assets acquired and liabilities and contingent liabilities assumed in a business combination are measured initially at their fair value on the date of acquisition. Transaction costs are expensed as incurred, except to the extent related to the issue of debt or equity securities.

Goodwill:

The excess of the cost of acquisition over our Company's share in the fair value of the acquiree's identifiable assets, liabilities and contingent liabilities is recognized as goodwill. If the excess is negative, it is considered as a bargain purchase gain. Goodwill is tested for impairment on an annual basis and whenever there is an indication that goodwill may be impaired, relying on a number of factors including operating results, business plans and future cash flows.

Other intangible assets:

Intangible assets acquired in a business combination are measured at fair value as at the date of acquisition. Following initial recognition, intangible assets are carried at cost less accumulated amortization and impairment losses, if any. The amortization of an intangible asset with a finite useful life reflects the manner in which the economic benefit is expected to be generated and is included in depreciation and amortization expenses in the statements of profit and loss. The estimated useful life of amortizable intangibles are reviewed and where appropriate are adjusted, annually.

Property, plant and equipment

On transition to Ind AS, our Company has elected to fair value certain items of property, plant and equipment and uses that fair value as its deemed cost at the date of transition, i.e., April 1, 2019. The remaining item of property, plant and equipment are valued in accordance with Ind AS 16 - Property, plant and equipment.

Post transition to Ind AS, property, plant and equipment, excluding freehold land, are carried at cost less accumulated depreciation and impairment losses, if any. The cost of property, plant and equipment comprises its purchase price net of any trade discounts and rebates, any import duties and other taxes (other than those subsequently recoverable from the tax authorities), any directly attributable expenditure on making the asset ready for its intended use, other incidental expenses.

The cost of a self-constructed item of property, plant and equipment comprises the cost of materials, direct labour, and any other costs directly attributable to bringing the item to working condition for its intended use and estimated costs of dismantling and removing them and restoring the site on which it is located.

If significant parts of an item of property, plant and equipment have different useful lives, then they are accounted for as separate items (major components) of property, plant and equipment.

Subsequent expenditure is capitalized only if it is probable that the future economic benefits associated with the expenditure will flow to our Company and such expenditure can be measured reliably.

Depreciation and useful lives

Depreciable amount for assets is the cost of asset less its estimated residual value. Depreciation on property, plant and equipment is calculated on a straight-line basis using the rates arrived at based on the useful lives estimated by the management. Based on the internal technical assessment, the management believes that the useful lives as given below, which are different from those prescribed in Part C of Schedule II of the Companies Act, best represent the period over which management expects to use these assets.

Property, Plant and Equipment	Useful Life
Building	30 years
Plant and machineries	15 years
Electrical Installations	10 years
Furniture and fixtures	10 years
Vehicle	8 years
Office equipment	5 years
Computers	3 years
Servers	3 years

Freehold land is not depreciated. The estimated useful lives, residual values and depreciation method are reviewed at the end of each reporting period, with the effect of any changes in estimate accounted for on a prospective basis.

A property, plant and equipment is eliminated from the financial statements on disposal or when no further benefit is expected from its use and disposal. Assets retired from active use and held for disposal are generally stated at the lower of their net book value and net realizable value. Any gain or losses arising from disposal of property, plant and equipment is recognized in the statement of profit and loss.

Advance paid towards the acquisition of property, plant and equipment outstanding at each balance sheet date classified as capital advances under other non-current assets and the cost of the assets not put to use before such date are disclosed under capital work in progress.

Intangible assets

On transition to Ind AS, our Company has valued intangible assets in accordance with Ind AS 38 - Intangible Assets.

Post transition to Ind AS, intangible assets with finite useful lives that are acquired separately are carried at cost less accumulated amortization and accumulated impairment losses. Intangible assets are amortized over their respective individual estimated useful lives on a straight-line basis, from the date that they are available for use. The estimated useful life of an identifiable intangible asset is based on a number of factors including the effects of obsolescence, demand, competition, and other economic factors (such as the stability of the industry, and known technological advances), and the level of maintenance expenditures required to obtain the expected future cash flows from the asset.

The useful lives of intangible assets that is considered for amortization of intangible assets are as follows:

Intangible Asset	Useful Life
Customer relationship	7 years
Computer software	3 years
Technical know-how	3 years
Non-compete	3 years

An intangible asset is de-recognized on disposal, or when no future economic benefits are expected from use or disposal. Gains or losses arising from de-recognition of an intangible asset, measured as the difference between the net disposal proceeds and the carrying amount of the asset are recognized in statement of profit and loss when the asset is de-recognized.

Impairment of non-financial assets

Intangible assets and property, plant and equipment are evaluated for recoverability whenever events or changes in circumstances indicate that their carrying amounts may not be recoverable. For the purpose of impairment testing, the recoverable amount (i.e., the higher of the fair value less cost to sell and the value in- use) is determined on an individual asset basis unless the asset does not generate cash flows that are largely independent of those from other assets. In such cases, the recoverable amount is determined for the cash generating unit to which the asset belongs.

If such assets are considered to be impaired, the impairment to be recognized in the statement of profit and loss is measured by the amount by which the carrying value of the assets exceeds the estimated recoverable amount of the asset. An impairment loss is reversed in the statement of profit and loss if there has been a change in the estimates used to determine the recoverable amount.

The carrying amount of the asset is increased to its revised recoverable amount, provided that this amount does not exceed the carrying amount that would have been determined (net of any accumulated amortization or depreciation) had no impairment loss been recognized for the asset in prior years.

Inventories

Inventories are valued at the lower of cost and net realizable value. Cost of inventories comprises purchase price, costs of conversion and other costs incurred in bringing the inventories to their present location and condition. In determining the cost, weighted average cost is used. Net realizable value is the estimated selling price in the ordinary course of business, less estimated costs to sell. The comparison of cost and net realizable value is made on an item-by-item basis.

The method of determination of cost is as follows:

- Raw materials and components—on a weighted average basis.
- Stores and spares on a weighted average basis.
- Work-in-progress cost of materials including cost of conversion, where cost of material is determined under weighted average basis.
- Finished goods cost of materials including cost of conversion, where cost of material is determined under weighted average basis.

The net realizable value of work-in-progress is determined with reference to the net realizable value of related finished goods. Raw materials and other supplies held for use in production of inventories are not written down below cost except in cases where material prices have declined, and it is estimated that the cost of the finished products will exceed their net realizable value. Fixed production overheads are allocated on the basis of normal capacity of production facilities. The provision for inventory obsolescence is assessed periodically and is provided as considered necessary.

Cash and cash equivalents

Cash and cash equivalent includes cash on hand, other short-term, highly liquid investments with original maturities of three months or less that are readily convertible to known amounts of cash and which are subject to an insignificant risk of changes in value, and bank overdrafts.

Cash flow statement

Cash flows are reported using the indirect method, whereby net profit before taxes for the period is adjusted for the effects of transactions of a non-cash nature, any deferrals or accruals of past or future operating cash receipts or payments and item of income or expenses associated with investing or financing cash flows. The cash flows from operating, investing and financing activities of our Company are segregated.

Cash dividend to equity holders of our Company

Our Company recognizes a liability to make cash distributions to equity holders when the distribution is authorized, and the distribution is no longer at the discretion of Company. Final dividends on shares are recorded as a liability on the date of approval by the shareholders and interim dividends are recorded as a liability on the date of declaration by our Company's Board of Directors.

Foreign currency transactions and translations

Foreign currency are translated into the functional currency using the exchange rates at the dates of the transactions. Foreign currency denominated monetary assets and liabilities are translated into relevant functional currency at exchange rates in effect at the balance sheet date. Foreign exchange gains and losses resulting from the settlement of such transactions and from the

translation of monetary assets and liabilities denominated in foreign currencies at year end exchange rates are generally recognized in statement of profit and loss. Non-monetary assets and non-monetary liabilities denominated in foreign currency and measured at fair value are translated at the exchange rate prevalent at the date when the fair value was determined. Non-monetary assets and non-monetary liabilities denominated in a foreign currency and measured at historical cost are translated at the exchange rate prevalent at the date of transaction. Translation differences on assets and liabilities carried at fair value are reported as part of the fair value gain or loss and are generally recognized in statement of profit and loss, except exchange differences arising from the translation of the following items which are recognized in OCI:

- equity investments at fair value through OCI
- a financial liability designated as a hedge of the net investment in a foreign operation to the extent that the hedge is
 effective; and
- qualifying cash flow hedges to the extent that the hedges are effective.

Employee benefits

(i) Defined contribution plan

A defined contribution plan is a post-employment benefit plan under which an entity pays specified contributions to a separate entity and has no obligation to pay any further amounts. Our Company makes specified monthly contributions towards employee provident fund to Government administered provident fund scheme which is a defined contribution plan. Our Company's contribution is recognized as an expense in the statement of profit and loss during the period in which the employee renders the related service.

(ii) Defined benefit plan

Our Company's gratuity plan is a defined benefit plan. The present value of gratuity obligation under such defined benefit plans is determined based on actuarial valuations carried out by an independent actuary using the projected unit credit method, which recognizes each period of service as giving rise to additional unit of employee benefit entitlement and measure each unit separately to build up the final obligation. The obligation is measured at the present value of estimated future cash flows. The discount rates used for determining the present value of obligation under defined benefit plans, is based on the market yields on Government securities as at the balance sheet date, having maturity periods approximating to the terms of related obligations.

Actuarial gains or losses are recognized in other comprehensive income. Further, the profit or loss does not include an expected return on plan assets. Instead net interest recognized in profit or loss is calculated by applying the discount rate used to measure the defined benefit obligation to the net defined benefit liability or asset. The actual return on plan assets above or below the discount rate is recognized as part of re-measurement of net defined liability or asset through other comprehensive income.

Re-measurements comprising actuarial gains or losses and return on plan assets (excluding amounts included in net interest on the net defined benefit liability) are not reclassified to profit or loss in subsequent periods.

Our Company's gratuity scheme is administered through a third party trust and the provision for the same is determined on the basis of actuarial valuation carried out by an independent actuary. Provision is made for the shortfall, if any, between the amounts required to be contributed to meet the accrued liability for gratuity as determined by actuarial valuation and the available corpus of the funds.

(iii) Short-term employee benefits

All employee benefits falling due wholly within 12 months of rendering the services are classified as short term employee benefits, which include benefits such as salaries, wages and performance incentives and are recognized as expenses in the period in which the employee renders the related service.

Short term employee benefits are measured on an undiscounted basis and are expensed as the related service is provided. A liability is recognized for the amount expected to be paid e.g. short term performance incentive, if our Company has a present legal or constructive obligation to pay this amount as a result of past services provided by the employee and the amount of obligation can be estimated reliably.

When the benefits of a plan are changed or when a plan is curtailed, the resulting change in benefit that relates to past service ('past service cost' or 'past service gain') or the gain or loss on curtailment is recognized immediately in profit or loss. Our Company recognizes gains and losses on the settlement of a defined benefit plan when the settlement occurs.

(iv) Compensated absences

Compensated absences which are not expected to occur within 12 months after the end of the period in which the employee renders the related services are recognized at an actuarially determined liability at the present value of the defined benefit obligation at the balance sheet date. In respect of compensated absences expected to occur within 12 months after the end of the period in which the employee renders the related services, liability for short-term employee benefits is measured at the undiscounted amount of the benefits expected to be paid in exchange for the related service.

Borrowing Costs

Borrowing costs are interest and other costs (including exchange differences relating to foreign currency borrowings to the extent that they are regarded as an adjustment to interest costs) incurred in connection with the borrowing of funds. Borrowing costs allocated to and utilized for qualifying assets pertaining to the period from commencement of activities directly attributable to the acquisition, construction or production of up to the date of capitalization of such asset are added to the cost of the assets. Qualifying asset is an asset that necessarily takes a substantial period of time to get ready for its intended use. Borrowing cost also includes exchange differences to the extent regarded as an adjustment to the borrowing costs. All other borrowing costs are expensed in the period in which they occur.

Leases

Our Company has applied Ind AS 116 using the retrospective approach, hence, the comparative information has been restated.

Our Company assesses at contract inception whether a contract is, or contains, a lease, that is if the contract conveys the right to control the use of an identified asset for a period of time in exchange for consideration.

Company as a lessee

Our Company accounts for each lease component within the contract as a lease separately from non-lease components of the contract and allocates the consideration in the contract to each lease component on the basis of the relative stand-alone price of the lease component and the aggregate stand-alone price of the non-lease components.

Our Company recognizes a right-of-use ("ROU") asset and a lease liability at the lease commencement date. The ROU asset is initially measured at cost, which comprises the initial amount of the lease liability adjusted for any lease payments made at or before the commencement date, plus any initial direct costs incurred and an estimate of costs to dismantle and remove the underlying asset or to restore the underlying asset or the site on which it is located, less any lease incentives received. The ROU asset is subsequently depreciated using the straight-line method from the commencement date to the end of the lease term.

The lease liability is initially measured at the present value of the lease payments that are not paid at the commencement date, discounted using our Company's incremental borrowing rate. It is re-measured when there is a change in future lease payments arising from a change in an index or rate, if there is a change in our Company's estimate of the amount expected to be payable under a residual value guarantee, or if our Company changes its assessment of whether it will exercise a purchase, extension or termination option.

When the lease liability is re-measured in this way, a corresponding adjustment is made to the carrying amount of the right-of-use asset, or is recorded in profit or loss if the carrying amount of the right-of-use asset has been reduced to zero.

Our Company has elected not to recognize right-of-use assets and lease liabilities for short-term leases that have a lease term of 12 months or less and leases of low-value assets. Our Company recognizes the lease payments associated with these leases as an expense over the lease term.

Our Company applies the short-term lease recognition exemption to all assets that have a lease term of 12 months or less from the commencement date. The lease payments associated with these leases are recognized as an expense on a straight-line basis over the lease term. Further, leases for which the underlying asset is of low value has been recognized immediately in the statement of profit and loss.

Taxation

Income tax expense comprises current and deferred income tax. Income tax expense is recognized in net profit in the statement of profit and loss except to the extent it relates to items recognized directly in equity, in which case it is recognized in other comprehensive income.

Current income tax for current and prior periods is recognized at the amount expected to be paid or recovered from the tax authorities, using the tax rates and tax laws that have been enacted or substantively enacted by the reporting date.

Deferred income tax assets and liabilities are recognized for all temporary differences arising between the tax bases of assets and liabilities and their carrying amounts in the financial statements except for the cases mentioned below. Deferred income

tax assets and liabilities are measured using tax rates and tax laws that have been enacted or substantively enacted by the balance sheet date and are expected to apply to taxable income in the years in which those temporary differences are expected to be recovered or settled. The effect of changes in tax rates on deferred income tax assets and liabilities is recognized as income or expense in the period that includes the enactment or substantive enactment date.

Deferred tax is not recognized for temporary differences arising on the initial recognition of assets and liabilities in a transaction that is not a business combination and that affects neither accounting nor taxable profits nor loss at the time of the transaction.

Deferred tax assets are recognized to the extent that it is probable that future taxable profits will be available against which they can be used. Our Company recognizes a deferred tax asset only to the extent that it has sufficient taxable temporary differences or there is convincing other evidence that sufficient taxable profits will be available against which such deferred tax can be realized. Deferred tax assets, unrecognized or recognized, are reviewed at each reporting date and are recognized/reduced to the extent that it is probable/no longer probable respectively that the related tax benefit will be realized.

Minimum alternative tax ("MAT") paid in accordance with the tax laws, which gives rise to future economic benefits in the form of adjustment of future tax liability, is considered as an asset if there is convincing evidence that our Company will pay normal income tax in future years. Ind AS 12 defines deferred tax to include carry forward of unused tax credits that are carried forward by the entity for a specified period of time. Accordingly, MAT credit entitlement is grouped with deferred tax assets (net) in the balance sheet.

Our Company offsets, the current tax assets and liabilities (on a year on year basis) and deferred tax assets and liabilities, where it has a legally enforceable right and where it intends to settle such assets and liabilities on a net basis.

Provisions and Contingent Liabilities

(i) Provision

Provisions are recognized when our Company has a present obligation (legal or constructive) as a result of a past event, it is probable that an outflow of resources embodying economic benefits will be required to settle the obligation and a reliable estimate can be made of the amount of the obligation. When our Company expects some or all of a provision to be reimbursed, the expense relating to a provision is presented in the statement of profit and loss net of any reimbursement. If the effect of the time value of money is material, provisions are discounted using a current pre-tax rate that reflects, when appropriate, the risks specific to the liability. When discounting is used, the increase in the provision due to the passage of time is recognized as a finance cost. Expected future operating losses are not provided for.

(ii) Onerous contract

Provision for onerous contracts, i.e., contracts where the expected unavoidable cost of meeting the obligations under the contract exceed the economic benefits expected to be received under it, are recognized when it is probable that an outflow of resources embodying economic benefits will be required to settle a present obligation as a result of an obligating event based on a reliable estimate of such obligation.

(iii) Contingent liabilities

A disclosure for contingent liabilities is made where there is a possible obligation or a present obligation that may probably not require an outflow of resources. When there is a possible or a present obligation where the likelihood of outflow of resources is remote, no provision or disclosure is made.

Changes in Accounting Policies in the Last Three Financial Years

The financial statements for the year ended March 31, 2021 are our first financial statements prepared in accordance with Ind AS. Other than as required for the preparation of our Restated Financial Information, there have been no changes in our accounting policies in Fiscals 2019, 2020 and 2021.

Recent Accounting Pronouncements

On March 24, 2021, the Ministry of Company Affairs, Government of India, through a notification, amended Schedule III of the Companies Act, 2013, which are applicable from April 1, 2021. The amendments are extensive and our Company will give effect to them as required by law. Certain key amendments which relate to companies whose financial statements are required to comply with Ind AS are:

Balance Sheet:

 Lease liabilities should be separately disclosed under the head 'financial liabilities', duly distinguished as current or non-current.

- Certain additional disclosures in the statement of changes in equity such as changes in equity share capital due to prior period errors and restated balances at the beginning of the current reporting period.
- Specified format for disclosure of shareholding of promoters.
- Specified format for ageing schedule of trade receivables, trade payables, capital work-in-progress and intangible asset under development.
- If a company has not used funds for the specific purpose for which it was borrowed from banks and financial
 institutions, then disclosure of details of where it has been used.
- Specific disclosure under 'additional regulatory requirement' such as compliance with approved schemes of arrangements, compliance with number of layers of companies, title deeds of immovable property not held in name of company, loans and advances to promoters, directors, key managerial personnel (KMP) and related parties, details of benami property held etc.

Statement of Profit and Loss:

Additional disclosures relating to Corporate Social Responsibility (CSR), undisclosed income and crypto or virtual currency specified under the head 'additional information' in the notes forming part of the Ind AS financial statements.

Segment reporting

Operating segments are reported in a manner consistent with the internal reporting provided to the Chief Operating Decision Maker ("CODM"). Our Company has identified one reportable segment based on the dominant source, nature of risks and return and the internal organization and management structure and for which discrete financial information is available. The CODM monitors the operating results of the entity as a whole for the purpose of making decisions about resource allocation and performance assessment.

Principal Components of Statement of Profit and Loss

Total income

Our total income comprises (i) revenue from operations; and (ii) other income.

Revenue from operations

Our revenue from operations comprises (i) revenue from contract with customers, such as sale of products and services; and (ii) other operating revenues, such as scrap sales and export incentives. Set forth below is a breakdown of our Company's revenue from operations, for the periods indicated.

	Fiscal 2021		Fiscal 2020		Fiscal 2019	
	Amount	Percentage	Amount	Percentage	Amount	Percentage of
		of total		of total		total
	(₹ million)	(%)	(₹ million)	(%)	(₹ million)	(%)
Revenue from contract with customers						
Sale of products	2,477.69	98.47	2,131.47	98.60	2,357.94	99.39
Sale of services	29.46	1.17	22.14	1.02	11.16	0.47
Sub-total	2,507.15	99.64	2,153.61	99.62	2,369.10	99.86
Other operating revenues						
Export incentive benefit	3.82	0.15	3.33	0.15	-	-
Scrap sales	5.19	0.21	4.79	0.22	3.42	0.14
Sub-total	9.01	0.36	8.12	0.37	3.42	0.14
Total	2,516.16	100.00	2,161.73	100.00	2,372.52	100.00

Set forth below is a breakdown of our Company's revenue from sale of products and services, across the customer categories that our Company caters to, for the periods indicated.

	Fiscal 2021		Fiscal	1 2020	Fiscal 2019	
	Amount	Percentage	Amount	Percentage	Amount	Percentage of
		of total		of total		total
	(₹ million)	(%)	(₹ million)	(%)	(₹ million)	(%)
Automotive OEMs and Tier-1 suppliers						
Two-wheelers	1,459.70	58.01	1,324.93	61.29	1,660.48	69.99
Passenger vehicles	418.35	16.63	318.37	14.73	242.55	10.22
Others	9.10	0.36	8.12	0.38	3.42	0.14
Consumer appliance manufacturers	629.10	25.00	510.31	23.61	466.07	19.64
Total	2,516.16	100.00	2,161.73	100.00	2,372.52	100.00

Set forth below is a breakdown of our Company's revenue from operations by geography based on location of customers, for the periods indicated.

	Fiscal 2021		Fiscal 2020		Fiscal 2019	
	Amount	Percentage	Amount	Percentage	Amount	Percentage
		of total		of total		of total
	(₹ million)	(%)	(₹ million)	(%)	(₹ million)	(%)
India	2,112.31	83.95	1,839.90	85.11	2,139.60	90.18
Rest of the world (exports)	403.85	16.05	321.83	14.89	232.92	9.82
Total	2,516.16	100.00	2,161.73	100.00	2,372.52	100.00

Set forth below is a breakdown of our Company's revenue from sale of products, as a percentage of revenue from sale of products, for the periods indicated.

Revenue from sale of products	Fiscal 2021		Fiscal 2020		Fiscal 2019	
	₹2,477.69	9 million	₹2,131.47 million		₹2,357.94 million	
Product	Product	Percentage	Product	Percentage	Product	Percentage
	revenue	of total	revenue	of total	revenue	of total
	(₹ million)	(%)	(₹ million)	(%)	(₹ million)	(%)
Decals and body graphics	885.81	35.75	794.80	37.27	1,166.52	49.47
2D appliques and dials	173.98	7.02	193.33	9.07	182.05	7.72
3D appliques and dials	193.83	7.82	89.10	4.18	-	-
3D lux badges	446.26	18.01	442.28	20.75	568.40	24.10
Domes	71.89	2.90	65.03	3.05	55.84	2.37
Overlays	400.52	16.16	333.44	15.64	293.21	12.43
Aluminium badges	75.38	3.04	71.73	3.36	59.29	2.51
IMLs/IMDs	52.26	2.11	35.96	1.69	0.68	0.03
Lens mask assembly	104.14	4.20	67.26	3.15	5.98	0.25
Nickel badges	73.63	2.97	38.54	1.80	25.97	1.10

Other income

Our other income comprises (i) interest income, on: (a) deposits with bank, (b) income tax refund, and (c) others (e.g., interest on electricity deposit); (ii) dividend income; and (iii) other non-operating income, such as (a) fair value gain on investment measured at fair value through profit or loss ("FVTPL"), (b) gain or loss on sale of current investments measured at FVTPL, (c) net gain on foreign currency transactions, (d) liabilities no longer required, written back, and (e) miscellaneous income.

Expenses

Our expenses comprise (i) cost of materials consumed; (ii) changes in inventory of finished goods and work-in-progress; (iii) employee benefit expense; (iv) finance cost; (v) depreciation and amortization expenses; and (vi) other expenses. Set out below is a breakdown of our total expenses, for the periods indicated.

	Fiscal	2021	Fiscal	1 2020	Fiscal	2019
	Amount	Percentage of revenue from operations	Amount	Percentage of revenue from operations	Amount	Percentage of revenue from operations
	(₹ million)	(%)	(₹ million)	(%)	(₹ million)	(%)
Cost of raw materials consumed	990.29	39.36	844.69	39.07	948.12	39.96
Changes in inventories of finished goods and work-in-progress	(18.49)	(0.73)	(21.07)	(0.97)	3.09	0.13
Employee benefits expense	360.68	14.33	329.05	15.22	316.64	13.35
Finance costs	7.77	0.31	14.90	0.69	16.63	0.70
Depreciation and amortization expense	147.49	5.86	127.69	5.91	96.96	4.09
Other expenses	422.02	16.77	373.97	17.30	423.37	17.84
Total expenses	1,909.76	75.90	1,669.23	77.22	1,804.81	76.07

Cost of materials consumed

Cost of materials consumed primarily includes the cost of raw materials, such as plastics, aluminium, paints, inks, chemicals, adhesives, plastic polymers such as PVC, metallized polyester, PET and PC in the form of films, sheets and resins. Cost of materials consumed constituted 39.36%, 39.07% and 39.96% of our Company's revenue from operations in Fiscals 2021, 2020 and 2019, respectively.

Changes in inventory of finished goods and work-in-progress

Changes in inventories of finished goods and work-in-progress denotes increase/decrease in inventories of finished goods, stores and spares and work-in-progress between opening and closing dates of a reporting period. Changes in inventories of finished goods and work-in-progress constituted (0.73)%, (0.97)% and 0.13% of our Company's revenue from operations in Fiscals 2021, 2020 and 2019, respectively.

Employee benefit expenses

Employee benefit expenses include (i) salaries, wages and bonus paid to our employees; (ii) post- employment benefit plans – gratuity (iii) compensated absences (iv) contribution to provident fund; and (v) employee welfare expenses. Employee benefit expenses constituted 14.33%, 15.22% and 13.35% of our Company's revenue from operations in Fiscals 2021, 2020 and 2019, respectively.

All short term employee benefits are accounted on undiscounted basis and are expensed as the related service is provided. Our contribution to provident fund and employee state insurance scheme is determined based on a fixed percentage of the eligible employees' salary and charged to the statement of profit and loss. We have categorized our provident fund and the employee state insurance scheme as a defined contribution plan since we have no further obligations beyond these contributions. Our liability towards gratuity, comprising defined benefit plans and compensated absences, comprising other long-term benefit plans is accounted for on the basis of an independent actuarial valuation done periodically. Service costs and net interest expense are charged to statement of profit and loss, and actuarial gains/losses (together with return on plan assets which are above or below the discount rate) are charged to the other comprehensive income. Gratuity liability is funded annually by payments to third party trust. Staff welfare expenses include training, staff insurance, canteen services and other welfare expenses, among others.

Finance costs

Finance costs includes interest expense on: (i) borrowings, (ii) bill discounting; (iii) income tax paid; (iv) other financial liability; and (v) lease liabilities. Finance costs constituted 0.31%, 0.69% and 0.70% of our Company's revenue from operations in Fiscals 2021, 2020 and 2019, respectively.

Depreciation and amortization expenses

Depreciation and amortization expenses include (i) depreciation expenses of our property, plant and equipment; (ii) amortization expenses of intangible assets; and (iii) amortization expenses of right of use ("**ROU**") assets. Depreciation and amortization expenses constituted 5.86%, 5.91% and 4.09% of our Company's revenue from operations in Fiscals 2021, 2020 and 2019, respectively.

Other expenses

Other expenses comprise expenses towards: (i) sub-contracting charges; (ii) power and fuel; (iii) repairs and maintenance; (iv) freight charges; (v) rent; (vi) legal and professional fees; (vii) rates and taxes (viii) travel and conveyance; (ix) housekeeping charges; (x) corporate social responsibility expenses; (xi) sales promotion expenses; (xii) insurance; (xiii) printing and stationery; (xiv) bank charges; (xv) communication; (xvi) loss on sale and write off of property, plant and equipment; (xviii) bad debts written-off; (xix) loss allowances on financial assets, net; (xx) provision for doubtful advances and receivables; (xxi) donation; (xxii) net loss on foreign currency transactions; and (xxiii) miscellaneous expenses.

Key components of other expenses are explained below:

- (i) Sub-contracting charges comprise payments made to contractors for supply of products;
- (ii) Power and fuel expenses comprise payments made to landlords/ lessors/ electricity boards towards utility expenses.
- (iii) Freight expenses comprise payments made for outward freight operations, i.e., transporting our finished products from our manufacturing facilities to our customers;
- (iv) Legal and professional expenses comprise payments made to auditors, lawyers and other professional services; and
- (v) Repairs and maintenance of plant and machinery comprise payments for common area maintenance charges, annual maintenance charges for equipment and general repair and maintenance.

Tax expenses

Our tax expenses represents the tax payable on the current period's taxable income based on the applicable income tax rate adjusted by income tax payable for earlier years and deferred tax charges or credit (reflecting the tax effects of timing differences

between accounting income and taxable income for the period). Tax expenses constituted 6.52%, 6.04% and 6.47% of our Company's revenue from operations in Fiscals 2021, 2020 and 2019, respectively.

The deferred tax charge or credit and the corresponding deferred tax liabilities or assets are recognized using the tax rates that have been enacted or substantively enacted by the balance sheet date and are expected to apply to taxable income in the years in which those temporary differences are expected to be recovered or settled. Deferred tax liabilities are generally recognized for all taxable temporary differences. Deferred tax assets are generally recognized for all deductible temporary differences to the extent that it is probable that taxable profits will be available against the deductible temporary differences that can be utilized. Deferred tax is reviewed at each balance sheet date and written down or written up to reflect the amount that is reasonably certain, as the case may be, to be realized.

Results of operations based on our Company's Restated Financial Information

Set forth below is certain select financial information based on our Company's Restated Financial Information for Fiscal 2021, 2020 and 2019, the components of which are also expressed as a percentage of our Company's total income, for the periods indicated.

	Fiscal 2021		Fiscal 2020		Fiscal 2019	
	Amount	% of total income	Amount	% of total income	Amount	% of total income
	(₹ million)	(%)	(₹ million)	(%)	(₹ million)	(%)
Income						
Revenue from operations	2,516.16	98.61	2,161.73	97.70	2,372.52	98.54
Revenue from contract with customers						
- Sale of products	2,477.69	97.11	2,131.47	96.32	2,357.94	97.94
- Sale of services	29.46	1.15	22.14	1.00	11.16	0.46
Other operating revenues						
- Export incentive benefit	3.82	0.15	3.33	0.15	-	-
- Scrap sales	5.19	0.21	4.79	0.22	3.42	0.14
Other income	35.38	1.39	51.00	2.30	35.11	1.46
Total income	2,551.54	100.00	2,212.73	100.00	2,407.63	100.00
Expenses	,		Í		,	
Cost of raw materials consumed	990.29	38.81	844.69	38.17	948.12	39.38
Changes in inventories of finished goods	(18.49)	(0.72)	(21.07)	(0.95)	3.09	0.13
and work-in-progress	` ′	` /	` ′	` ′		
Employee benefits expense	360.68	14.14	329.05	14.87	316.64	13.15
Finance costs	7.77	0.30	14.90	0.67	16.63	0.69
Depreciation and amortization expense	147.49	5.78	127.69	5.77	96.96	4.03
Other expenses	422.02	16.54	373.97	16.90	423.37	17.58
Total expenses	1,909.76	74.85	1,669.23	75.44	1,804.81	74.96
Profit before exceptional items and tax	641.78	25.15	543.50	24.56	602.82	25.04
Exceptional items	-	-	-	-	73.22	3.04
Profit before tax	641.78	25.15	543.50	24.56	529.60	22.00
Tax expense						
Current tax	191.01	7.49	111.81	5.05	119.35	4.96
Deferred tax charge/(credit)	(26.88)	(1.05)	18.84	0.85	34.24	1.42
Total tax expense	164.13	6.43	130.65	5.90	153.59	6.38
Profit for the year	477.65	18.72	412.85	18.66	376.01	15.62
Other comprehensive (expense)/						
income						
Items that will not be classified						
subsequently to profit or loss						
- Re-measurements of defined benefit plans	(0.30)	(0.01)	(2.57)	(0.12)	(4.73)	(0.20)
- Income tax effect	0.07	0.00	0.65	0.03	1.38	0.06
Other comprehensive expense for the	(0.23)	(0.01)	(1.92)	(0.09)	(3.35)	(0.14)
year, net of tax						
Total comprehensive income for the	477.42	18.71	410.93	18.57	372.66	15.48
year						

Fiscal 2021 compared to Fiscal 2020

Income

Total income

Our Company's total income increased by 15.31% to ₹2,551.54 million in Fiscal 2021 from ₹2,212.73 million in Fiscal 2020 primarily as a result of an increase in our Company's revenue from operations.

Revenue from operations

Our Company's revenue from operations increased by 16.40% to ₹2,516.16 million in Fiscal 2021 from ₹2,161.73 million in Fiscal 2020, which was primarily due to an increase in sale of its products by 16.24% to ₹2,477.69 million in Fiscal 2021 from ₹2,131.47 million in Fiscal 2020 and an increase in sale of its services by 33.06% to ₹29.46 million in Fiscal 2021 from ₹22.14 million in Fiscal 2020, generated through contracts with the relevant customers and after adjusting for discount provided to the relevant customers.

The overall increase in our Company's revenues from sale of its products and services was primarily a result of a combination of factors such as (a) a 31.40% increase in revenue from sale of products and services to four-wheeler OEMs and related Tier-1 suppliers and a 23.28% in revenue from sale of products and services to consumer appliance companies compared to a 10.17% increase in revenue from sale of products and services to two-wheeler OEMs and related Tier-1 suppliers; (b) higher share of business from existing large customers and certain select customers supplying components to four-wheeler OEMs; (c) increase in sale of products such as 3D appliques and dials, overlays, IMLs/IMDs and lens mask assemblies; and (d) an increase of 25.49% in revenue from sales to customers outside India (i.e., rest of the world) compared to an increase of 14.81% in revenue from sales within India.

Our Company's other operating revenues increased by 10.96% to ₹9.01 million in Fiscal 2021 from ₹8.12 million in Fiscal 2020 which was attributable to 8.35% increase in sale of scrap to ₹5.19 million in Fiscal 2021 from ₹4.79 million in Fiscal 2020 and a marginal increase in export incentives.

Other income

Our Company's other income accounted for 1.39% of our Company's total income in Fiscal 2021, compared to 2.30% in Fiscal 2020. Our Company's other income decreased by 30.63% to ₹35.38 million in Fiscal 2021 from ₹51.00 million in Fiscal 2020, primarily due to no income received from dividends on investments and no net gain on foreign currency transactions compared to the previous year, which decreases were partially offset by an increase in the interest income from deposits with banks and gain on sale of investments (measured at FVTPL) and fair value gain on investment measured at FVTPL. This is primarily due to foreign exchange gain in previous year and foreign exchange loss in the current year.

Expenses

Total expenses

Our Company's total expenses increased by 14.41% to ₹1,909.76 million in Fiscal 2021 from ₹1,669.23 million in Fiscal 2020, primarily as a result of an increase in the cost of raw materials consumed, employee benefits expense, depreciation and amortization expense and other expenses. This increase was commensurate with the growth in our Company's business. Our Company's total expenses accounted for 75.90% of our Company's revenue from operations in Fiscal 2021, compared to 77.22% in Fiscal 2020.

Cost of materials consumed

Our Company's cost of materials consumed increased by 17.24% to ₹990.29 million in Fiscal 2021 from ₹844.69 million in Fiscal 2020 in proportion with the growth in our Company's business during this period and primarily due to an increase in our Company's requirement for raw materials in order to meet orders for our Company's products. Our Company's cost of materials consumed accounted for (i) 39.36% of our Company's revenue from operations in Fiscal 2021, compared to 39.07% in Fiscal 2020, and (ii) 51.85% of our Company's total expenses in Fiscal 2021, compared to 50.60% in Fiscal 2020.

Change in inventories of finished goods

Our Company's opening stock of: (i) finished goods was ₹85.79 million as at March 31, 2021, while it was ₹103.07 million as at March 31, 2020; (ii) stores and spares was ₹7.03 million as at March 31, 2021, while it was ₹3.54 million as at March 31, 2020; and (iii) work-in-progress was ₹48.69 million as at March 31, 2021, while it was ₹13.83 million as at March 31, 2020.

Our Company's closing stock of: (i) finished goods was ₹101.96 million as at March 31, 2021, while it was ₹85.79 million as at March 31, 2020; (ii) stores and spares was ₹6.28 million as at March 31, 2021, while it was ₹7.03 million as at March 31, 2020; (iii) work-in-progress was ₹51.76 million as at March 31, 2021, while it was ₹48.69 million as at March 31, 2020.

The 12.24% decrease in changes in inventories to ₹(18.49) million in Fiscal 2021 from ₹(21.07) million in Fiscal 2020 was primarily a result of higher inventories of work-in-progress and finished goods in proportion with the growth in our Company's business and to avoid any probable irregularity in supply due to the COVID-19 lockdown.

Employee benefits expense

Our Company's employee benefits expense increased by 9.61% to ₹360.68 million in Fiscal 2021 from ₹329.05 million in Fiscal 2020, primarily as a result of an increase of 12.76% in the salary, wages and bonus to ₹300.91 million in Fiscal 2021

from ₹266.86 million in Fiscal 2020 which increase was primarily attributable to an increase in number of employees from 482 as at March 31, 2020 to 488 as at March 31, 2021 and ex-gratia payments to employees.

The increase in our Company's employee benefits expense was less consistent with the growth in our Company's business, and as a result, our Company's employees benefits expenses decreased to (i) 14.33% of our Company's revenue from operations in Fiscal 2021, compared to 5.22% in Fiscal 2020, and (ii) 18.89% of our Company's total expense in Fiscal 2021, compared to 19.71% in Fiscal 2020.

Finance costs

Our Company's finance costs decreased by 47.85% to ₹7.77 million in Fiscal 2021 from ₹14.90 million in Fiscal 2020 primarily as a result of repayment of working capital loan during Fiscal 2020 and other financial liability which was partially offset by an interest on income tax paid.

Depreciation and amortization expenses

Depreciation and amortization expenses increased by 15.51% to ₹147.49 million in Fiscal 2021 from ₹127.69 million in Fiscal 2020 due to an increase in the assets that qualified for depreciation and a marginal increase in amortization of intangible assets during this period.

Our Company's depreciation and amortization expenses accounted for (i) 5.86% of our Company's revenue from operations in Fiscal 2021, compared to 5.91% in Fiscal 2020, and (ii) 7.72% of our Company's total expense in Fiscal 2021, compared to 7.65% in Fiscal 2020.

Other expenses

Our Company's other expenses increased by 12.85% to ₹422.02 million in Fiscal 2021 from ₹373.97 million in Fiscal 2020. Our Company's other expenses accounted for (i) 16.77% of our Company's revenue from operations in Fiscal 2021, compared to 17.30% in Fiscal 2020, and (ii) 22.10% of our Company's total expenses in Fiscal 2021, compared to 22.40% in Fiscal 2020.

The increase in our Company's other expenses was primarily attributable to: (a) an increase in (i) sub-contracting charges by 20.90% to ₹163.00 million in Fiscal 2021 from ₹134.82 million in Fiscal 2020; (ii) freight and courier expenses by 29.19% to ₹38.33 million in Fiscal 2021 from ₹29.67 million in Fiscal 2020; and (iii) the rent expenses by 20.49% to ₹2.47 million in Fiscal 2021 from ₹2.05 million in Fiscal 2020, which were in proportion with the growth in our Company's business, and (b) an increase in: (i) loss on sale and write off of property, plant and equipment by 680.30% to ₹10.30 million in Fiscal 2021 from ₹1.32 million in Fiscal 2020; and (ii) rates and taxes by 34.61% to ₹7.74 million in Fiscal 2021 from ₹5.75 million in Fiscal 2020, which increases were partially offset by a decrease in (a) power and fuel by 8.76% to ₹51.77 million in Fiscal 2021 from ₹56.74 million in Fiscal 2020 and (b) loss allowances on financial assets by 196.13% to ₹(3.95) million in Fiscal 2021 from ₹4.13 million in Fiscal 2020.

Profit before tax

As a result of the foregoing factors, our Company's profit before tax increased by 18.08% to ₹641.78 million in Fiscal 2021 from ₹543.50 million in Fiscal 2020 which, as a percentage of total income, increased to a profit of 25.15% in Fiscal 2021 from 24.56% in Fiscal 2020.

Taxation

Our Company's total tax expense increased by 25.63% to ₹164.13 million in Fiscal 2021 from ₹130.65 million in Fiscal 2020. The increase in income tax expense was a result of an increase in current tax by 70.83% to ₹191.01 million in Fiscal 2021 from ₹111.81 million in Fiscal 2020 which was offset by deferred tax credit of ₹26.88 million in Fiscal 2021 from a deferred tax charge of ₹18.84 million in Fiscal 2020. The effective tax rate for our Company was 25.17% in each of Fiscals 2021 and 2020.

Profit for the year

As a result of the foregoing factors, our Company's profit for the year increased by 15.70% to ₹477.65 million in Fiscal 2021 from ₹412.85 million in Fiscal 2020.

Fiscal 2020 compared to Fiscal 2019

Income

Total income

Our Company's total income reduced by 8.10% to ₹2,212.73 million in Fiscal 2020 from ₹2,407.63 million in Fiscal 2019 primarily as a result of a decrease in our Company's revenue from operations.

Revenue from operations

Our Company's revenue from operations decreased by 8.88% to ₹2,161.73 million in Fiscal 2020 from ₹2,372.52 million in Fiscal 2019, which was primarily due to a decrease in sale of our Company's products by 9.60% to ₹2,131.47 million in Fiscal 2020 from ₹2,357.94 million in Fiscal 2019, which was partially offset by an increase in sale of our Company's services by 98.39% to ₹22.14 million in Fiscal 2020 from ₹11.16 million in Fiscal 2019, generated through contracts with the relevant customers and after adjusting for discount provided to the relevant customers.

The decrease in our Company's revenues from sale of our Company's products was primarily a result of a combination of factors such as: (a) a general slowdown in the automotive and consumer appliance industries due to the effect of banking and credit crises and inventory adjustment on account of migration to BS-VI emission standards between Fiscals 2018 and 2020, which was particularly reflected in reduced sale of products by two-wheeler OEMs and related Tier-1 suppliers (according to the CRISIL Report, domestic sales of two-wheelers and passenger vehicles reduced by approximately 18.00% and 15.00%, respectively, in Fiscal 2020 compared to the previous year) and a consequent reduction in sales of decals and body graphics and 3D lux badges; and (b) towards the end of Fiscal 2020, an effective shutdown of large segments of the global economy due to the impact of COVID-19 pandemic, which included the industries in which our Company's customers operate and the effects of the COVID-19 pandemic which resulted in brief disruption in the supply of raw materials from our Company's domestic and international suppliers and temporary closure of our Company's Bengaluru manufacturing facility resulting in delays in the delivery of certain orders towards the end of Fiscal 2020.

The increase in our Company's revenues from sale of our Company's services was primarily a result of our Company's increased focus on providing design services and collaboration with customers for product design, development, engineering and manufacturing.

Our Company's other operating revenues increased by 137.42% to ₹8.12 million in Fiscal 2020 from ₹3.42 million in Fiscal 2019, which was attributable to 40.06% to ₹4.79 million in Fiscal 2020 from ₹3.42 million in Fiscal 2019 which was due to sale of scrap and commencement of receipt of export incentives of ₹3.33 million in Fiscal 2020.

Other income

Our Company's other income accounted for 2.30% of our Company's total income in Fiscal 2020, compared to 1.46% in Fiscal 2019. Our Company's other income increased by 45.26% to ₹51.00 million in Fiscal 2020 from ₹35.11 million in Fiscal 2019, primarily due to an increase in income we received from dividends on investments, net gain on foreign currency transactions and miscellaneous income.

Expenses

Total expenses

Our Company's total expenses decreased by 7.51% to ₹1,669.23 million in Fiscal 2020 from ₹1,804.81 million in Fiscal 2019, primarily as a result of a decrease in the cost of raw materials consumed, finance costs, other expenses and a credit of changes in inventories of finished goods and work-in-progress. This decrease was commensurate with the contraction in our Company's business. Our Company's total expenses accounted for 77.22% of our Company's revenue from operations in Fiscal 2020, compared to 76.07% in Fiscal 2019.

Cost of materials consumed

Our Company's cost of materials consumed decreased by 10.91% to ₹844.69 million in Fiscal 2020 from ₹948.12 million in Fiscal 2019 primarily due to reduction our Company's sales commensurate with the reduced demand for our Company's products during this period and consequent decrease in its raw material requirements.

Our Company's cost of materials consumed accounted for (i) 39.07% of our Company's revenue from operations in Fiscal 2020, compared to 39.96% in Fiscal 2019, and (ii) 50.60% of our Company's total expense in Fiscal 2020, compared to 52.53% in Fiscal 2019.

Change in inventories of finished goods

Our Company's opening stock of (i) finished goods was ₹103.07 million as at March 31, 2020, while it was ₹84.19 million as at March 31, 2019; (ii) stores and spares was ₹3.54 million as at March 31, 2020, while it was ₹2.34 million as at March 31, 2019; (iii) work-in-progress was ₹13.83 million as at March 31, 2020, while it was ₹37.00 million as at March 31, 2019.

Our Company's closing stock of (i) finished goods was ₹85.79 million as at March 31, 2020, while it was ₹103.07 million as at March 31, 2019; (ii) stores and spares was ₹7.03 million as at March 31, 2020, while it was ₹3.54 million as at March 31, 2019; (iii) work-in-progress was ₹48.69 million as at March 31, 2020, while it was ₹13.83 million as at March 31, 2019.

The decrease in changes in inventories to ₹(21.07) million in Fiscal 2020 from ₹3.09 million in Fiscal 2019 was primarily a result of higher inventories of work-in-progress goods and stores and spares in proportion with the contraction in our Company's business during this period.

Employee benefits expense

Our Company's employee benefit expense increased by 3.92% to ₹329.05 million in Fiscal 2020 from ₹316.64 million in Fiscal 2019, primarily as a result of an increase in the salary, wages and bonus and contribution to provident fund due to an increase in number of employees and annual increments paid to employees. Our Company's employee benefits expense accounted for (i) 15.22% of our Company's revenue from operations in Fiscal 2020, compared to 13.35% in Fiscal 2019, and (ii) 19.71% of our Company's total expense in Fiscal 2020, compared to 17.54% in Fiscal 2019.

Finance costs

Our Company's finance costs decreased by 10.40% to ₹14.90 million in Fiscal 2020 from ₹16.63 million in Fiscal 2019 primarily as a result of a decrease in interest expense on bill discounting and other financial liability, which was partially offset by an increase in interest expense on borrowings.

Depreciation and amortization expenses

Depreciation and amortization expenses increased by 31.69% to ₹127.69 million in Fiscal 2020 from ₹96.96 million in Fiscal 2019 due to an increase in the assets that qualified for depreciation and amortization of intangible assets during this period.

Our Company's depreciation and amortization expenses accounted for (i) 5.91% of our Company's revenue from operations in Fiscal 2020, compared to 4.09% in Fiscal 2019, and (ii) 7.65% of our Company's total expense in Fiscal 2020, compared to 5.37% in Fiscal 2019.

Other expenses

Our Company's other expenses decreased by 11.67% to ₹373.97 million in Fiscal 2020 from ₹423.37 million in Fiscal 2019. Our Company's other expenses accounted for (i) 17.30% of our Company's revenue from operations in Fiscal 2020 compared to 17.84% in Fiscal 2019, and (ii) 22.40% of our Company's total expenses in Fiscal 2020, compared to 23.46% in Fiscal 2019.

The decrease in our Company's other expenses was primarily attributable to a decrease in sales promotion expenses by 88.97% to ₹8.12 million in Fiscal 2020 from ₹73.65 million in Fiscal 2019. The sales promotion expenses in Fiscal 2019 were primarily under an agreement to pay sales commission to an agent and decrease in rent expenses by 48.21% to ₹2.05 million in Fiscal 2020 from ₹4.47 million in Fiscal 2019. This was partially offset by an increase in freight and courier charges by 23.42% to ₹29.67 million in Fiscal 2020 from ₹24.04 million in Fiscal 2019 and increase in loss allowances on financial assets to ₹4.13 million in Fiscal 2020 from ₹0.42 million in Fiscal 2019.

Profit before exception items and tax

As a result of the foregoing factors, our Company's profit before exceptional items and tax decreased by 9.84% to ₹543.50 million in Fiscal 2020 from ₹602.82 million in Fiscal 2019, which as a percentage of total income decreased to a profit of 24.56% in Fiscal 2020 from 25.04% in Fiscal 2019.

Exceptional Item

In Fiscal 2019, our Company relocated its production and other facilities to its existing Bengaluru facility due to which our Company incurred significant plant relocation expenses to the extent of ₹73.22 million during that period, which expenses related to contracts with employees, raw material cost, salaries to employees, repairs and maintenance of machinery, power charges and transportation expenses, among other things, and which constituted 3.04% of our Company's revenue from operations in Fiscals 2019. These expenses are non-recurring in nature and significant in size and were therefore presented as an exceptional items in our Company's financial statements.

Taxation

Our Company's total tax expense decreased by 14.94% to ₹130.65 million in Fiscal 2020 from ₹153.59 million in Fiscal 2019. The decrease in income tax expense was a result of a decrease in current tax by 6.32% to ₹111.81 million in Fiscal 2020 from ₹119.35 million in Fiscal 2019 and decrease in deferred tax charge by 44.98% to ₹18.84 million in Fiscal 2020 from ₹34.24 million in Fiscal 2019. The effective tax rate for our Company was 25.17% in Fiscals 2020 and 29.12% in Fiscal 2019.

Profit for the year

As a result of the foregoing factors, our Company's profit for the year increased by 9.80% to ₹412.85 million in Fiscal 2020 from ₹376.01 million in Fiscal 2019.

Results of Operations based on our Proforma Condensed Consolidated Financial Information

The following table sets forth select financial data from our condensed consolidated statement of proforma profit and loss for the year ended March 31, 2021:

Particulars	S.J.S. Enterprises Limited Standalone	Exotech Plastics Private Limited Standalone	Proforma Adjustments	Proforma Consolidated
		(₹ mill	lion)	
	(A)	(B)	(C)	(D=A+B+C)
Income				
Revenue from operations	2,516.16	685.26	-	3,201.42
Other income	35.38	64.15	-	99.53
Total income	2,551.54	749.41	-	3,300.95
Expenses				
Cost of raw materials consumed	990.29	383.26	-	1,373.55
Changes in inventories of finished goods and work-in-	(18.49)	(9.35)	-	(27.84)
progress				
Employee benefits expense	360.68	82.21	-	442.89
Finance costs	7.77	23.94	-	31.71
Depreciation and amortization expense	147.49	48.33	9.90	205.72
Other expenses	422.02	154.94	-	576.96
Total expenses	1,909.76	683.33	9.90	2,602.99
Profit before tax	641.78	66.08	(9.90)	697.96
Tax expenses				
Current tax	191.01	13.81	-	204.82
Deferred tax (credit)/charge	(26.88)	0.21	-	(26.67)
Income tax expense	164.13	14.02	-	178.15
Profit for the year	477.65	52.06	(9.90)	519.81

Financial condition, liquidity and capital resources

Historically, our Company's primary liquidity requirements have been to finance our working capital needs for our operations and capital expenditures. Our Company has met these requirements through cash flows from operations and borrowings. Cash in the form of cash on hand, cheques on hand, current accounts and foreign currency accounts at banks and other balances held with banks as short term deposits together represent our Company's cash and cash equivalents.

As at March 31, 2021, our Company had ₹216.12 million in cash and cash equivalents and ₹159.94 million as bank balances other than cash and cash equivalents. Our Company also held liquid funds, through its investments in mutual funds in order to maximize the return on investments in mutual funds. Such investments in mutual funds were ₹814.66 million, ₹695.55 million and ₹550.39 million in Fiscals 2021, 2020 and 2019, respectively. The cash surplus available to our Company and its credit facilities were able to meet all its additional working capital and capital expenditure requirements in Fiscals 2021, 2020 and 2019. We financed the Exotech Acquisition primarily through sale of a portion of our investments in mutual funds.

We believe that we have sufficient liquidity for our present requirements and anticipated requirements for capital expenditure and working capital for 12 months following the date of this Draft Red Herring Prospectus.

Cash flows based on our Company's Restated Financial Information

The table below sets forth our Company's cash flows for the periods indicated:

Particulars	Fiscal 2021 Fiscal 2020		Fiscal 2019	
	(₹ million)			
Net cash flows generated from operating activities	579.38	582.67	358.27	
Net cash flows used in investing activities	(374.49)	(324.10)	(443.87)	
Net cash flows (used in)/ from financing activities	(95.93)	(181.46)	89.04	
Net increase in cash and cash equivalents	108.96	77.11	3.44	
Effects of exchange gain on cash and cash equivalents	(0.45)	1.49	-	
Cash and cash equivalents at the beginning of the year	107.61	29.01	25.57	
Cash and cash equivalents at the end of the year	216.12	107.61	29.01	

Cash flows from operating activities

Fiscal 2021

Net cash flow generated from operating activities in Fiscal 2021 was ₹579.38 million, while profit before tax was ₹641.78 million. The difference was attributable to depreciation and amortization expenses of ₹147.49 million, loss on sale and write

off of property, plant and equipment of ₹10.30 million, provision for doubtful receivables of ₹7.84 million, interest expense of ₹7.77 million and bad debts written off of ₹1.58 million. These were partially offset by gain on sale of investments (measured at FVTPL) of ₹18.08 million, changes in fair value of financial assets of ₹9.43 million, interest income of ₹7.05 million, reversal of loss allowance on financial assets of ₹3.95 million, unrealised foreign exchange gain (net) of ₹0.49 million and liability no longer required (written back) of ₹0.28 million. Further there were also working capital adjustments/ changes in operating assets and liabilities for provisions of ₹3.34 million, trade payables of ₹39.77, financial liabilities of ₹101.22 million, other non-financial liabilities of ₹16.69 million, loans of ₹1.83 million and financial assets of ₹1.41 million. These were offset by adjustment for changes in trade receivables of ₹144.75 million, inventories of ₹54.72 million and non-financial assets of ₹16.89 million. There was also income tax paid (net of refunds) of ₹145.98 million.

Fiscal 2020

Net cash flow generated from operating activities in Fiscal 2020 was ₹582.67 million, while profit before tax was ₹543.50 million. The difference was attributable to depreciation and amortization expenses of ₹127.69 million, interest expense of ₹14.90 million, loss allowances on financial assets (net) of ₹4.13 million, bad debt written off of ₹1.49 million and loss on sale and write off of property, plant and equipment of ₹1.32 million. These were partially offset by dividend income of ₹30.05 million, unrealized foreign exchange gain (net) of ₹8.16 million, liability no longer required (written back) of ₹3.27 million, gain on sale of investments (measured at FVTPL) of ₹0.79 million, changes in fair value of financial assets of ₹0.75 million and interest income of ₹0.64 million. Further there were also working capital adjustments/ changes in operating assets and liabilities for trade payables of ₹111.11 million and trade receivables of ₹8.47 million. These were offset by adjustment for changes in inventories of ₹30.49 million, non-financial assets of ₹23.93 million, provisions of ₹1.23 million, other non-financial liabilities of ₹4.15 million, financial liabilities of ₹23.09 million, financial assets of ₹1.99 million and loans of ₹1.71 million. There was also income tax paid (net of refunds) of ₹99.69 million.

Fiscal 2019

Net cash flow generated from operating activities in Fiscal 2019 was ₹358.27 million, while profit before tax was ₹529.60 million. The difference was attributable to depreciation and amortization expenses of ₹96.96 million, interest expense of ₹16.63 million, loss on sale and write off of property, plant and equipment of ₹2.83 million, bad debt written off of ₹2.49 million, unrealized foreign exchange loss (net) of ₹1.10 million, loss on sale of investments (measured at FVTPL) of ₹0.70 million and loss allowances on financial assets (net) of ₹0.42 million. These were partially offset by dividend income of ₹24.42 million, liability no longer required (written back) of ₹2.09 million, interest income of ₹0.20 million and changes in fair value of financial assets of ₹0.08 million. Further there were also working capital adjustments/ changes in operating assets and liabilities for trade receivables of ₹22.99 million, other non-financial liabilities of ₹4.82 million, loans of ₹1.21 million and non-financial assets of ₹0.08 million. These were offset by adjustment for changes in trade payables of ₹104.02 million, financial liabilities of ₹0.56 million, provisions of ₹2.22 million, and inventories of ₹1.98 million. There was also income tax paid (net of refunds) of ₹185.99 million.

Cash flows from investing activities

Fiscal 2021

Net cash flow used in investing activities in Fiscal 2021 was ₹374.49 million, which reflected investment in mutual funds of ₹1,735.53 million, investment in term deposits of ₹224.56 million, purchase of property, plant and equipment and intangible assets of ₹99.65 million, payment for acquisition of business of ₹25.00 million and purchase of right to use asset of ₹2.39 million. These were partially offset by proceeds from sale of mutual funds of ₹1,643.91 million, maturity of term deposits of ₹64.62 million, interest received on deposits of ₹2.10 million and proceeds from sale of property, plant and equipment of ₹2.01 million.

Fiscal 2020

Net cash flow used in investing activities in Fiscal 2020 was ₹324.10 million, which reflected investment in mutual funds of ₹692.79 million, purchase of property, plant and equipment and intangible assets of ₹166.90 million, and payment for acquisition of business of ₹50.00 million. These were partially offset by proceeds from sale of mutual funds of ₹579.22 million, interest received on deposits of ₹0.63 million, refund on capital advances for right to use asset of ₹5.70 million and proceeds from sale of property, plant and equipment of ₹0.04 million.

Fiscal 2019

Net cash flow used in investing activities in Fiscal 2019 was ₹443.87 million, which reflected purchase of property, plant and equipment and intangible assets of ₹441.39 million, purchase of right to use asset of ₹13.23 million, investment in mutual fund of ₹377.37 million and payment for acquisition of business of ₹25.00 million. These were partially offset by proceeds from sale of mutual funds of ₹410.59 million, proceeds from sale of property, plant and equipment of ₹1.92 million, maturity of term deposits of ₹0.43 million and interest received on deposits of ₹0.18 million.

Cash flows from financing activities

Fiscal 2021

Net cash used in financing activities in Fiscal 2021 was ₹95.93 million, which reflected payment of dividend of ₹121.76 million and interest paid of ₹4.54 million. These were offset by proceeds of short-term borrowings (net) of ₹30.37 million.

Fiscal 2020

Net cash used in financing activities in Fiscal 2020 was ₹181.46 million, which reflected repayment of short-term borrowings (net) of ₹171.19 million and interest paid of ₹10.27 million.

Fiscal 2019

Net cash generated from financing activities in Fiscal 2019 was ₹89.04 million, which reflected proceeds of short-term borrowings (net) of ₹77.19 million and issue of equity shares of ₹21.90 million. These were offset by interest paid of ₹10.05 million.

Financial indebtedness

As at April 30, 2021, our outstanding borrowings aggregated to ₹115.09 million, including secured loans of ₹43.26 million (including working capital loan, bill discounting facilities and cash credit facilities) and unsecured loans of ₹71.83 million (including fund-based and non-fund based working capital loan). The table below sets forth details of our outstanding borrowings of our Company and our Subsidiary, as at April 30, 2021.

Category of Borrowing	Outstanding Amount*			
	$\mathbf{Company}^{\infty}$	Company [∞] Subsidiary**		
		(₹ million)		
Secured				
Working capital loan, bill discounting facilities and cash credit facilities $^{\infty}$	Nil	43.26	43.26	
Unsecured				
Fund-based working capital loan	71.83	-	71.83	
Total	71.83	43.26	115.09	

^{*} As certified by Ramanand & Associates, Chartered Accountants, pursuant to a certificate dated July 27, 2021.

For further details, see "Financial Indebtedness" on page 233. Also see "Risk Factors—34. Our financing arrangements contain restrictive covenants. Our inability to meet our obligations under our debt financing arrangements could adversely affect our business and financial condition" on page 42.

Net Debt to Equity Ratio

Our policy is to maintain stable and strong capital base with a focus on total equity so as to maintain investor, creditor and market confidence and to sustain future development and growth of our business. We monitor our capital and leverage levels using the Net Debt to Equity ratio. "Net Debt" is defined as aggregate of non-current borrowings and current maturities of long term-borrowings less cash and cash equivalents and total equity includes issued capital and all other equity reserves. The table below sets out the calculation of our Net Debt and Net Debt to Equity ratio as at the dates indicated below.

Particulars	As at March 31,					
	Proforma 2021	Proforma 2021 2021 2020				
		(₹ mi	llion)			
Current borrowings	127.84	92.07	61.70	232.89		
Non-current borrowings	3.16	1	-	-		
Less: Cash and cash equivalent	(191.14)	(216.12)	(107.61)	(29.01)		
Less: Bank balance other than cash and cash equivalents	(173.54)	(159.94)	-	-		
Less: Investments	(310.87)	(814.66)	(695.55)	(550.39)		
Adjusted net debt	(544.55)	(1,098.65)	(741.46)	(346.51)		
Total equity	3,152.16	3,152.16	2,796.50	2,385.57		
Net Debt to Equity Ratio	-	-	-			

^{**} Includes bank guarantee (sanctioned amount ₹0.50 million, outstanding amount ₹0.50 million) issued to our Subsidiary by Axis Bank Limited in favour of the Regional Officer, Maharashtra Pollution Control Board against any non-compliance of consent condition/ directions or damages etc. caused to the environment by reason of any breach of provision of Air (Prevention and Control of Pollution) Act, 1981, Water (Prevention and Control of Pollution) Act, 1974, Environment (Protection) Act, 1986 and the relevant notices, letters, instructions etc. issued by the Maharashtra Pollution Control Board. This bank guarantee is valid up to February 28, 2022.

After April 30, 2021, our Company has availed a working capital loan on June 30, 2021 with a sanctioned amount of ₹100.00 million from Kotak Mahindra Bank Limited.

Credit ratings

The cost and availability of capital is dependent, among other factors, on our short-term and long-term credit ratings. Ratings reflect a rating agency's opinion of our financial strength, operating performance, strategic position, and our ability to meet our obligations. Our line of credit is currently rated by ICRA Limited as "[ICRA]A+ (Stable)". In addition, our financial strength and composite condition is currently rated by Dun & Bradstreet Information Services India Private Limited as "5A1".

Off-balance sheet arrangements

Except as disclosed in the Restated Financial Information included in this Draft Red Herring Prospectus, there are no off-balance sheet arrangements that have or are reasonably likely to have a current or future effect on our financial condition, revenues or expenses, results of operations, liquidity, capital expenditures or capital resources that we believe are material to investors. We do not enter into derivative instruments or other relationships with other entities that would have been established for the purpose of facilitating off-balance sheet arrangements.

Contractual obligations and commercial commitments

The table below sets forth our Company's contractual obligations as at March 31, 2021 as per the Restated Financial Information. These obligations primarily relate to our contractual maturities of significant financial liabilities such as borrowings, lease liabilities, trade payables and other financial liabilities. The amounts are on a gross basis and undiscounted contractual cash flow includes contractual interest payment and excludes netting arrangements.

Description of contract		Contractual cash flows					
	Carrying Amount						
		(₹ million)					
Borrowings	92.07	92.07	92.07	-	-		
Lease liabilities	0.12	0.49	0.04	0.03	0.42		
Trade payables	252.86	252.86	252.86	-	-		
Other financial liabilities	169.81	169.81	169.81	-	-		

Contingent liabilities

According to our Company's Restated Financial Information, as at March 31, 2021, our Company's contingent liabilities that have not been provided for are as set out in the table below.

Particulars	As at March 31, 2021
	(₹ million)
Guarantee deposits with banks	0.10
Claim towards freehold land	20.40*

^{*} Our Company had purchased a freehold land located at survey no. 5/11 (old survey no. 5/1), Thalaghattapura Village, Uttarahalli Hobli, Bangalore South Taluk in the year 2001, measuring 37 guntas and consisting of Schedule A (measuring 19 guntas) and Schedule B (measuring 17 guntas). On transition to Ind AS, our Company elected to fair value the freehold land at deemed cost of ₹278.10 million. Our Company and our Promoter, K.A. Joseph, are involved in a legal dispute with a legal heir of the erstwhile owner of the freehold land for separate possession of 1/7 share of Schedule A of the freehold land. The amount of ₹20.40 million was been arrived at by calculating 1/7 share of fair value of Schedule A of the freehold land. As our Company is contesting this claim, outflows and other consequential payments, if any, arising out of this claim would depend on the outcome of the dispute. For details of the ongoing litigation pertaining to this land, see "Outstanding Litigation and Material Developments—Litigation by our Company" and "Outstanding Litigation and Material Developments—Litigation against K.A. Joseph" on pages 279 and 280, respectively.

Capital expenditure

Our Company's historical capital expenditures were primarily for the setting of our Company's new Bengaluru manufacturing facility and the purchase of relevant equipment and software systems. We expect our future capital expenditures to be for the purchase and maintenance of our equipment and systems. In Fiscals 2021, 2020 and 2019, our Company's capital expenditures comprising of payments for purchase of property, plant and equipment and intangible assets (capital work-in-progress and capital advances) were \$102.04 million, \$161.20 million and \$454.62 million, respectively.

Related party transactions

We enter into limited transactions with certain related parties. Our Company's related party transactions have historically been related to the payment of professional fee and compensation to Directors and Key Management Personnel. For further details, see Note 37 included in Annexure VII to the Restated Financial Information on page 220.

Quantitative and qualitative disclosures about market risk

We are exposed to commodity risk, credit risk, liquidity risk and foreign exchange risk in the normal course of our business. Our Board has overall responsibility for the establishment and oversight of our Company's risk management framework. Our

Company's risk management policies are established to identify and analyse the risks faced, to set appropriate risk limits and controls and to monitor risks and adherence to limits. Risk management policies and systems are reviewed regularly to reflect changes in market conditions and our activities.

Commodity risk

Inflationary factors such as increases in the costs of commodities and raw materials used in our operations may adversely affect our operating results. Raw material pricing can be volatile due to a number of factors beyond our control, volatility in fuel prices, and there are uncertainties inherent in estimating such variables, regardless of the methodologies and assumptions that we may use. Our inability to pass fluctuations in raw material prices on to our customers and/or any gap in time to revise prices to pass on increased costs could adversely affect our business, financial condition and results of operations. Based on our analysis of the periods presented, we believe that inflation has not had a material effect on our operating results as inflationary increases in raw material and employee costs have generally been offset through increases in price of our products and services. For further details, see "Risk Factors—14. Pricing pressure from customers may affect our gross margin, profitability and ability to increase our prices" and "Risk Factors—15. Any increase or volatility in the price of raw materials could adversely affect our profit margins." on page 34.

Credit risk

Credit risk arises from cash held with banks and financial institutions, as well as credit exposure to clients, including outstanding accounts receivables. The maximum exposure to credit risk is equal to the carrying value of the financial assets. Our Company assesses the credit quality of the counterparties, taking into account our financial position, past experience and other factors. As at March 31, 2021, our Company's outstanding trade receivables were ₹597.30 million. Our Company limits our exposure to credit risk from trade receivables by establishing a maximum credit period. Our Company establishes an allowance for credit loss that represents our estimate of expected losses in respect of trade and other receivables based on past and the recent collection trend. We also provide advances to our suppliers and ₹32.00 million of such advances provided by our Company remained outstanding as at March 31, 2021. For further details, see "Risk Factors—11. We are exposed to counterparty credit risk and any delay in, or non-receipt of, payments may adversely affect our cash flows and results of operations" on page 32.

Liquidity risk

Our management monitors rolling forecast of our Company's liquidity position and cash and cash equivalents on the basis of expected cash flows. In addition, our Company's liquidity management policy involves projecting cash flows and considering the level of liquid assets necessary to meet these, monitoring balance sheet liquidity ratios against internal and external regulatory requirements and maintaining debt financing plans.

Market risk

Market risk is the risk that changes in market prices, such as foreign exchange rates, interest rates and equity prices will affect our Company's income or the value of its holdings of financial instruments. Market risk is attributable to all market risk sensitive financial instruments including foreign currency receivables and payables and long term debt. The objective of market risk management is to manage and control market risk exposures within acceptable parameters, while optimizing the return.

Currency risk

Our Company is exposed to currency risk to the extent that there is a mismatch between the currencies in which sales, purchases and borrowings are denominated and the respective functional currency of our Company. We have not entered into any hedging arrangements to help mitigate the effects of fluctuations in exchange rates to the extent we are unable to match any foreign exchange expenses with earnings. Our management monitors the movement in foreign currency and our Company's exposure in each of the foreign currency. For further details, see "Risk Factors—24. We are exposed to risks relating to fluctuations in foreign currency exchange rates" on page 39.

Interest rate risk

Interest rate risk is the risk that the fair value or future cash flows of a financial instrument will fluctuate because of changes in market interest rates. As our Company does not have any floating interest rate borrowings or deposits, it is not exposed to interest rate risk.

Other qualitative factors

Dependence on a few customers

See "Risk Factors—2. Loss of any of our key customers or significant reduction in production and sales of, or demand for our products from, our significant customers may materially and adversely affect our business and financial performance" and "Risk Factors—3. We depend significantly on customers in the automotive industry and consumer appliance industry and a decline in their performance, in India or globally, could adversely affect our business and profitability" on page 26.

Unusual or infrequent events of transactions

Except as described in this Draft Red Herring Prospectus, there have been no other events or transactions that, to our knowledge, may be described as "unusual" or "infrequent".

Known trends or uncertainties

Our business has been affected and we expect will continue to be affected by the trends identified above in the heading titled "Principal Factors Affecting Our Financial Condition and Results of Operations" on page 240 and the uncertainties described in the section titled "Risk Factors" beginning on page 24. To our knowledge, except as described or anticipated in this Draft Red Herring Prospectus, there are no known factors which we expect will have a material adverse impact on our revenues or income from continuing operations.

Future relationship between cost and income

Other than as described in this Draft Red Herring Prospectus, including disclosure regarding the impact of COVID-19 on our operations, to the knowledge of our management, there are no known factors that might affect the future relationship between costs and revenues.

New products or business segments

Other than as described in "Our Business—Our Business Strategy" on page 36, there are no new products or business segments in which we operate.

Seasonality of business

Our business is subject to seasonal variations due to the seasonal nature of automotive sales and production. See "Risk Factors—19. The cyclical and seasonal nature of automotive sales and production could adversely affect our business." on page 119.

Significant economic changes

Our Company has evaluated the possible effects that may result from the COVID-19 pandemic on the carrying amounts of our assets and liabilities and its internal financial controls. Our Company has considered internal and external sources of information as at the date of approval of the Restated Financial Information in determining the possible impact, if any, of the resurgence of the COVID-19 pandemic on the carrying amounts of its trade receivables, inventories, financial and non-financial assets. Our Company has been prudent in applying judgments and making estimates. Based on its evaluation, our Company does not expect any material impact on the Restated Financial Information; however, the eventual outcome of impact of COVID-19 pandemic may be different from those estimated on the date of its approval as the COVID-19 situation evolves in India and globally. Our Company will continue to closely monitor any material changes to future economic conditions.

Other than as described above and under the headings titled "Our Business—Impact of the COVID-19 pandemic", "— Principal Factors Affecting Our Financial Condition and Results of Operations—The impact of COVID-19" and "Risk Factors—1. The coronavirus disease (COVID-19) and the measures taken by the government to curb its spread could materially and adversely affect our business, financial condition and results of operations. The extent to which the COVID-19 pandemic will impact our business, operations and financial performance is uncertain and cannot be predicted." on pages 138, 240 and 24, respectively, to the knowledge of our management, there are no other significant economic changes that materially affect or are likely to affect income from continuing operations.

Qualifications by the Statutory Auditors which have not been given effect to in the Restated Financial Information

There are no qualifications by the Statutory Auditors which have not been given effect to in the Restated Financial Information. For details in relation to statements or comments included in the Companies (Auditor's Report) Order, 2016 which do not require any adjustments in the Restated Financial Information, please refer to "Restated Financial Information—Annexure VI-Part A: Restatement adjustment to audited financial statement—Non-adjusting items" on page 196.

Significant developments after March 31, 2021

Exotech Acquisition: See "—Exotech Acquisition and Basis of Preparation of the Proforma Condensed Consolidated Financial Information", "History and Certain Corporate Matters—Material acquisitions or divestments of business or undertakings, mergers, amalgamations or revaluation of assets in the last 10 years" and Risk Factors—10. We may be unable to successfully integrate and manage Exotech or other strategic alliances or acquisitions that we may undertake in the future, which may expose us to business and financial risk" on pages 240, 156 and 31, respectively.

Impact of COVID-19 pandemic on our business and operations: See "—Significant Economic Changes" on page 317.

Payment of Dividend: On April 9, 2021, our Company paid a total dividend of ₹50.22 million on the then outstanding 30,437,904 Equity Shares, representing a total dividend of ₹1.65 per Equity Share and a rate of dividend of 16.5%. For further details, see "Dividend Policy" on page 173.

Working Capital Loan: Our Company has availed a working capital loan on June 30, 2021 with a sanctioned amount of ₹100.00 million from Kotak Mahindra Bank Limited.

Except as stated above and in this Draft Red Herring Prospectus, to our knowledge, no circumstances have arisen since the date of the Restated Financial Information as disclosed in this Draft Red Herring Prospectus which materially and adversely affect or are likely to affect our operations or profitability, or the value of our assets or our ability to pay our material liabilities within the next 12 months.

SECTION VI: PROFORMA CONDENSED CONSOLIDATED FINANCIAL INFORMATION

(The remainder of this page is intentionally left blank)

BSR&Co.LLP

Chartered Accountants

Embassy Golf Links Business Park, Pebble Beach, B Block, 3rd Floor, Off Intermediate Ring Road, Bangaluru-560 071 India Telephone: + 91 80 4682 3000 Fax: + 91 80 4682 3999

INDEPENDENT AUDITOR'S ASSURANCE REPORT ON THE COMPILATION OF PROFORMA CONDENSED CONSOLIDATED FINANCIAL INFORMATION INCLUDED IN THE DRAFT RED HERRING PROSPECTUS

The Board of Directors

S.J.S. Enterprises Limited

(formerly known as S.J.S. Enterprises Private Limited)
Sy. Nos 28/P 16 Agra Village and
Sy. Nos 85/P6 BM Kaval Village
Kengeri Hobli
Bengaluru 560082
Karnataka, India

19 July 2021

Dear Sirs,

Report on the compilation of Proforma Condensed Consolidated Financial Information included in the Draft Red Herring Prospectus prepared by S.J.S. Enterprises Limited

1. We have completed our assurance engagement to report on the compilation of the proforma condensed consolidated financial information of S.J.S. Enterprises Limited (formerly known as S.J.S. Enterprises Private Limited) (the "Company") prepared by the management of the Company (the "Management"). The proforma condensed consolidated financial information consists of the proforma condensed consolidated balance sheet as at 31 March 2021, the proforma condensed consolidated statement of profit and loss (including other comprehensive income) for the year ended 31 March 2021 and select explanatory notes (collectively "Proforma Condensed Consolidated Financial Information"), as set out in the Draft Red Herring Prospectus prepared by the Company (the "DRHP") in connection with its proposed initial public offer of its equity shares ("IPO"). The applicable criteria on the basis of which the Management has compiled the Proforma Condensed Consolidated Financial Information are specified in clause (11)(I)(B)(iii) of Part A of Schedule VI Securities and Exchange Board of India (Issue of Capital and Disclosure Requirements) Regulations, 2018, as amended (the "ICDR Regulations") issued by Securities and Exchange Board of India (the "SEBI") and described in note 2 of the Proforma Condensed Consolidated Financial Information. Because of its nature, the Proforma Condensed Consolidated Financial Information does not represent the Company's actual financial position and financial performance.

BSR & Co. LLP

2. The Proforma Condensed Consolidated Financial Information has been compiled by the Management to illustrate the impact of the acquisition of Exotech Plastics Private Limited ("EPPL") set out in note 2 of the Proforma Condensed Consolidated Financial Information on the Company's financial position as at 31 March 2021 and the Company's financial performance for the year ended 31 March 2021 as if the acquisition had taken place as at and for the year ended 31 March 2021. As part of this process, information about the Company's financial position, financial performance has been extracted by the Management from the Company's restated financial statements as at and for the year ended 31 March 2021. Information about EPPL has been extracted and compiled by the Company from the audited financial statements of EPPL as at and for the year ended 31 March 2021 prepared in accordance with the accounting principles generally accepted in India, including the Indian Accounting Standards ("Ind AS") specified under Section 133 of the Companies Act 2013, as amended (the "Act").

Management's Responsibility for the Proforma Condensed Consolidated Financial Information

3. Management is responsible for compiling the Proforma Condensed Consolidated Financial Information on the basis as set out in note 2 to the Proforma Condensed Consolidated Financial Information which has been approved by the board of directors of the Company (the "Board") on 19 July 2021. This responsibility includes the responsibility for designing, implementing and maintaining internal control relevant for compiling the Proforma Condensed Consolidated Financial Information on the basis as set out in note 2 to the Proforma Condensed Consolidated Financial Information that is free from material misstatement, whether due to fraud or error. The Management is also responsible for identifying and ensuring that the Company complies with the laws and regulations applicable to its activities, including compliance with the provisions of the laws and regulations for the compilation of Proforma Condensed Consolidated Financial Information.

Auditor's Responsibilities

- 4. Our responsibility is to express an opinion, as required by ICDR Regulations, about whether the Proforma Condensed Consolidated Financial Information has been compiled, in all material respects, by the Management on the basis as set out in note 2 to the Proforma Condensed Consolidated Financial Information..
- 5. We conducted our engagement in accordance with Standard on Assurance Engagements (SAE) 3420, Assurance Engagements to Report on the Compilation of Pro Forma Financial Information Included in a Prospectus, issued by the Institute of Chartered Accountants of India ("ICAI"). This Standard requires that the Auditor comply with ethical requirements and plan and perform procedures to obtain reasonable assurance about whether the Management has compiled, in all material respects, the Proforma Condensed Consolidated Financial Information on the basis set out in note 2 thereto.
- 6. For purposes of this engagement, we are not responsible for updating or reissuing any reports or opinions on any historical financial information used in compiling the Proforma Condensed Consolidated Financial Information, nor have we, in the course of this engagement, performed an audit or review of the financial information used in compiling the Proforma Condensed Consolidated Financial Information.

BSR & Co. LLP

- 7. Our work has not been carried out in accordance with the auditing or other standards and practices generally accepted in other jurisdictions and accordingly should not be relied upon as if it had been carried out in accordance with those standards and practices. Our work was performed solely to assist you in meeting your responsibilities in relation to your compliance with the ICDR Regulations in connection with the proposed IPO.
- 8. The purpose of the Proforma Condensed Consolidated Financial Information included in the DRHP is solely to illustrate the impact of the above mentioned acquisition of EPPL on unadjusted restated financial information of the Company as if the acquisition of EPPL had occurred at an earlier date selected for purposes of the illustration. Accordingly, we do not provide any assurance that the actual outcome of the above mentioned acquisition as at and for the year ended 31 March 2021 would have been as presented.
- 9. A reasonable assurance engagement is to report on whether the Proforma Condensed Consolidated Financial Information has been compiled, in all material respects, on the basis of the applicable criteria involves performing procedures to assess whether the applicable criteria used by the Management in the compilation of the Proforma Condensed Consolidated Financial Information provide a reasonable basis for presenting the significant effects directly attributable to the above mentioned acquisition, and to obtain sufficient appropriate evidence about whether:
 - The related proforma adjustments give appropriate effect to those criteria; and
 - The Proforma Condensed Consolidated Financial Information reflects the proper application of those adjustments to the unadjusted financial information.
- 10. The procedures selected depend on the Auditor's judgment, having regard to the Auditor's understanding of the nature of the Company, the event or transaction in respect of which the Proforma Condensed Consolidated Financial Information has been compiled, and other relevant engagement circumstances.
- 11. This report should not in any way be construed as re-issuance or re-dating of any of the previous audit reports issued by us on the financial statements of the Company or EPPL, as the case may be referred in paragraph 2 above. We have no responsibility to update our report for events and circumstances occurring after the date of this report.
- 12. The engagement also involves evaluating the overall presentation of the Proforma Condensed Consolidated Financial Information.
- 13. We believe that the evidence we have obtained is sufficient and appropriate to provide a basis for our opinion.

Opinion

14. In our opinion, the Proforma Condensed Consolidated Financial Information has been compiled, in all material respects, on the basis set out in note 2 of the Proforma Condensed Consolidated Financial Information.

BSR & Co. LLP

Restriction of use

15. Our report is intended solely for use of the Board for inclusion in the DRHP to be filed with SEBI in connection with the proposed IPO. Our report should not be used, referred to, or distributed for any other purpose except with our prior consent in writing. The Proforma Condensed Consolidated Financial Information is not a complete set of financial statements of the Company prepared in accordance with the Ind AS prescribed under Section 133 of the Act, as applicable and is not intended to give a true and fair view of the financial position of the Company as at 31 March, 2021, and of its financial performance (including other comprehensive income) for the year ended 31 March, 2021 in accordance with the Ind AS prescribed under Section 133 of the Act, as applicable. As a result, this Proforma Condensed Consolidated Financial Information may not be suitable for any other purpose. Accordingly, we do not accept or assume any liability or any duty of care for any other purpose or to any other person to whom this report is shown or into whose hands it may come without our prior consent in writing.

for BSR & Co. LLP

Chartered Accountants

ICAI Firm Registration Number: 101248W/W-100022

Umang Banka

Partner

Membership Number: 223018

ICAI UDIN: 21223018AAAABQ1101

Place: Bengaluru Date: 19 July 2021

Proforma condensed consolidated balance sheet as at 31 March 2021

	Proforma adjustments notes	S.J.S. Enterprises Limited (Restated) (A)	Exotech Plastics Private Limited (B)	Proforma adjustments (C)	(₹ in million) Proforma condensed (D=A+B+C)
ASSETS					
Non-current assets					
Property, plant and equipment		1,409.02	161.81	-	1,570.83
Capital work-in-progress		42.52	-	-	42.52
Right-of-use assets		77.40	127.06	-	204.46
Goodwill	4(A)(iii)	39.51	-	235.33	274.84
Other intangible assets	4(A)(ii)	25.98	0.02	52.00	78.00
Financial assets					
i. Loans		7.87	9.89	-	17.76
ii. Other non-current financial assets		0.10	-	-	0.10
Deferred tax assets (net)		-	6.54	-	6.54
Income tax assets (net)		16.36	0.42	-	16.78
Other non-current assets		31.14	1.26	-	32.40
Total non-current assets		1,649.90	307.00	287.33	2,244.23
Current assets					
Inventories		332.35	112.50	-	444.85
Financial assets					
i. Investments	4(A)(iv)	814.66	-	(503.79)	310.87
ii. Trade receivables		597.30	215.23	-	812.53
iii. Cash and cash equivalents	4(A)(iv)	216.12	111.23	(136.21)	191.14
iv. Bank balance other than cash and cash equivalents		159.94	13.60	` <u>-</u> ′	173.54
v. Loans		1.68	0.55	-	2.23
vi. Other current financial assets		3.63	10.29	_	13.92
Other current assets		59.86	30.53	_	90.39
Total current assets		2,185.54	493.93	(640.00)	2,039.47
Total assets		3,835.44	800.93	(352.67)	4,283.70
EQUITY AND LIABILITIES		<u> </u>			
Equity					
• •	4(A)(;)	304.38	28.00	(28.00)	304.38
Equity share capital	4(A)(i)			(28.00)	
Other equity	4(A)(i)	2,847.78 3,152.16	324.67 352.67	(324.67)	2,847.78
Total equity Liabilities		3,152.16	352.67	(352.67)	3,152.16
Non-current liabilities					
Financial liabilities			2.16		2.16
i. Non-current borrowings		-	3.16	-	3.16
ii. Lease liabilities		0.08	151.32	-	151.40
Deferred tax liabilities (net)		91.92	-	-	91.92
Total non-current liabilities		92.00	154.48	-	246.48
Current liabilities					
Financial liabilities		00.07	25.55		107.04
i. Current borrowings		92.07	35.77	-	127.84
ii. Lease liabilities		0.04	27.76	-	27.80
iii. Trade payables	_				
a) total outstanding dues to micro enterprises and	1		_		
small enterprises		100.79	3.34	-	104.13
b) total outstanding dues to creditors other than		152.07	145.27	_	297.34
micro enterprises and small enterprises					
iv. Other current financial liabilities		169.81	21.64	-	191.45
Income tax liability (net)		37.21	8.11	-	45.32
Other current liabilities		26.67	46.01	-	72.68
Current provisions		12.62	5.88	-	18.50
Total current liabilities		591.28	293.78	-	885.06
Total liabilities		683.28	448.26	-	1,131.54
Total equity and liabilities		3,835.44	800.93	(352.67)	4,283.70

Note: The above statement should be read with the note on basis of preparation and other explanatory notes to the proforma condensed consolidated financial information.

As per our report of even date attached

for BSR & Co. LLP Chartered Accountants

Firm's registration number: 101248W/W-100022

for and on behalf of Board of Directors of

S.J.S. Enterprises Limited

(formerly known as S.J.S. Enterprises Private Limited)

Umang Banka PartnerMembership number: 223018

Place: Bengaluru Date: 19 July 2021

K A Joseph Sanjay Thapar **Amit Kumar Garg** Managing Director CEO and Director Chief Financial Officer DIN: 00784084 DIN: 01029851 PAN: AAIPG1333L Place: Bengaluru Place: Bengaluru Place: Bengaluru Date: 19 July 2021 Date: 19 July 2021 Date: 19 July 2021

Thabraz Hushain W Company Secretary PAN: ABVPW4613P Place: Bengaluru Date: 19 July 2021

Proforma condensed consolidated statement of profit and loss for the year ended 31 March 2021

	Proforma adjustments notes	S.J.S. Enterprises Limited (Restated) (A)	Exotech Plastics Private Limited (B)	Proforma adjustments (C)	(₹ in million) Proforma condensed (D=A+B+C)
Income					
Revenue from operations		2,516.16	685.26	-	3,201.42
Other income	4(B)	35.38	64.15	-	99.53
Total income		2,551.54	749.41	-	3,300.95
Expenses					
Cost of raw materials consumed		990.29	383.26	_	1,373,55
Changes in inventories of finished goods and work-in-progress		(18.49)	(9.35)	_	(27.84)
Employee benefits expense		360.68	82.21	_	442.89
Finance costs		7.77	23.94	_	31.71
Depreciation and amortization expense	4(B)	147.49	48.33	9.90	205.72
Other expenses	-(-)	422.02	154.94	-	576.96
Total expenses		1,909.76	683.33	9.90	2,602.99
Profit before tax		641.78	66.08	(9.90)	697.96
Tax expenses				(2424)	
Current tax		191.01	13.81	_	204.82
Deferred tax (credit)/charge		(26.88)	0.21	_	(26.67)
Total tax expense		164.13	14.02	-	178.15
Profit for the year		477.65	52.06	(9.90)	519.81
Other comprehensive (expense)/income			02.00	(5150)	017101
Items that will not be reclassified subsequently to profit or loss					
Re-measurements of defined benefit plans		(0.30)	(0.12)	_	(0.42)
Income tax effect		0.07	0.04	_	0.11
Other comprehensive expense for the year, net of tax		(0.23)	(0.08)	_	(0.31)
Total comprehensive income for the year		477.42	51.98	(9.90)	519.50
Profit for the year attributable to:			0100	(3.50)	
Shareholders of the company		477.65	52.06	(9.90)	519.81
Non-controlling interests		477.03	52.00	(9.90)	519.61
Profit for the year		477.65	52.06	(9.90)	519.81
Other comprehensive expense for the year attributable to:				(2020)	
Shareholders of the company		(0.23)	(0.08)	_	(0.31)
Non-controlling interests		-	-	_	-
Other comprehensive expense for the year, net of tax		(0.23)	(0.08)	-	(0.31)
Total comprehensive income for the year attributable to:		, ,			, , ,
Shareholders of the company		477.42	51.98	(9.90)	519.50
Non-controlling interests		-	-	- /	-
Total comprehensive income for the year		477.42	51.98	(9.90)	519.50
Proforma earning per equity share (face value of ₹10 each)					
Weighted average number of equity shares					3,04,37,904
Earnings per share (in ₹/share) :					
Basic Earning per share					17.08

Diluted Earning per share

17.08

Note: The above statement should be read with the note on basis of preparation and other explanatory notes to the proforma condensed consolidated financial

As per our report of even date attached

for BSR&Co.LLP

Chartered Accountants

Firm's registration number: 101248W/W-100022

for and on behalf of Board of Directors of

S.J.S. Enterprises Limited

(formerly known as S.J.S. Enterprises Private Limited)

Umang Banka

Partner

Membership number: 223018

Place: Bengaluru Date: 19 July 2021

Sanjay Thapar K A Joseph CEO and Director Managing Director DIN: 01029851 DIN: 00784084 Place: Bengaluru Place: Bengaluru Date: 19 July 2021 Date: 19 July 2021

Amit Kumar Garg Chief Financial Officer PAN: AAIPG1333L Place: Bengaluru Date: 19 July 2021

Thabraz Hushain W

Company Secretary PAN: ABVPW4613P Place: Bengaluru Date: 19 July 2021

S.J.S. Enterprises Limited (formerly known as S.J.S. Enterprises Private Limited)

Notes to the proforma condensed consolidated financial information as at and for the year ended 31 March 2021

1. Background of transaction and of entities forming part of proforma condensed consolidated financial information

S.J.S. Enterprises Limited (formerly known as S.J.S. Enterprises Private Limited) ("the Company") is a Company, incorporated and domiciled in India. The Company was formed as a partnership firm in 1987 and was converted to private limited company in 2005. The Company is engaged in the business of manufacturing self-adhesive labels like automotive dials, overlays, badges and logos for the automotive, electronics and appliances industry. The registered office of the Company is in Kengeri, Bengaluru, Karnataka, India.

Exotech Plastics Private Limited ('Exotech') is a private company incorporated under the provisions of the Companies Act, 1956 on 17 July 1996. Exotech is engaged in the business of manufacturing and supply of automobile components and other components.

On 05 April 2021, the Company has acquired the entire equity shares from the existing equity shareholders of Exotech Plastics Private Limited ("Exotech"), a company engaged in the business of manufacturing and supply of automobile components and other components. The Company has paid ₹640 million as a consideration for acquisition and accordingly, Exotech has become a wholly owned subsidiary of the Company.

The Company along with Exotech is hereinafter collectively referred to as the 'Group'.

2. Basis of preparation

The proforma condensed consolidated financial information has been prepared by the management of the Company in accordance with the requirements of paragraph 11 of item (I) (B) (iii) of Schedule VI of the Securities and Exchange Board of India (Issue of Capital and Disclosure Requirements) Regulations, 2018, as amended to date (the "SEBI Regulations") issued by the Securities and Exchange Board of India (the "SEBI") to reflect the impact of a material acquisitions, as defined in SEBI Regulations, made after the date of the latest annual audited financial statements of the Company, viz., 31 March 2021.

The proforma condensed consolidated financial information of the Company comprising the proforma condensed consolidated balance sheet as at 31 March 2021, the proforma condensed consolidated statement of profit and loss for the year ended 31 March 2021, read with the selected explanatory notes to the proforma condensed consolidated financial information (collectively "proforma condensed consolidated financial information"), has been prepared as per the requirements of SEBI Regulations to reflect acquisition of Exotech. Because of their nature, the proforma condensed consolidated financial information addresses a hypothetical situation and therefore, do not represent the Company's actual consolidated financial position as at 31 March 2021 nor does it represent the Company's consolidated financial results for the year ended 31 March 2021. They purport to indicate the results of operations that would have resulted had the acquisition been completed at the beginning of the period presented and the consolidated financial position had the acquisition been completed as at the year end, but are not intended to be indicative of expected results or operations in the future periods or the future financial position of the Company.

The proforma adjustments are based upon available information and assumptions that the management of the Company believes to be reasonable. Such proforma condensed financial information has not been prepared in accordance with standards and practices generally accepted in other jurisdictions and accordingly should not be relied upon as if it had been carried out in accordance with those standards and practices. Accordingly, the degree of reliance placed by investors in other jurisdictions on such proforma information should be even more limited.

 $The \ proform a \ condensed \ consolidated \ financial \ information \ prepared \ by \ the \ management \ is \ based \ on:$

- a) the restated statement of asset and liabilities of the Company as at 31 March 2021 and the restated statement of profit and loss of the Company for the year ended 31 March 2021 prepared in accordance with SEBI Regulations.
- b) the audited balance sheet and statement of profit and loss of Exotech as at and for the year ended 31 March 2021 have been prepared in accordance with Indian Accounting Standards (Ind AS) as per the Companies (Indian Accounting Standards) Rules 2015 notified under Section 133 of the Companies Act 2013 ('the Act') and other relevant provisions of the Act.
- c) The proforma condensed consolidated financial information does not include any adjustment for liabilities or related costs that may result from acquisition of Exotech, nor do they reflect any adjustments for potential synergies that may result from acquisition of Exotech.

3. Proforma adjustment related to accounting policies

The proforma condensed condolidated financial information have been compiled to reflect the respective accounting policies adopted by the Company and Exotech and hence, there are no adjustments related to uniformity of accounting policies in this proforma condensed consolidated financial information. In respect of valuation of inventories, while the Company uses weighted average cost method, Exotech uses first-in first-out method which, as per the management, reflects the appropriate values of inventories in line with the pattern of usage, prices of inputs prevailing in market etc.

4. Proforma adjustments related to acquisition

A) The following adjustments have been made to proform a condensed consolidated balance sheet:

(i) Shareholder's funds of Exotech and the Company are as under:		(₹ in million)	
Particulars	31 March 2021		
	Equity share capital	Other equity	
Shareholder's funds of the Company	304.38	2,847.78	
Shareholder's funds of Exotech	28.00	324.67	
	332.38	3,172.45	
Cancellation of Equity of Exotech resulting out of proforma adjustments	(28.00)	(324.67)	
Net change in shareholder's fund	(28.00)	(324.67)	
Total shareholder's funds	304.38	2,847.78	

S.J.S. Enterprises Limited (formerly known as S.J.S. Enterprises Private Limited)

Notes to the proforma condensed consolidated financial information as at and for the year ended 31 March 2021

4. Proforma adjustments related to acquisition (continued)

A) The following adjustments have been made to proform condensed consolidated balance sheet (continued):

(ii) Provisional purchase price allocation: The provisional allocation of the total purchase price on the basis of fair value of assets and liabilities taken over by the Company are as follows:

• •		(₹ in million)
Particulars		31 March 2021
Non current assets		307.00
Current assets		493.93
Intangible assets recognised upon acquisition		52.00
Total assets	A	852.93
Non current liability		154.48
Current liability		293.78
Total liability	В	448.26
Net assets acquired	C = A - B	404.67

(iii) Goodwill arising on acquisition: While preparing the proforma condensed consolidated balance sheet, the acquisition of Exotech was assumed to have taken place as at 31 March 2021. The goodwill and minority interest has been calculated as follows:

(₹ in million) **Particulars** 31 March 2021 Consideration transferred (in cash) 640.00 Net asset acquired as at date of acquisition 404.67 % Stake acquired 100.00% Share of net assets E 404.67 Goodwill arising on account of acquistion F=D-E 235.33 0.00 Minority interest

(iv) The cash consideration for Exotech of ₹640.00 million has been funded by selling investment in mutual funds. Mutual funds was sold for ₹137.13 million prior to 31 March 2021 and subsequent to 31 March 2021 mutual fund was sold for ₹503.79 million with a gain of ₹0.18 million.

The proforma adjustment in Mutual fund for ₹ 503.79 million and cash and cash equivalent for ₹136.21 million has been done to offset the corresponding liability for discharging purchase consideration for Exotech acquisition for ₹ 640 million considering the transaction has been consummated as at 31 March, 2021. This proforma adjustment is not required to be made, had the proforma condensed consolidated financial statement been prepared in accordance with Indian Accounting Standards prescribed under Section 133 of the Act.

B) The following proforma adjustments have been made to proforma condensed consolidated statement of profit and loss:	
Particulars	31 March 2021
Amortization of intangible assets recognised on acquisition	
Customer relationships	5.57
Non-compete agreement	4.33
Net impact on profit and loss	9.90

Non-Compete and customer relationships acquired as part of business combination are capitalised as intangible assets at the fair value measured on initial recognition and if it is probable expected future economic benefits that are attributable to the asset will flow to the Company. Such intangible assets are subsequently measured at cost less accumulated amortisation and accumulated impairment losses.

The proforma statement of profit and loss is prepared as if the transaction occurred immediately before the start of the period, and proforma balance sheet is prepared as if the transaction occurred as at the balance sheet date and hence there will be inherent inconsistencies between the two. Accordingly, the Company has not made the adjustment arising out of amortization of intangible assets recognised on acquisition as above.

The useful lives of intangible assets that is considered for amortization of intangible assets are as follows:

Intangible asset	Estimated useful life (in years)
Customer relationship	7
Non-compete agreement	3

As per our report of even date attached for BSR&Co.LLP

Chartered Accountants

Firm's registration number: 101248W/W-100022

S.J.S. Enterprises Limited (formerly known as S.J.S. Enterprises Private Limited)

for and on behalf of Board of Directors of

Umang Banka K A Joseph Sanjay Thapar **Amit Kumar Garg** Partner Managing Director CEO and Director Chief Financial Officer DIN: 00784084 Membership number: 223018 DIN: 01029851 PAN: AAIPG1333L Place: Bengaluru Bengaluru Place: Bengaluru Place: Bengaluru Date: 19 July 2021 Date: 19 July 2021 Date: 19 July 2021 Date: 19 July 2021

> Thabraz Hushain W Company Secretary PAN: ABVPW4613P Place: Bengaluru Date: 19 July 2021

SECTION VII: LEGAL AND OTHER INFORMATION

OUTSTANDING LITIGATION AND MATERIAL DEVELOPMENTS

Except as disclosed in this section, there are no outstanding (i) criminal proceedings; (ii) actions taken by regulatory or statutory authorities; (iii) litigation involving claims related to direct and indirect taxes (disclosed in a consolidated manner); and (iv) other pending litigation as determined to be material as per the materiality policy adopted pursuant to the Board resolution dated July 19, 2021, in each case involving our Company, its Subsidiary, Promoters and Directors ("Relevant Parties") and disciplinary action including penalty imposed by SEBI or Stock Exchanges against the Promoters in the last five Financial Years, including outstanding action.

For the purpose of identification of material litigation in (iv) above, our Board has considered and adopted the following policy on materiality with regard to outstanding litigation to be disclosed by our Company in this Draft Red Herring Prospectus pursuant to the Board resolution dated July 19, 2021.

All outstanding litigation, including any legal proceedings involving the Relevant Parties, other than criminal proceedings, actions by regulatory authorities and statutory authorities, disciplinary actions including any penalty imposed by SEBI or Stock Exchanges against the Promoters in the last five financial years including any outstanding action, and tax matters (direct or indirect), would be considered 'material' if: (i) the monetary amount of claim by or against the entity or person in any such pending proceeding is in excess of 1% of the PAT of our Company as per the latest Restated Financial Information i.e., 1% of the restated PAT of our Company for the Fiscal 2021 (being ₹4.78 million); or (ii) where monetary liability is not quantifiable or any other outstanding litigation, the outcome of any such pending proceedings may have a material bearing on the business, operations, performance, prospects or reputation of our Company.

It is clarified that for the above purposes, pre-litigation notices received by Relevant Parties from third parties (other than show cause notices issued by statutory/ regulatory/ tax authorities or notices threatening criminal action), have not been considered as litigation until such time that the Relevant Parties are impleaded as defendants in litigation proceedings before any judicial forum.

Except as stated in this section, there are no outstanding material dues to creditors of our Company. For this purpose, our Board has considered and adopted a policy of materiality for identification of material outstanding dues to creditors, by way of its resolution dated July 19, 2021. In terms of this materiality policy, outstanding dues to any creditor of our Company having a monetary value which exceeds 5% of the trade payables of our Company for the Financial Year ended March 31, 2021, as set out in the Restated Financial Information, shall be considered as 'material'. Accordingly, for the purposes of this Draft Red Herring Prospectus, any outstanding dues as on March 31, 2021, exceeding ₹12.64 million have been considered as material outstanding dues.

For outstanding dues to any micro, small or medium enterprise, the disclosure shall be based on information available with our Company regarding the status of the creditor as defined under the Micro, Small and Medium Enterprises Development Act, 2006 as amended, read with the rules and notification thereunder, as has been relied upon by the Auditors.

Litigation involving our Company

Litigation against our Company

Criminal Litigation

Nil

Civil Litigation

Hemavathi has filed a plaint under Section 26 read with Order VII, Rule 1 of the Code of Civil Procedure, 1908 ("CPC") under an original suit bearing no. 728/2016 ("OS") in the Court of the Principal Civil Bangalore Rural District at Bangalore against our Company and the Commissioner, KIADB, Metro Rail project ("KIADB Commissioner"), praying to permanently restrain the KIADB Commissioner from disbursing the compensation amount of ₹12.33 million (after deducting tax on the compensation amount of ₹13.87 million) ("Compensation Amount") to our Company in relation to acquisition of a portion in the property located at 5/11 (old survey no. 5/1), Thalaghattapura Village, Uttarahalli Hobli, Bangalore South Taluk ("Suit Property") by Bangalore Metro Rail Corporation Limited, pending disposal of the original suit bearing no. 614/2011. For further details of the Suit Property and the Compensation Amount, see "- Litigation by our Company – Civil Litigation" and "- Litigation involving our Promoters - Litigation against K.A. Joseph – Civil Litigation". By way of a memo dated June 29, 2017, our Company has submitted to the Court of the Additional Civil Judge (Junior Division), Bangalore Rural District that the OS should be dismissed as infructuous. The matter is currently pending.

Actions taken by Regulatory or Statutory Authorities

Nil

Litigation by our Company

Criminal Litigation

Nil

Civil Litigation

- Our Company has filed a plaint under Order VII Rule I of the CPC under an original suit bearing no. 26542/2011 (the 1. "OS") against H.V. Aswath and A. Srinath ("Defendants") in the Court of City Civil Judge, Bangalore City ("CCCJ"), seeking temporary injunction to restrain the Defendants from encumbering or alienating the suit schedule properties situated at Survey Nos. 36/2 and 36/3, Thalaghattapura Village, Uttarahalli Hobli, Bangalore South Taluk measuring 3 acres and 4 guntas, and 0.36 guntas, respectively ("Suit Property"), until disposal of the OS and recovery of ₹15.00 million paid as advance money for leasing of the Suit Property to the Defendants by our Company (the "Advance Money") with interest and costs (together with Advance Money, "Suit Claim") from the Defendants. The Defendants have received the Advance Money pursuant to a memorandum of understanding dated April 8, 2010 ("MoU') for lease of four acres of land to our Company for construction of a factory covering 150,000 square feet, pursuant to which the Defendants agreed to, inter alia, convert the Suit Property for industrial purposes within a period of three months. Subsequently, the Defendants received (i) an order from the Special Deputy Commissioner, Bangalore District dated January 31, 2011 for conversion of agricultural land to industrial land for 0.30 guntas of land in Survey No. 36/3, and (ii) a letter from Bangalore-Mysore Infrastructure Corridor local plan authority dated August 7, 2010 with conditions for regularisation of development in agricultural zone to a maximum floor area of 150 square meters in respect of area up to two hectares of land and with additional height restrictions in Survey No. 36/2. Consequently, our Company has requested for refund of the Advance Money by way of a letter to the Defendants dated July 25, 2011 ("Refund Letter") due to failure of the Defendants to satisfy the terms of the MoU. H.V. Aswath, one of the Defendants, replied to the Refund Letter on August 3, 2011, stating that the Suit Claim be set aside due to alleged loss suffered by him on removal of trees and plantation in the Suit Property for conversion from non-agricultural land and further claimed ₹0.24 million for such losses. On non-receipt of the Advance Money from the Defendants, our Company has filed the OS. Subsequent to the institution of the OS, interlocutory applications were filed by our Company against the Defendants in the CCCJ under Order 39, Rules 1 and 2 of the CPC read with Section 151 of the CPC, praying for (i) an interim injunction restraining the Defendants from creating any encumbrance in respect of the Suit Property ("IA I"), and (ii) an interim order on attachment of property before judgment in the OS ("IA II"). Further, the Defendants filed an interlocutory application under Section 151 of the CPC seeking direction to our Company to deposit ₹0.67 million every month in the CCCJ towards alleged damages caused to the Suit Property by our Company ("IA IV). The XIII Additional City Civil Judge, Mayo Hall Unit, Bangalore, by way of an order dated January 29, 2013 ("Order"), allowed IA II. As a consequence of allowing IA II, IA I and IA IV were dismissed. Subsequently, the Defendants filed an application with miscellaneous first appeal no. 1590/2013 ("MFA") in the High Court of Karnataka at Bangalore ("High Court") praying for a stay on the Order and our Company filed a memorandum of objection against the MFA in the High Court. The matter is currently pending.
- 2. Our Company and K.A. Joseph have filed land acquisition claims bearing reference nos. 123/2016 and 126/2016 ("LACs") against the Special Land Acquisition Officer, KIADB ("SLAO") in the Court of City Civil Judge (CCH-17) at Bengaluru ("CCCJ") in relation to suit schedule property situated in 5/11 (old survey no. 5/1), Thalaghattapura Village, Uttarahalli Hobli, Bangalore South Taluk (the "Suit Property"). On July 11, 2015 the Bangalore Metro Rail Corporation Limited ("BMRCL") issued an intimation ("Intimation") to our Company stating that two portions of the Suit Property measuring 13 square meters and 142 square meters, respectively, were required be acquired for the purposes of the second phase of the metro rail project. The Intimation called upon our Company to produce documents to assist in the computation of compensation payable for acquisition of the portion in the Suit Property ("Acquisition"). Accordingly, KIADB and BMRCL arrived at a compensation of ₹13.87 million ("Compensation"). Subsequently, Hemavathi has filed an interlocutory application in original suit bearing reference no. 614/2011 in the Court of Civil Judge at Bangalore praying for a temporary injunction to restrain our Company from withdrawing the compensation arising out of the Acquisition. Thereafter, KIADB deposited the entire compensation amount of ₹12.33 million (after deducting tax on the Compensation) ("Compensation Amount") with the Hon'ble Principal Judge, City Civil Court, Bangalore. Accordingly, our Company and K.A. Joseph have filed the LACs for payment of the Compensation Amount deposited by the acquisition authority in favour of our Company along with accrued interest and other statutory benefits. Thereafter, our Company and K.A. Joseph have filed applications under Section 151 of the CPC, read with Section 30 and 30-A of the Land Acquisition Act, 1961 in the CCCJ, praying for apportioning an amount equivalent to 6/7th of the Compensation Amount, pending closure of the LACs. The matters are currently pending. Also, see "—Litigation against K.A. Joseph—Civil Litigation" on page 280.

Litigation involving our Promoters

Litigation involving K.A. Joseph

Litigation against K.A. Joseph

Criminal Litigation

Nil

Civil Litigation

Hemavathi and others ("**Plaintiffs**") filed an original suit bearing no. 614/2011 (the "**OS**") in the Court of Civil Judge at Bangalore ("**CCJ**") against one of our Promoters, K.A. Joseph and certain other individuals ("**Defendants**') seeking an interim order restraining the Defendants, their agents or anyone claiming through them from alienating the suit schedule property situated in 5/11 (old survey no. 5/1), Thalaghapattapura Village, Uttarahalli Hobli, Bangalore South Taluk measuring 37 guntas and consisting of Schedule A (measuring 19 guntas) and Schedule B (measuring 18 guntas) (the "**Suit Property**") pending disposal of the OS. Hemavathi by way of the OS has claimed separate possession of 1/7th share of Schedule A of the Suit Property. Our Promoter, K.A. Joseph with certain other parties had purchased the Suit Property from some of the Defendants pursuant to a sale deed dated July 13, 2001 for construction of an industrial building on the Suit Property. Subsequently the Suit Property was treated as the property/ asset of our Company, then known as SJS Enterprises, a partnership firm. On conversion of SJS Enterprises into a private limited company, the khata of the Suit Property mutated in the name of our Company. Accordingly, the Suit Property is shown as an asset of the Company in its books of account. K.A. Joseph, with certain other parties, has subsequently filed an application dated June 27, 2019 under Order VII, Rule 11 (a) and (d) of the CPC, seeking rejection of the OS. The matter is currently pending.

Actions taken by Regulatory or Statutory Authorities

Nil

Litigation by K.A. Joseph

Criminal Litigation

Nil

Civil Litigation

For details in relation to the civil litigation filed by K.A. Joseph, please refer to "- Litigation involving our Company - Litigation by our Company - Civil Litigation" on page 279.

Litigation involving Evergraph

Criminal Litigation

Nil

Civil Litigation

Nil

Actions taken by Regulatory or Statutory Authorities

Nil

Litigation involving our Directors

Litigation against our Directors

Criminal Litigation

Nil

Civil Litigation

In relation to the civil litigation against our Director, KA Joseph, please refer to "- Litigation involving our Promoters – Civil Litigation" on page 280.

Actions taken by Regulatory or Statutory Authorities

Nil

Litigation by our Directors

Criminal Litigation

Nil

Civil Litigation

For details in relation to the civil litigation filed by K.A. Joseph, please refer to "- *Litigation involving our Company - Litigation*" on page 279.

Litigation involving our Subsidiary

Litigation against our Subsidiary

Criminal Litigation

Nil

Civil Litigation

Nil

Actions taken by Regulatory or Statutory Authorities

Nil

Litigation by our Subsidiary

Criminal Litigation

Nil

Civil Litigation

Nil

Tax Claims

Except as disclosed below, there are no outstanding litigations involving claims related to direct and indirect taxes involving our Company, Promoters, Directors and Subsidiary.

Nature of case	Number of cases	Amount involved (in ₹ million)*		
Litigation involving our Company	y			
Direct Tax	4	16.32		
Indirect Tax	1	3.43		
Litigation involving our Promoter	rs			
Direct Tax	Nil	NA		
Indirect Tax	Nil	NA		
Litigation involving our Directors				
Direct Tax	Nil	NA		
Indirect Tax	Nil	NA		
Litigation involving our Subsidiary				
Direct Tax	12	0.95		

^{*} To the extent quantifiable, excluding interest and penalty thereon.

Description of certain tax matters above the materiality threshold

For the assessment year 2009-2010, the Income Tax Appellate Tribunal, "C" Bench, Bangalore ("IT Tribunal") has passed an order dated December 28, 2015 pursuant to a hearing on December 1, 2015 allowing our Company's appeal for statistical purposes against issues raised by the relevant revenue personnel in relation to, *inter alia*, reimbursement of expenses paid to Serigraph Inc. amounting to ₹0.24 million and disallowance of commission paid to Murali Rajagopalachari and Serigraph Inc amounting to ₹11.25 million. Subsequently, our Company has written to the Deputy Commissioner of Income Tax, Circle 6(1)(1), Bangalore on June 8, 2020, requesting for release of pending refunds for the relevant years with applicable interest and to be granted an opportunity of hearing. Our Company has not received any further communication in relation to this matter.

Outstanding dues to Creditors

As at March 31, 2021, our Company has 221 creditors, and the aggregate outstanding dues to these creditors by our Company are ₹242.71 million. Further, our Company owes an amount of ₹100.79 million to micro, small and medium enterprises as defined under the Micro, Small and Medium Enterprises Development Act, 2006.

Details of outstanding dues owed to micro, small and medium enterprises and other creditors as at March 31, 2021 are set out below:

Types of Creditors	Number of Creditors	Amount involved (in ₹ million)
Material Creditors	4	92.55
Micro, Small and Medium Enterprises	83	100.79
Other Creditors	136	93.33
Total Outstanding Dues	221	242.71

Note: The total of the trade payables as per the Restated Financial Information is $\stackrel{?}{\sim} 252.86$ million, including $\stackrel{?}{\sim} 10.15$ million provisions for accrued expenses as the individual vendor is not identified and hence the same is not covered in the count of creditors

As per the materiality policy, creditors of our Company to whom our Company owes an amount having a monetary value exceeding 5% of the total trade payables of our Company as at March 31, 2021, (i.e., an amount exceeding ₹12.64 million) have been considered as 'material'. As at March 31, 2021, our Company has five material creditors.

The details pertaining to net outstanding dues towards our material creditors are available on the website of our Company at www.sjsindia.com/investors.html#corporate-governance.

It is clarified that such details available on our website do not form a part of this Draft Red Herring Prospectus and investors should not make any investment decision based on information available on the website of our Company. Anyone placing reliance on any other source of information, including our Company's website, would be doing so at their own risk.

Material Developments

Other than as stated in "Management's Discussion and Analysis of Financial Condition and Results of Operations" on page 236, there have not arisen, since the date of the last financial statement disclosed in this Draft Red Herring Prospectus, any circumstances which materially and adversely affect, or are likely to affect, our trading, our profitability or the value of our assets or our ability to pay our liabilities within the next 12 months.

GOVERNMENT AND OTHER APPROVALS

We have set out below an indicative list of approvals, licenses, consents, registrations and permits obtained by our Company and Subsidiary which are considered material and necessary for the purpose of undertaking our business activities. In view of these key approvals, licenses, consents, registrations and permits our Company and Subsidiary can undertake this Offer and can undertake its business activities. Other than as stated below, no further material approvals, licenses, consents, registrations and permits from any regulatory authority are required to undertake the Offer or continue such business activities. In addition, certain of our key approvals, licenses, consents, registrations and permits may have expired or may expire in the ordinary course of business, from time to time and our Company and Subsidiary have either already made an application to the appropriate authorities for renewal of such key approvals, licenses, consents, registrations and permits or are in the process of making such renewal applications.

I. Incorporation Details of our Company

- 1. Certificate of incorporation dated June 21, 2005 issued by the RoC to our Company.
- 2. Fresh certificate of incorporation dated June 4, 2021 issued by the RoC, consequent upon change in our name from S.J.S. Enterprises Private Limited to S.J.S. Enterprises Limited, pursuant to conversion of our Company from a private limited company to a public limited company.
- 3. Our Company was allotted a corporate identity number U51909KA2005PLC036601.
- 4. For incorporation details of our Subsidiary, see "History and Certain Corporate Matters Our Subsidiary" on page 150.

II. Approvals in relation to the Offer

For details regarding the approvals and authorizations obtained by our Company in relation to the Offer, see "Other Regulatory and Statutory Disclosures – Authority for the Offer" on page 286.

III. Material approvals in relation to our business operations

Our Company and our Subsidiary are required to obtain certain material approvals and licenses under applicable laws, rules and regulations in order to operate our manufacturing plants situated in the states of Karnataka and Maharashtra, respectively, details of which are set out below:

Plant of our Company situated in Karnataka

Our Company has obtained certain licenses and approvals in relation to our manufacturing facility situated at Kengeri Hobli, Bengaluru, which include, consent to establish and consent to operate from the state pollution control board under the Air Act, Water Act and Hazardous Waste Rules; licenses from the Department of Factories, Boilers, Industrial Safety & Health, Government of Karnataka under the Factories Act, 1948 and Karnataka Factories Rules, 1969; fire safety recommendation from Karnataka Fire and Emergency Services Department under the National Building Code, 2016; and certifications from the Additional Chief Electrical Inspector, Electrical Inspectorate, Government of Karnataka under the Central Electricity Authority (Measures Relating to Safety & Electric Supply) Regulation, 2010 for electric installations.

Further, we have obtained the authorized economic operator certificate (importer and exporter) from Central Board of Indirect Taxes and Customs, Ministry of Finance, and registration cum membership certificate from the Plastics Export Promotion Council and central excise registration certificate from Central Board of Excise and Customs.

Plant of our Subsidiary situated in Maharashtra

Our Subsidiary has obtained certain licenses and approvals in relation to our manufacturing facility situated at Taluka Shirur, Maharashtra, including, among others, consent to establish and consent to operate from the Maharashtra Pollution Control Board under the Air Act, Water Act and Hazardous Waste Rules; licenses from the Deputy Director, Directorate of Industrial Safety & Health (Labour Department), Government of Maharashtra under the Factories Act, 1948; fire no objection certificate from Maharashtra Industrial Development Corporation, and certifications from the Chief Electrical Inspector under the Electricity Act, 2003 for electrical installations.

IV. Key tax related registrations of our Company and our Subsidiary

- 1. The permanent account number of our Company is AAJCS0794B and of our Subsidiary is AAACE2275Q.
- 2. The tax deduction account number of our Company is BLRS19909B and of our Subsidiary is PNEE00556D.

- 3. The importer-exporter code of our Company is 0794009336 and of our Subsidiary is 0396049851.
- 4. Enrolment number of our Company under Karnataka Tax on Profession, Trades, Callings and Employments Act, 1976 is 29540389655.
- 5. The goods and services tax registration number of our Company and the Subsidiary, as per the states where our business operation exist, are as follows:

State	Registration Number
Company	
Karnataka	29AAJCS0794B1Z8
Maharashtra	27AAJCS0794B1ZC
Tamil Nadu	33AAJCS0794B3ZH
Haryana	06AAJCS0794B1ZG
Subsidiary	
Maharashtra	27AAACE2275Q1Z8
Tamil Nadu	33AAACE2275Q2ZE

V. Labour Related Approvals of our Company and our Subsidiary

Our Company and our Subsidiary have obtained the relevant registrations under the Employees' State Insurance Act, 1948, and our Company has obtained the relevant registration under the Contract Labour (Regulation and Abolition) Act, 1970. We have also been allotted a code under the Employees' Provident Funds and Miscellaneous Provisions Act, 1952.

VI. Intellectual Property Rights

Our Company has obtained registration for the trademark "SJS" bearing number 3934622 under Class 16 which is valid until September 4, 2028. Our Company has also obtained and renewed registration for the logo "Sis" bearing number 1765292 under Class 16 which is valid until December 18, 2028. Further, our Company has filed a trademark application on July 2, 2021 for the "Transform" device mark under Class 16.

Our Company has also obtained registration for its domain name "sjsindia.com" on February 20, 1997 and is valid until February 21, 2022.

OTHER REGULATORY AND STATUTORY DISCLOSURES

Authority for the Offer

Our Board has approved the Offer pursuant to the resolution passed at its meeting held on June 30, 2021. This Draft Red Herring Prospectus has been approved pursuant to a resolution passed by the Board on July 27, 2021.

Each of the Selling Shareholders has, severally and not jointly, confirmed and approved its participation in the Offer for Sale in relation to its portion of Offered Shares. For details, see "*The Offer*" on page 56.

The Selling Shareholders, severally and not jointly, confirm that they have authorised and consented to participate in the Offer for Sale, and to offer their respective portion of the Offered Shares, as part of the Offer for Sale. For further details, see "*The Offer*" on page 56.

The Equity Shares being offered by the Selling Shareholders in the Offer for Sale have been held by them for a period of at least one year prior to the filing of this Draft Red Herring Prospectus with SEBI, calculated in the manner as set out under Regulation 8 of the SEBI ICDR Regulations and are eligible for being offered in the Offer for Sale. Except as set out in "Capital Structure" on page 72, each of the Selling Shareholders have confirmed that they have not been prohibited from dealings in the securities market and the Equity Shares proposed to be offered by them in the Offer for Sale are free from any lien, encumbrance, transfer restrictions or third party rights.

Our Board has taken on record the approval for the Offer for Sale by the Selling Shareholders pursuant to its resolution dated July 12, 2021.

Prohibition by SEBI or other Governmental Authorities

Our Company, the Selling Shareholders, Promoters, members of our Promoter Group, Directors, persons in control of our Company and of our Promoters and Selling Shareholders are not prohibited from accessing the capital market or debarred from buying, selling or dealing in securities under any order or direction passed by SEBI or any securities market regulator in any other jurisdiction or any other authority/court.

None of the companies with which our Promoters or Directors are associated with as promoters, directors or persons in control have been debarred from accessing capital markets under any order or direction passed by SEBI or any other authorities.

Each Selling Shareholder, severally and not jointly, confirms that it has not been prohibited from accessing the capital market or debarred from buying, selling or dealing in securities under any order or direction passed by SEBI or any other governmental authority in India.

Directors associated with the Securities Market

None of our Directors are associated with securities market related business, in any manner. No outstanding action has been initiated against them by SEBI in the five years preceding the date of this Draft Red Herring Prospectus.

Confirmation under Companies (Significant Beneficial Owners) Rules, 2018

Our Company, Promoters, members of our Promoter Group, and each of the Selling Shareholders, severally and not jointly, have confirmed that they are in compliance with the Companies (Significant Beneficial Owners) Rules, 2018, to the extent applicable, as at the date of this Draft Red Herring Prospectus.

Eligibility for the Offer

Our Company is eligible for the Offer in accordance with the Regulation 6(1) of the SEBI ICDR Regulations, and is in compliance with the conditions specified therein in the following manner:

- Our Company has net tangible assets of at least ₹ 30 million, calculated on a restated basis, in each of the preceding three full financial years, i.e., as at and for the financial years ended March 31, 2021, March 31, 2020 and March 31, 2019;
- Our Company has an average operating profit of at least ₹ 150 million, calculated on a restated basis, during the preceding three full financial years, i.e. financial years ended March 31, 2021, March 31, 2020 and March 31, 2019, with operating profit in each of these preceding three financial years;
- Our Company has a Net Worth of at least ₹ 10 million, calculated on a restated basis in each of the preceding three full financial years, i.e. financial years ended March 31, 2021, March 31, 2020 and March 31, 2019; and
- our Company has not changed its name in the last one year.

Our Company's operating profit, Net Worth and net tangible assets derived from the Restated Financial Information included in this Draft Red Herring Prospectus as at, and for the financial years ended March 31, 2021, March 31, 2020 and March 31, 2019 (proforma) are set forth below:

Derived from our Restated Financial Information:

(₹ in million)

S. No.	Particulars	As at and for the Fiscal ended				
		March 31, 2021	March 31, 2020	March 31, 2019		
				(proforma)		
A.	Net tangible assets ⁽¹⁾	3,086.67	2,718.28	2,295.60		
B.	Net worth ⁽²⁾	3,152.16	2,796.50	2,385.57		
C.	Operating profits ⁽³⁾	614.17	507.40	511.12		

⁽¹⁾ Net tangible assets, as restated, means the sum of all net assets of the Company and excluding intangible assets, each on restated basis and as defined in Indian Accounting Standard 38.

The status of compliance of our Company with the conditions as specified under Regulations 5 and 7(1) of the SEBI ICDR Regulations are as follows:

- (i) Our Company, our Promoters, members of our Promoter Group, the Selling Shareholders and our Directors are not debarred from accessing the capital markets by SEBI;
- (ii) The companies with which our Promoters or our Directors are associated as a promoter or director or persons in control are not debarred from accessing the capital markets by SEBI;
- (iii) Neither our Company, nor any of our Promoters, or Directors is a wilful defaulter (as defined in the SEBI ICDR Regulations);
- (iv) None of our Promoters or Directors has been declared as a Fugitive Economic Offender;
- (v) Except for Equity Shares to be granted pursuant to exercise of employee stock options under ESOP 2021, there are no outstanding convertible securities of our Company or any other right which would entitle any person with any option to receive Equity Shares of our Company as on the date of filing of this Draft Red Herring Prospectus;
- (vi) Our Company along with Registrar to the Offer has entered into tripartite agreements dated April 19, 2021 and March 16, 2021 with NSDL and CDSL respectively, for dematerialisation of the Equity Shares;
- (vii) The Equity Shares of our Company held by our Promoters are in the dematerialised form;
- (viii) All the Equity Shares are fully paid-up and there are no partly paid-up Equity Shares as at the date of filing of this Draft Red Herring Prospectus;
- (ix) Our Company has received in-principle approvals from BSE and NSE for the listing of the Equity Shares pursuant to their letters dated [●] and [●], respectively; and
- (x) Our Company has appointed [●] as the Designated Stock Exchange.

DISCLAIMER CLAUSE OF SEBI

IT IS TO BE DISTINCTLY UNDERSTOOD THAT SUBMISSION OF THIS DRAFT RED HERRING PROSPECTUS TO SECURITIES AND EXCHANGE BOARD OF INDIA ("SEBI") SHOULD NOT, IN ANY WAY, BE DEEMED OR CONSTRUED THAT THE SAME HAS BEEN CLEARED OR APPROVED BY SEBI. SEBI DOES NOT TAKE ANY RESPONSIBILITY EITHER FOR THE FINANCIAL SOUNDNESS OF ANY SCHEME OR THE PROJECT FOR WHICH THE OFFER IS PROPOSED TO BE MADE OR FOR THE CORRECTNESS OF THE STATEMENTS MADE OR OPINIONS EXPRESSED IN THIS DRAFT RED HERRING PROSPECTUS. THE BOOK RUNNING LEAD MANAGERS, BEING AXIS CAPITAL LIMITED, HELD SECURITIES LIMITED AND EDELWEISS FINANCIAL SERVICES LIMITED ("BRLMS"), HAVE CERTIFIED THAT THE DISCLOSURES MADE IN THIS DRAFT RED HERRING PROSPECTUS ARE GENERALLY ADEQUATE AND ARE IN CONFORMITY WITH THE SEBI ICDR REGULATIONS. THIS REQUIREMENT IS TO FACILITATE INVESTORS TO TAKE AN INFORMED DECISION FOR MAKING AN INVESTMENT IN THE PROPOSED OFFER.

IT SHOULD ALSO BE CLEARLY UNDERSTOOD THAT WHILE THE COMPANY IS PRIMARILY RESPONSIBLE FOR THE CORRECTNESS, ADEQUACY AND DISCLOSURE OF ALL RELEVANT INFORMATION IN THIS DRAFT RED HERRING PROSPECTUS, THE BRLMS ARE EXPECTED TO EXERCISE

⁽²⁾ Net worth, as restated, has been defined as the aggregate of share capital and other equity (including capital redemption reserve, debenture redemption reserve and share options outstanding account) on restated basis.

⁽³⁾ Operating profit, as restated, has been calculated as net profit before tax excluding other income and finance cost, each on a restated basis.

DUE DILIGENCE TO ENSURE THAT THE COMPANY DISCHARGES ITS RESPONSIBILITIES ADEQUATELY IN THIS BEHALF AND TOWARDS THIS PURPOSE, THE BRLMS HAVE FURNISHED TO SEBI, A DUE DILIGENCE CERTIFICATE DATED JULY 27, 2021 IN THE FORMAT PRESCRIBED UNDER SCHEDULE V (FORM A) OF THE SEBI ICDR REGULATIONS.

THE FILING OF THIS DRAFT RED HERRING PROSPECTUS DOES NOT, HOWEVER, ABSOLVE THE COMPANY FROM ANY LIABILITIES UNDER THE COMPANIES ACT, 2013, OR FROM THE REQUIREMENT OF OBTAINING SUCH STATUTORY OR OTHER CLEARANCES AS MAY BE REQUIRED FOR THE PURPOSE OF THE OFFER. SEBI FURTHER RESERVES THE RIGHT TO TAKE UP AT ANY POINT OF TIME, WITH THE BRLMS, ANY IRREGULARITIES OR LAPSES IN THIS DRAFT RED HERRING PROSPECTUS.

All legal requirements pertaining to the Offer will be complied with at the time of filing of the Red Herring Prospectus with the Registrar of Companies in terms of Section 32 of the Companies Act, 2013 and at the time of filing of the Prospectus with the Registrar of Companies in terms of sections 26, 32, 33(1) and 33(2) of the Companies Act, 2013.

Disclaimer from our Company, our Directors, the Selling Shareholders and BRLMs

Our Company, the Selling Shareholders, our Directors and the BRLMs accept no responsibility for statements made otherwise than in this Draft Red Herring Prospectus or in the advertisements or any other material issued by or at our instance and anyone placing reliance on any other source of information, including our Company's website www.sjsindia.com, or the respective websites of any affiliate of our Company would be doing so at his or her own risk.

The BRLMs accepts no responsibility, save to the limited extent as provided in the Offer Agreement, and as will be provided for in the Underwriting Agreement.

All information shall be made available by our Company, Selling Shareholders and the BRLMs to the Bidders and the public at large and no selective or additional information would be made available for a section of the investors in any manner whatsoever, including at road show presentations, in research or sales reports, at the Bidding Centres or elsewhere.

None of our Company, our Directors, the Selling Shareholders or any member of the Syndicate shall be liable for any failure in (i) uploading the Bids due to faults in any software/hardware system or otherwise; or (ii) the blocking of Bid Amount in the ASBA Account on receipt of instructions from the Sponsor Bank on account of any errors, omissions or non-compliances by various parties involved in, or any other fault, malfunctioning or breakdown in, or otherwise, in the UPI Mechanism.

Bidders will be required to confirm and will be deemed to have represented to our Company, the Selling Shareholders, the Underwriters and their respective directors, officers, agents, affiliates and representatives that they are eligible under all applicable laws, rules, regulations, guidelines and approvals to acquire the Equity Shares and will not sell, pledge or transfer the Equity Shares to any person who is not eligible under any applicable laws, rules, regulations, guidelines and approvals to acquire the Equity Shares. Our Company, each of the Selling Shareholders, the Underwriters and their respective directors, officers, agents, affiliates and representatives accept no responsibility or liability for advising any investor on whether such investor is eligible to acquire the Equity Shares.

The BRLMs and their respective associates and affiliates in their capacity as principals or agents may engage in transactions with, and perform services for, our Company, the Selling Shareholders, our Promoters, members of our Promoter Group and our Group Companies, and their respective directors and officers, affiliates, associates or third parties in the ordinary course of business and have engaged, or may in the future engage, in commercial banking and investment banking transactions with our Company, the Selling Shareholders, our Promoters, members of our Promoter Group and our Group Companies, and their respective directors and officers, affiliates, associates or third parties, for which they have received, and may in the future receive, compensation.

Disclaimer in respect of Jurisdiction

The Offer is being made in India to persons resident in India (who are competent to contract under the Indian Contract Act, 1872, including Indian nationals resident in India, HUFs, companies, other corporate bodies and societies registered under the applicable laws in India and authorised to invest in shares, domestic Mutual Funds, Indian financial institutions, commercial banks, regional rural banks, co-operative banks (subject to RBI permission), or trusts under applicable trust law and who are authorised under their constitution to hold and invest in equity shares, state industrial development corporations, insurance companies registered with IRDAI, provident funds (subject to applicable law) and pension funds, National Investment Fund, insurance funds set up and managed by army, navy or air force of Union of India, insurance funds set up and managed by the Department of Posts, GoI, systemically important NBFCs registered with the RBI) and permitted Non-Residents including FPIs and Eligible NRIs and AIFs that they are eligible under all applicable laws and regulations to purchase the Equity Shares.

This Draft Red Herring Prospectus does not constitute an offer to sell or an invitation to subscribe to Equity Shares offered hereby, in any jurisdiction to any person to whom it is unlawful to make an offer or invitation in such jurisdiction. Any person into whose possession this Draft Red Herring Prospectus comes is required to inform him or herself about, and to observe, any

such restrictions. Any dispute arising out of the Offer will be subject to the jurisdiction of appropriate court(s) in Mumbai only. This Draft Red Herring Prospectus does not constitute an invitation to subscribe to or purchase the Equity Shares in the Offer in any jurisdiction, including India. No action has been, or will be, taken to permit a public offering in any jurisdiction where action would be required for that purpose, except that this Draft Red Herring Prospectus has been filed with the SEBI for its observations. Accordingly, the Equity Shares represented thereby may not be issued, directly or indirectly, and the Red Herring Prospectus may not be distributed in any jurisdiction, except in accordance with the legal requirements applicable in such jurisdiction. Neither the delivery of this Draft Red Herring Prospectus nor any offer or sale hereunder shall, under any circumstances, create any implication that there has been no change in the affairs of our Company or the Selling Shareholders since the date of this Draft Red Herring Prospectus or that the information contained herein is correct as at any time subsequent to this date. Invitations to subscribe to or purchase the Equity Shares in the Offer will be made only pursuant to the Red Herring Prospectus if the recipient is in India or the preliminary offering memorandum for the Offer, which comprises the Red Herring Prospectus and the preliminary international wrap for the Offer, if the recipient is outside India.

No person outside India is eligible to Bid for Equity Shares in the Offer unless that person has received the preliminary offering memorandum for the Offer, which contains the selling restrictions for the Offer outside India.

The Equity Shares offered in the Offer have not been and will not be registered under the U.S. Securities Act or any state securities laws in the United States, and unless so registered, may not be offered or sold within the United States, except pursuant to an exemption from, or in a transaction not subject to, the registration requirements of the U.S. Securities Act and in accordance with any applicable U.S. state securities laws. Accordingly, the Equity Shares are being offered and sold only outside the United States in 'offshore transactions' in compliance with Regulation S under the U.S. Securities Act and the applicable laws of the jurisdictions where such offers and sales are made.

The Equity Shares have not been and will not be registered, listed or otherwise qualified in any other jurisdiction outside India and may not be offered or sold, and Bids may not be made by persons in any such jurisdiction, except in compliance with the applicable laws of such jurisdiction.

Bidders are advised to ensure that any Bid from them does not exceed investment limits or the maximum number of Equity Shares that can be held by them under applicable law. Further, each Bidder where required must agree in the Allotment Advice that such Bidder will not sell or transfer any Equity Shares or any economic interest therein, including any off-shore derivative instruments, such as participatory notes, issued against the Equity Shares or any similar security, other than in accordance with applicable laws.

Disclaimer Clause of BSE

As required, a copy of this Draft Red Herring Prospectus has been submitted to BSE. The disclaimer clause as intimated by BSE to our Company, post scrutiny of this Draft Red Herring Prospectus, shall be included in the Red Herring Prospectus and the Prospectus prior to the RoC filing.

Disclaimer Clause of NSE

As required, a copy of this Draft Red Herring Prospectus has been submitted to NSE. The disclaimer clause as intimated by NSE to our Company, post scrutiny of this Draft Red Herring Prospectus, shall be included in the Red Herring Prospectus and the Prospectus prior to the RoC filing.

Listing

The Equity Shares offered through the Red Herring Prospectus and the Prospectus are proposed to be listed on BSE and NSE. Applications will be made to the Stock Exchanges for obtaining permission for listing and trading of the Equity Shares. [•] will be the Designated Stock Exchange with which the Basis of Allotment will be finalised.

If the permission to deal in and for an official quotation of the Equity Shares is not granted by the Stock Exchanges, our Company shall forthwith repay, without interest, all monies received from the applicants in pursuance of the Red Herring Prospectus in accordance with applicable law. Our Company shall ensure that all steps for the completion of the necessary formalities for listing and commencement of trading of Equity Shares at the Stock Exchanges are taken within such time prescribed by SEBI. If our Company does not Allot Equity Shares pursuant to the Offer within such timeline as prescribed by SEBI, it shall repay without interest all monies received from Bidders, failing which interest shall be due to be paid to the Bidders at the rate of 15% per annum for the delayed period or such other rate prescribed by SEBI.

The Selling Shareholders undertake to provide such reasonable assistance as may be requested by our Company, to the extent such assistance is required from the Selling Shareholders in relation to their respective proportion of the Offered Shares to facilitate the process of listing and commencement of trading of the Equity Shares on the Stock Exchanges within such time prescribed by SEBI.

Consents

Consents in writing of each of the Selling Shareholders, our Directors, our Company Secretary and Compliance Officer, Legal Counsel to our Company as to Indian Law, Legal Counsel to the Selling Shareholders as to Indian Law, Legal Counsel to the BRLMs as to Indian Law, Bankers to our Company, the BRLMs, Registrar to the Offer, Statutory Auditors, Independent Chartered Accountant and Independent Chartered Engineer, in their respective capacities, have been obtained, and such consents have not been withdrawn up to the time of delivery of this Draft Red Herring Prospectus. Further, consents in writing of the Syndicate Members, Share Escrow Agent, Escrow Collection Bank(s)/Refund Bank(s)/ Public Offer Account/ Sponsor Bank, to act in their respective capacities, will be obtained and filed along with a copy of the Red Herring Prospectus with the RoC as required under the Companies Act, 2013 and such consents shall not be withdrawn up to the time of delivery of the Red Herring Prospectus for filing with the RoC.

Expert to the Offer

Except as stated below, our Company has not obtained any expert opinions:

Our Company has received written consent dated July 27, 2021 from our Statutory Auditors, namely, B S R & Co. LLP, Chartered Accountants, holding a valid peer review certificate from the ICAI, to include their name in this Draft Red Herring Prospectus as required under Section 26(5) of the Companies Act read with SEBI ICDR Regulations and as an "expert" as defined under section 2(38) of the Companies Act, 2013 to the extent and in their capacity as our Statutory Auditors, and in respect of their (i) examination report, dated July 19, 2021 on our Restated Financial Information; (ii) assurance report, dated July 19, 2021 on our Proforma Condensed Consolidated Financial Information; and (iii) their report dated July 27, 2021 on the statement of possible special tax benefits included in this Draft Red Herring Prospectus and such consent has not been withdrawn as on the date of this Draft Red Herring Prospectus.

In addition, (i) our Company has received written consent dated July 20, 2021 from G. Shankar Rao, as chartered engineer to include his name as an "expert" under Section 2(38) of the Companies Act, 2013, and other applicable provisions of the Companies Act, 2013 in his capacity as a 'chartered engineer', in respect of the certificate dated July 20, 2021, and such consent has not been withdrawn as on the date of this Draft Red Herring Prospectus, and (ii) our Company has received written consent dated July 27, 2021 from Ramanand & Associates, Chartered Accountants, as the chartered accountants to include its name as an "expert" under Section 2(38) of the Companies Act, 2013, and other applicable provisions of the Companies Act, 2013 in his capacity as an independent chartered accountant, in respect of the certificates dated July 27, 2021, and such consent has not been withdrawn as on the date of this Draft Red Herring Prospectus

The term "expert" shall not be construed to mean an expert as defined under the U.S. Securities Act.

Particulars regarding public or rights issues during the last five years

Our Company has not made any public or rights issue of Equity Shares during the five years immediately preceding the date of this Draft Red Herring Prospectus.

Particulars regarding capital issues by our Company and listed promoters, group companies, subsidiaries or associate entities during the last three years

Other than as disclosed in "Capital Structure" on page 72, our Company has not made any capital issues during the three years preceding the date of this Draft Red Herring Prospectus.

Our Company does not have any listed promoters, group companies, subsidiary or associates.

Commission and Brokerage paid on previous issues of the Equity Shares in the last five years

No sum has been paid or has been payable as commission or brokerage for subscribing to or procuring or agreeing to procure subscription for any of the Equity Shares in the last five years.

Price information of past issues handled by the BRLMs

1) Axis Capital Limited

1. Price information of past issues handled by Axis Capital Limited

Price information of past issues (during the current Financial Year and two Financial Years preceding the current Financial Year) handled by Axis Capital Limited.

Sr. No.	Issue name	Issue size (₹ millions)	Issue price (₹)	Listing date	Opening price on listing date (in ₹)	+/- % change in closing price, [+/- % change in closing benchmark]- 30 th calendar days from listing	+/- % change in closing price, [+/- % change in closing benchmark]- 90 th calendar days from listing	+/- % change in closing price, [+/- % change in closing benchmark]- 180 th calendar days from listing
1.	Clean Science and Technology Limited	15,466.22	900.00	July 19, 2021	1,755.00	-	-	-
2.	India Pesticides Limited	8,000.00	296.00	July 5, 2021	350.00	-	-	-
3.	Krishna Institute of Medical Sciences Limited!	21,437.44	825.00	June 28, 2021	1,009.00	+48.10%, [-0.43%]	-	-
4.	Dodla Dairy Limited	5,201.77	428.00	June 28, 2021	550.00	+44.94%, [-0.43%]	-	-
5.	Shyam Metalics And Energy Limited [@]	9,085.50	306.00	June 24, 2021	380.00	+40.95%, [+0.42%]	-	-
6.	Macrotech Developers Limited	25,000.00	486.00	April 19, 2021	436.00	+30.22%, [+5.21%]	+75.43%, [+10.89%]	-
7.	Barbeque – Nation Hospitality Limited	4,528.74	500.00	April 7, 2021	489.85	+18.77%, [-0.64%]	+76.97%, [+6.85%]	-
8.	Suryoday Small Finance Bank Limited ^{\$}	5,808.39	305.00	March 26, 2021	292.00	-18.38%, [-1.14%]	-26.87%, [+8.13%]	-
9.	Kalyan Jewellers India Limited [#]	11,748.16	87.00	March 26, 2021	73.95	-24.60%, [-1.14%]	-7.07%, [+8.13%]	-
10.	Craftsman Automation Limited	8,236.96	1,490.00	March 25, 2021	1,359.00	-13.82%, [+0.11%]	+16.81%, [+10.11%]	-

Source: www.nseindia.com

Notes:

- b. The CNX NIFTY is considered as the Benchmark Index.
- c. Price on NSE is considered for all of the above calculations.
- d. In case 30th/90th/180th day is not a trading day, closing price on NSE of the previous trading day has been considered.
- e. Since 30 calendar days, 90 calendar days and 180 calendar days, as applicable, from listing date has not elapsed for few of the above issues, data for same is not available.

^{\$} Offer Price was ₹275.00 per equity share to Eligible Employees

[#] Offer Price was ₹79.00 per equity share to Eligible Employees

[@] Offer Price was ₹291.00 per equity share to Eligible Employees

[!] Offer Price was ₹785.00 per equity share to Eligible Employees

a. Issue Size derived from Prospectus/final post issue reports, as available.

2. Summary statement of price information of past issues handled by Axis Capital Limited

Financial Year	Total no. of IPOs	Total funds Raised (₹ in	Nos. of IPOs trading at discount on as on 30th calendar days from listing date		Nos. of IPOs trading at premium on as on 30th calendar days from listing date			Nos. of IPOs trading at discount as on 180th calendar days from listing date			8 1			
		Million)	Over 50%	Between 25%- 50%	Less than 25%	Over 50%	Between 25%- 50%	Less than 25%	Over 50%	Between 25%- 50%	Less than 25%	Over 50%	Between 25%- 50%	Less than 25%
2021- 2022*	7	88,719.67	-	-	-	-	4	1	-	-	-	-	-	-
2020-2021	11	93,028.90	-	-	6	2	1	2	-	-	-	2	1	1
2019-2020	5	161,776.03	-	1	2	-	-	2	1	1	-	-	-	3

The information is as on the date of the document

The information for each of the financial years is based on issues listed during such financial year.

Note: Since 30 calendar days and 180 calendar days, as applicable, from listing date has not elapsed for few of the above issues, data for same is not available.

2) IIFL Securities Limited

1. Price information of past issues handled by IIFL Securities Limited

Price information of past issues (during the current Financial Year and two Financial Years preceding the current Financial Year) handled by IIFL Securities Limited.

Sr. No.	Issue name	Issue size (₹ millions)	Issue price (₹)	Listing date	Opening price on listing date (in ₹)	+/- % change in closing price, [+/- % change in closing benchmark]- 30 th calendar days from listing	+/- % change in closing price, [+/- % change in closing benchmark]- 90th calendar days from listing	+/- % change in closing price, [+/- % change in closing benchmark]- 180 th calendar days from listing
1.	Antony Waste Handling Cell Limited	2,999.85	315.00	January 1, 2021	436.10	-10.27%, [-2.74%]	-23.21%, [+4.80%]	+2.14%, [+12.34%]
2.	MTAR Technologies Limited	5964.14	575.00	March 15, 2021	1,050.00	+69.45%,[-2.84%]	+78.83%, [+5.83%]	N.A.
3.	Anupam Rasayan India Ltd	7,600.00	555.00	March 24, 2021	520.00	-0.11%,[-0.98%]	+30.49%, [+8.23%]	N.A.
4.	Craftsman Automation Limited	8,236.96	1,490.00	March 25, 2021	1,359.00	-13.82%,[+0.11%]	+16.81%,	N.A.
							[+10.11%]	
5.	Suryoday Small Finance Bank Ltd	5,808.39	305.00	March 26, 2021	292.00	-18.38%,[-1.14%]	-26.87%, [-98.46%]	N.A.
6.	Nazara Technologies Ltd	5,826.91	1,101.00	March 30, 2021	1,990.00	+62.57%,[0.13%]	+38.22%, [6.84%]	N.A.
7.	Barbeque-Nation Hospitality Limited	4,528.74	500.00	April 7, 2021	489.85	+18.77%,[-0.64%]	+76.97%, [+6.85%]	N.A.
8.	Macrotech Developers Ltd	25,000.00	486.00	April 19, 2021	436.00	+30.22%,[+5.21%]	+75.43%,[+10.89%]	N.A.
9.	Shyam Metalics and Energy Ltd	9,085.50	306.00	June 24, 2021	380.00	+40.95%,[+0.42%]	N.A.	N.A.
10.	Krishna Institute of Medical Sciences Limited	21,437.44	825.00	June 28, 2021	1,009.00	+48.10%;[-0.43%]	N.A.	N.A.

Source: www.nseindia.com

Note: Benchmark Index taken as CNX NIFTY. Price on NSE is considered for all of the above calculations. The 30th, 90th and 180th calendar day from listed day have been taken as listing day plus 29, 89 and 179 calendar days, except wherever 30th /90th / 180th calendar day from listing day is a holiday, the closing data of the previous trading day has been considered. % change taken against the Issue Price in case of the Issuer. The Nifty 50 index is considered as the benchmark index. NA means Not Applicable.

2. Summary statement of price information of past issues handled by IIFL Securities Limited

Financial	Total no.	Total funds	Nos. of IP	Os trading at dis	count on as	Nos. of IP	Os trading at pre	mium on as	Nos. of IP	Os trading at dis	count as on	Nos. of IP	Os trading at pre	emium as on
Year	of IPOs	Raised	on 30th ca	lendar days from	listing date	on 30th ca	lendar days from	listing date	180th cal	endar days from	listing date	180th cal	endar days from	listing date
		(₹ in	Over 50%	Between 25%-	Less than	Over 50%	Between 25%-	Less than	Over 50%	Between 25%-	Less than	Over 50%	Between 25%-	Less than
		Million)		50%	25%		50%	25%		50%	25%		50%	25%
2019–20	5	65,827.61	-	-	2	-	1	2	1	1	1	-	-	2
2020-21	8	47,017.65	-	-	4	2	1	1	-	-	-	1	1	1
2021-22	4	60,051.68	-	-	-	-	3	1	-	-	-	-	-	-

Source: www.nseindia.com

Note: Data for number of IPOs trading at premium/discount taken at closing price on NSE on the respective date. In case any of the days falls on a non-trading day, the closing price on the previous trading day has been considered.NA means Not Applicable.

3) Edelweiss Financial Services Limited

1. Price information of past issues handled by Edelweiss Financial Services Limited

Price information of past issues (during the current Financial Year and two Financial Years preceding the current Financial Year) handled by Edelweiss Financial Services Limited.

Sr. No.	Issue name	Issue size (₹ millions)	Issue price (₹)	Listing date	Opening price on listing date (in ₹)	+/- % change in closing price, [+/- % change in closing benchmark]- 30 th calendar days from listing	+/- % change in closing price, [+/- % change in closing benchmark]- 90 th calendar days from listing	+/- % change in closing price, [+/- % change in closing benchmark]- 180 th calendar days from listing
1.	Powergrid Infrastructure Investment Trust	77,349.91	100.00	May 14, 2021	104.00	14.00% [7.64%]	Not Applicable	Not Applicable
2.	Macrotech Developers Limited	25,000.00	486.00	April 19, 2021	436.00	30.22% [5.21%]	75.43% [10.89%]	Not Applicable
3.	Stove Kraft Limited	4,126.25	385.00	February 5, 2021	498.00	30.68% [0.09%]	28.92% [-2.05%]	Not Applicable
4.	Indigo Paints Limited^	11,691.24	1,490.00^	February 2, 2021	2,607.50	75.72% [4.08%]	55.40% [-0.11%]	Not Applicable
5.	Burger King India Limited	8,100.00	60.00	December 14, 2020	112.50	146.5% [7.41%]	135.08% [10.86%]	168.25% [16.53%]
6.	Equitas Small Finance Bank Limited	5,176.00	33.00	November 2, 2020	31.10	5.45% [12.34%]	19.55% [16.84%]	68.18% [25.38%]
7.	Mazagon Dock Shipbuilders Limited	4,436.86	145.00	October 12, 2020	214.90	18.90% [5.87%]	52.90% [20.25%]	45.79% [24.34%]
8.	Angel Broking Limited	6,000.00	306.00	October 5, 2020	275.00	-2.32% [2.70%]	10.02% [21.86%]	-3.74% [29.24%]
9.	Route Mobile Limited	6,000.00	350.00	September 21, 2020	717.00	105.81% [5.74%]	231.04% [22.31%]	349.14% [31.05%]
10.	Prince Pipes and Fittings Limited	5,000.00	178.00	December 30, 2019	160.00	0.14% [-1.63%]	-44.33% [-29.34%]	-35.00% [-15.28%]

Source: www.nseindia.com

Notes:

- Based on date of listing.
- 2. % of change in closing price on 30th / 90th / 180th calendar day from listing day is calculated vs issue price. % change in closing benchmark index is calculated based on closing index on listing day vs closing index on 30th/90th / 180th calendar day from listing day.
- 3. Wherever 30th/90th / 180th calendar day from listing day is a holiday, the closing data of the previous trading day has been considered.
- 4. The Nifty 50 index is considered as the benchmark index

[^] Indigo Paints Limited - A discount of ₹ 148 per equity share was offered to eligible employees bidding in the employee reservation portion. All calculations are based on the offer price of ₹1490 per equity share

- 5. Not Applicable. Period not completed
- 6. Disclosure in Table-1 restricted to 10 issues.

2. Summary statement of price information of past issues handled by Edelweiss Financial Services Limited

Financial Year	Total no. of	Total funds Raised	S			Nos. of IPOs trading at premium on as on 30th calendar days from listing on					0 1			
	IPOs	(₹ in	date			date			date		date			
		Million)	Over	Between 25%-	Less than	Over	Between 25%-	Less than	Over	Between 25%-	Less than	Over	Between 25%-	Less than
			50%	50%	25%	50%	50%	25%	50%	50%	25%	50%	50%	25%
2021-22*	2	102,349.91	-	-	-	-	1	1	-	-	-	-	-	-
2020-21#	7	45,530.35	-	-	1	3	1	2	-	-	1	3	1	-
2019-20	3	23,208.49	-	-	-	-	1	2	-	1	-	1	-	1

- 1. The information is as on the date of the document
- 2. Based on date of listing.
- 3. Wherever 30th and 180th calendar day from listing day is a holiday, the closing data of the previous trading day has been considered.
- 4. The Nifty 50 index is considered as the Benchmark Index.

^{*} For the financial year 2021-22- 2 issues have been completed and both have completed 30 calendar days, 1 issue has completed 90 days.

[#] For the financial year 2020-21, all issues have completed 30 days and 5 issues have completed 180 calendar days.

Track record of past issues handled by the BRLMs

For details regarding the track record of the BRLMs, as specified in the SEBI circular dated January 10, 2012, bearing reference number CIR/MIRSD/1/2012, please see the websites of the BRLMs, as provided in the table below.

S. No.	Name of the BRLM	Website			
1.	Axis Capital Limited	www.axiscapital.co.in			
2.	IIFL Securities Limited	www.iiflcap.com			
3.	Edelweiss Financial Services Limited	www.edelweissfin.com			

Stock Market Data of Equity Shares

This being an initial public offer of Equity Shares of our Company, the Equity Shares are not listed on any stock exchange and accordingly, no stock market data is available for the Equity Shares.

Mechanism for Redressal of Investor Grievances

The Registrar Agreement provides for the retention of records with the Registrar to the Offer for a period of at least eight years from the date of listing and commencement of trading of the Equity Shares on the Stock Exchanges, to enable the investors to approach the Registrar to the Offer for redressal of their grievances.

In terms of SEBI circular SEBI/HO/CFD/DIL2/CIR/P/2018/22 dated February 15, 2018, SEBI circular SEBI/HO/CFD/DIL2/CIR/P/2021/2480/1/M dated March 16, 2021, as amended pursuant to SEBI circular SEBI/HO/CFD/DIL2/P/CIR/2021/570 dated June 2, 2021 and subject to applicable law, any ASBA Bidder whose Bid has not been considered for Allotment, due to failure on the part of any SCSB, shall have the option to seek redressal of the same by the concerned SCSB within three months of the date of listing of the Equity Shares. SCSBs are required to resolve these complaints within 15 days, failing which the concerned SCSB would have to pay interest at the rate of 15% per annum for any delay beyond this period of 15 days. Further, the investors shall be compensated by the SCSBs in accordance with SEBI circular SEBI/HO/CFD/DIL2/CIR/P/2021/2480/1/M dated March 16, 2021 in the events of delayed unblock for cancelled/withdrawn/deleted applications, blocking of multiple amounts for the same UPI application, blocking of more amount than the application amount, delayed unblocking of amounts for non-allotted/partially-allotted applications, for the stipulated period. In an event there is a delay in redressal of the investor grievance in relation to unblocking of amounts, the Book Running Lead Managers shall compensate the investors at the rate higher of ₹ 100 or 15% per annum of the application amount for the period of such delay.

All grievances in relation to the Bidding process may be addressed to the Registrar to the Offer with a copy to the relevant Designated Intermediary to whom the Bid cum Application Form was submitted. The Bidder should give full details such as name of the sole or first Bidder, Bid cum Application Form number, Bidder DP ID, Client ID, UPI ID, PAN, date of the submission of Bid cum Application Form, address of the Bidder, number of the Equity Shares applied for and the name and address of the Designated Intermediary where the Bid cum Application Form was submitted by the Bidder.

The Registrar to the Offer shall obtain the required information from the SCSBs and Sponsor Bank for addressing any clarifications or grievances of ASBA Bidders. Our Company, the BRLMs and the Registrar to the Offer accept no responsibility for errors, omissions, commission or any acts of SCSBs including any defaults in complying with its obligations under applicable SEBI ICDR Regulations. Investors can contact our Company Secretary and Compliance Officer or the Registrar to the Offer in case of any pre-Offer or post-Offer related problems such as non-receipt of letters of Allotment, non-credit of allotted Equity Shares in the respective beneficiary account, non-receipt of refund intimations and non-receipt of funds by electronic mode.

Anchor Investors are required to address all grievances in relation to the Offer to the BRLMs.

Further, the Bidder shall also enclose a copy of the Acknowledgment Slip duly received from the concerned Designated Intermediary in addition to the information mentioned herein.

Our Company does not have any group companies.

Our Company does not have any listed subsidiaries.

Disposal of Investor Grievances by our Company

Our Company will obtain authentication on the SCORES and shall comply with the SEBI circular (CIR/OIAE/1/2014) dated December 18, 2014 in relation to redressal of investor grievances through SCORES.

Our Company estimates that the average time required by our Company or the Registrar to the Offer or the SCSB in case of ASBA Bidders, for the redressal of routine investor grievances shall be 10 Working Days from the date of receipt of the

complaint. In case of non-routine complaints and complaints where external agencies are involved, our Company will seek to redress these complaints as expeditiously as possible.

Our Company and Subsidiary have not received any investor grievances in the last three Financial Years prior to the filing of this Draft Red Herring Prospectus. As at the date of this Draft Red Herring Prospectus there are no outstanding investor grievances.

Our Company has also appointed Thabraz Hushain W., Company Secretary of our Company, as the Compliance Officer for the Offer. For details, see "General Information" on page 65.

Our Company has constituted a Stakeholders' Relationship Committee comprising of Matthias Frenzel (*Chairman*), K.A. Joseph, Kazi Arif Uz Zaman and Sanjay Thapar as members. For details, see "*Our Management - Stakeholders' Relationship Committee*" on page 161.

SECTION VIII: OFFER INFORMATION

TERMS OF THE OFFER

The Equity Shares being offered and Allotted pursuant to the Offer shall be subject to the provisions of the Companies Act, SEBI ICDR Regulations, SCRA, SCRR, the MoA, AoA, Listing Regulations, the terms of the Red Herring Prospectus, the Prospectus, the abridged prospectus, Bid cum Application Form, the Revision Form, the CAN/Allotment Advice and other terms and conditions as may be incorporated in other documents/ certificates that may be executed in respect of the Offer. The Equity Shares shall also be subject to laws as applicable, guidelines, rules, notifications and regulations relating to the issue of capital and listing and trading of securities issued from time to time by SEBI, the Government of India, the Stock Exchanges, the RBI, RoC and/or other authorities, as in force on the date of the Offer and to the extent applicable or such other conditions as may be prescribed by the SEBI, the Government of India, the Stock Exchanges, the RoC and/or any other authorities while granting its approval for the Offer.

Ranking of the Equity Shares

The Allottees upon Allotment of Equity Shares under the Offer will be entitled to dividend and other corporate benefits, if any, declared by our Company after the date of Allotment. The Equity Shares transferred in the Offer shall be *pari passu* with the existing Equity Shares in all respects including dividends. For further details, see "Description of Equity Shares and Terms of Articles of Association" on page 320.

Mode of Payment of Dividend

Our Company shall pay dividends, if declared, to the Shareholders in accordance with the provisions of the Companies Act, the Memorandum and Articles of Association and provisions of the Listing Regulations and any other guidelines or directions which may be issued by the Government in this regard. Dividends, if any, declared by our Company after the date of Allotment (pursuant to the transfer of Equity Shares from the Offer for Sale), will be payable to the Bidders who have been Allotted Equity Shares in the Offer, for the entire year, in accordance with applicable laws. For further details, in relation to dividends, see "Dividend Policy" and "Description of Equity Shares and Terms of Articles of Association" on pages 173 and 320, respectively.

Face Value, Offer Price and Price Band

The face value of each Equity Share is ₹10 and the Offer Price at the lower end of the Price Band is ₹[•] per Equity Share and at the higher end of the Price Band is ₹[•] per Equity Share. The Anchor Investor Offer Price is ₹[•] per Equity Share.

The Price Band and the minimum Bid Lot size for the Offer will be decided by our Company and the Selling Shareholders in consultation with the BRLMs, and advertised in $[\bullet]$ editions of $[\bullet]$, an English national daily newspaper, $[\bullet]$ editions of $[\bullet]$, a Hindi national daily newspaper and regional edition of $[\bullet]$, a Kannada national daily newspaper, Kannada being the regional language of Karnataka, where our Registered and Corporate Office is located, each with wide circulation, at least two Working Days prior to the Bid/ Offer Opening Date and shall be made available to the Stock Exchanges for the purpose of uploading the same on their websites. The Price Band, along with the relevant financial ratios calculated at the Floor Price and at the Cap Price, shall be pre-filled in the Bid cum Application Forms available on the respective websites of the Stock Exchanges.

At any given point of time, there shall be only one denomination for the Equity Shares.

The Offer

The Offer comprises an Offer for Sale by the Selling Shareholders.

Expenses for the Offer shall be shared amongst our Company and the Selling Shareholders in the manner specified in "Objects of the Offer - Offer Expenses" on page 82.

Compliance with disclosure and accounting norms

Our Company shall comply with all disclosure and accounting norms as specified by SEBI from time to time.

Rights of the Equity Shareholders

Subject to applicable laws, rules, regulations and guidelines and the Articles of Association, our equity Shareholders shall have the following rights:

- Right to receive dividends, if declared;
- Right to attend general meetings and exercise voting rights, unless prohibited by law;
- Right to vote on a poll either in person or by proxy, in accordance with the provisions of the Companies Act;

- Right to receive offers for rights shares and be allotted bonus shares, if announced;
- Right to receive surplus on liquidation, subject to any statutory and preferential claim being satisfied;
- Right of free transferability, subject to applicable laws including any RBI rules and regulations; and
- Such other rights, as may be available to a shareholder of a listed public company under the Companies Act, the Listing Regulations and the Articles of Association of our Company.

For a detailed description of the main provisions of the Articles of Association of our Company relating to voting rights, dividend, forfeiture and lien, transfer, transmission and/or consolidation/splitting, see "Description of Equity Shares and Terms of Articles of Association" on page 320.

Allotment only in dematerialised form

Pursuant to Section 29 of the Companies Act, 2013 and the SEBI ICDR Regulations, the Equity Shares shall be Allotted only in dematerialised form. As per the SEBI ICDR Regulations, the trading of the Equity Shares shall only be in dematerialised form on the Stock Exchanges. In this context, our Company has entered into the following agreements with the respective Depositories and Registrar to the Offer:

- Tripartite agreement dated April 19, 2021 amongst our Company, NSDL and Registrar to the Offer; and
- Tripartite agreement dated March 16, 2021 amongst our Company, CDSL and Registrar to the Offer.

Market Lot and Trading Lot

Since trading of the Equity Shares is in dematerialised form, the tradable lot is one Equity Share. Allotment in the Offer will be in multiples of one Equity Share subject to a minimum Allotment of $[\bullet]$ Equity Shares.

Joint Holders

Subject to the provisions of the Articles of Association, where two or more persons are registered as the holders of the Equity Shares, they will be deemed to hold such Equity Shares as joint tenants with benefits of survivorship.

Nomination facility to investors

In accordance with Section 72 of the Companies Act, 2013, read with the Companies (Share Capital and Debentures) Rules, 2014, the sole Bidder, or the first Bidder along with other joint Bidders, may nominate any one person in whom, in the event of the death of sole Bidder or in case of joint Bidders, death of all the Bidders, as the case may be, the Equity Shares Allotted, if any, shall vest. A person, being a nominee, entitled to the Equity Shares by reason of the death of the original holder(s), shall be entitled to the same advantages to which he or she would be entitled if he or she were the registered holder of the Equity Share(s). Where the nominee is a minor, the holder(s) may make a nomination to appoint, in the prescribed manner, any person to become entitled to Equity Share(s) in the event of his or her death during the minority. A nomination shall stand rescinded upon a sale/transfer/alienation of Equity Share(s) by the person nominating. A buyer will be entitled to make a fresh nomination in the manner prescribed. Fresh nomination can be made only on the prescribed form available on request at our Registered and Corporate Office or to the registrar and transfer agents of our Company.

Any person who becomes a nominee by virtue of the provisions of Section 72 of the Companies Act, 2013 shall upon the production of such evidence as may be required by the Board, elect either:

- a) to register himself or herself as the holder of the Equity Shares; or
- b) to make such transfer of the Equity Shares, as the deceased holder could have made.

Further, the Board may at any time give notice requiring any nominee to choose either to be registered himself or herself or to transfer the Equity Shares, and if the notice is not complied with within a period of 90 days, the Board may thereafter withhold payment of all dividends, bonuses or other monies payable in respect of the Equity Shares, until the requirements of the notice have been complied with.

Since the Allotment of Equity Shares in the Offer will be made only in dematerialised mode, there is no need to make a separate nomination with our Company. Nominations registered with respective Depository Participant of the Bidder would prevail. If the Bidder wants to change the nomination, they are requested to inform their respective Depository Participant.

Our Company shall comply with such disclosure and accounting norms as may be specified by SEBI from time to time.

Bid/Offer Programme

BID/OFFER OPENS ON	$[ullet]^{(1)}$
BID/OFFER CLOSES ON	[•] ⁽²⁾⁽³⁾

- (1) Our Company and the Selling Shareholders in consultation with the BRLMs, may consider participation by Anchor Investors. The Anchor Investor Bid/Offer Period shall be one Working Day prior to the Bid/ Offer Opening Date in accordance with the SEBI ICDR Regulations.
- (2) Our Company and the Selling Shareholders and in consultation with the BRLMs may, consider closing the Bid/Offer Period for QIBs one day prior to the Bid/Offer Closing Date in accordance with the SEBI ICDR Regulations.
- (3) UPI mandate end time and date shall be at 12.00pm on [•].

An indicative timetable in respect of the Offer is set out below:

Event	Indicative Date
Finalisation of Basis of Allotment with the Designated Stock Exchange	On or about [●]
Initiation of refunds (if any, for Anchor Investors)/unblocking of funds from ASBA Account*	On or about [●]
Credit of Equity Shares to demat accounts of Allottees	On or about [●]
Commencement of trading of the Equity Shares on the Stock Exchanges	On or about [●]

In case of any delay in unblocking of amounts in the ASBA Accounts (including amounts blocked through the UPI Mechanism) for cancelled / withdrawn / deleted ASBA Forms, the Bidder shall be compensated at a uniform rate of ₹ 100 per day or 15% per annum of the Bid Amount, whichever is higher from the date on which the request for cancellation/withdrawal/deletion is placed in the Stock Exchanges bidding platform until the date on which the amounts are unblocked (ii) any blocking of multiple amounts for the same ASBA Form (for amounts blocked through the UPI Mechanism), the Bidder shall be compensated at a uniform rate ₹ 100 per day or 15% per annum of the total cumulative blocked amount except the original application amount, whichever is higher from the date on which such multiple amounts were blocked till the date of actual unblock; (iii) any blocking of amounts more than the Bid Amount, the Bidder shall be compensated at a uniform rate of ₹ 100 per day or 15% per annum of the difference in amount, whichever is higher from the date on which such excess amounts were blocked till the date of actual unblock; (iv) any delay in unblocking of non-allotted/partially allotted Bids, exceeding four Working Days from the Bid/Offer Closing Date, the Bidder shall be compensated at a uniform rate of ₹ 100 per day or 15% per annum of the Bid Amount, whichever is higher for the entire duration of delay exceeding four Working Days from the Bid/Offer Closing Date by the SCSB responsible for causing such delay in unblocking. The BRLMs shall, in their sole discretion, identify and fix the liability on such intermediary or entity responsible for such delay in unblocking. The post Offer BRLMs shall be liable for compensating the Bidder at a uniform rate of ₹100 per day or 15% per annum of the Bid Amount, whichever is higher from the date of receipt of the investor grievance until the date on which the blocked amounts are unblocked. The Bidder shall be compensated in the manner specified in the SEBI circular no. SEBI/HO/CFD/DIL1/CIR/P/2021/47 dated March 31, 2021 and SEBI circular no. SEBI/HO/CFD/DIL2/CIR/P/2021/2480/1/M dated March 16, 2021, as amended pursuant to SEBI circular no. SEBI/HO/CFD/DIL2/P/CIR/2021/570 dated June 2, 2021, which for the avoidance of doubt, shall be deemed to be incorporated in the deemed agreement of the Company with the SCSBs, to the extent applicable.

The above timetable, other than the Bid/Offer Closing Date, is indicative and does not constitute any obligation or liability on our Company, our Selling Shareholders or the BRLMs.

Whilst our Company shall ensure that all steps for the completion of the necessary formalities for the listing and the commencement of trading of the Equity Shares on the Stock Exchanges are taken within six Working Days of the Bid/Offer Closing Date, the timetable may be extended due to various factors, such as extension of the Bid/Offer Period by our Company and the Selling Shareholders in consultation with the BRLMs, revision of the Price Band or any delay in receiving the final listing and trading approval from the Stock Exchanges. The commencement of trading of the Equity Shares will be entirely at the discretion of the Stock Exchanges and in accordance with the applicable laws. Each Selling Shareholder confirms that it shall extend such reasonable support and co-operation required by our Company and the BRLMs for completion of the necessary formalities for listing and commencement of trading of the Equity Shares at the Stock Exchanges within six Working Days from the Bid/Offer Closing Date or such other period as may be prescribed by SEBI.

Submission of Bids (other than Bids from Anchor Investors):

Bid/Offer Period (except the Bid/Offer Closing Date)						
Submission and Revision in Bids Only between 10.00 a.m. and 5.00 p.m. (Indian Standard Time (" IST ")						
Bid/Offer Closing Date*						
Submission and Revision in Bids Only between 10.00 a.m. and 3.00 p.m. IST						

^{*} UPI mandate end time and date shall be at 12.00pm on [●]

On the Bid/ Offer Closing Date, the Bids shall be uploaded until:

- (i) 4.00 p.m. IST in case of Bids by QIBs and Non-Institutional Bidders, and
- (ii) until 5.00 p.m. IST or such extended time as permitted by the Stock Exchanges, in case of Bids by RIBs.

On Bid/Offer Closing Date, extension of time may be granted by Stock Exchanges only for uploading Bids received by Retail Individual Bidders, after taking into account the total number of Bids received and as reported by the BRLMs to the Stock Exchanges.

The Registrar to the Offer shall submit the details of cancelled/withdrawn/deleted applications to the SCSB's on daily basis within 60 minutes of the Bid closure time from the Bid/Offer Opening Date until the Bid/Offer Closing Date by obtaining the same from the Stock Exchanges. The SCSB's shall unblock such applications by the closing hours of the Working Day.

It is clarified that Bids not uploaded on the electronic bidding system or in respect of which the full Bid Amount is not blocked by SCSBs would be rejected.

Due to limitation of time available for uploading the Bids on the Bid/Offer Closing Date, Bidders are advised to submit their Bids one day prior to the Bid/Offer Closing Date. Any time mentioned in this Draft Red Herring Prospectus is IST. Bidders are cautioned that, in the event a large number of Bids are received on the Bid/Offer Closing Date, some Bids may not get uploaded due to lack of sufficient time. Such Bids that cannot be uploaded will not be considered for allocation under the Offer. Bids will be accepted only during Working Days during the Bid/ Offer Period.

None among our Company and the Selling Shareholders or any member of the Syndicate is liable for any failure in (i) uploading the Bids due to faults in any software/ hardware system or otherwise; and (ii) the blocking of Bid Amount in the ASBA Account on receipt of instructions from the Sponsor Bank on account of any errors, omissions or non-compliance by various parties involved in, or any other fault, malfunctioning or breakdown in, or otherwise, in the UPI Mechanism.

Our Company and the Selling Shareholders, in consultation with the BRLMs reserve the right to revise the Price Band during the Bid/Offer Period. The revision in the Price Band shall not exceed 20% on either side, i.e. the Floor Price can move up or down to the extent of 20% of the Floor Price and the Cap Price will be revised accordingly.

In case of revision in the Price Band, the Bid/Offer Period shall be extended for at least three additional Working Days after such revision, subject to the Bid/Offer Period not exceeding 10 Working Days. In cases of force majeure, banking strike or similar circumstances, our Company and the Selling Shareholders in consultation with the BRLMs, for reasons to be recorded in writing, extend the Bid/Offer Period for a minimum of three Working Days, subject to the Bid/Offer Period not exceeding 10 Working Days. Any revision in Price Band, and the revised Bid/Offer Period, if applicable, shall be widely disseminated by notification to the Stock Exchanges, by issuing a press release and also by indicating the change on the terminals of the Syndicate Members and by intimation to the Designated Intermediaries.

In case of discrepancy in data entered in the electronic book vis-vis data contained in the Bid cum Application Form for a particular Bidder, the details as per the Bid file received from the Stock Exchanges shall be taken as the final data for the purpose of Allotment.

Minimum Subscription

The requirement of minimum subscription is not applicable to the Offer in accordance with the SEBI ICDR Regulations. However, if our Company does not make the minimum Allotment as specified under terms of the Rule 19(2)(b) of the SCRR, including devolvement of Underwriters, if any, within 60 days from the date of Bid/ Offer Closing Date, the Selling Shareholders, to the extent applicable, and our Company shall forthwith refund the entire subscription amount received, in accordance with applicable law including the SEBI circular bearing no. SEBI/HO/CFD/DIL1/CIR/P/2021/47 dated March 31, 2021. If there is a delay beyond the prescribed time, the Selling Shareholders, to the extent applicable, and our Company shall pay interest prescribed under the applicable law.

Further, our Company and the Selling Shareholders shall ensure that the number of prospective Allottees to whom the Equity Shares will be Allotted shall not be less than 1,000 in compliance with Regulation 49(1) of SEBI ICDR Regulations, failing which, the entire application money shall be unblocked in the respective ASBA Accounts of the Bidders. In case of delay, if any, in unblocking the ASBA Accounts within such timeline as prescribed under applicable laws, our Company and the Selling Shareholders shall be liable to pay interest on the application money in accordance with applicable laws. In case of an under subscription in the Offer, the Equity Shares proposed for sale by each Selling Shareholder shall be in proportion to the Offered Shares by such Selling Shareholder.

The Selling Shareholders shall reimburse, in proportion to their respective Offered Shares, any expenses and interest incurred by our Company on behalf of the Selling Shareholders for any delays in making refunds as required under the Companies Act and any other applicable law, provided that the Selling Shareholders shall not be responsible or liable for payment of such expenses or interest, unless such delay is solely and directly attributable to an act or omission of the respective Selling Shareholder.

Arrangements for Disposal of Odd Lots

There are no arrangements for disposal of odd lots since our Equity Shares will be traded in dematerialised form only and market lot for our Equity Shares will be one Equity Share.

New Financial Instruments

Our Company is not issuing any new financial instruments through this Offer.

Restrictions, if any on Transfer and Transmission of Equity Shares

Except for lock-in of the pre-Offer capital of our Company, lock-in of our Promoters' minimum contribution under the SEBI ICDR Regulations and the Anchor Investor lock-in as provided in "Capital Structure" on page 72 and except as provided under the Articles of Association, there are no restrictions on transfer of the Equity Shares. Further, there are no restrictions on transmission of any shares of our Company and on their consolidation or splitting, except as provided in the Articles of Association. For details, see "Description of Equity Shares and Terms of Articles of Association" on page 320.

Withdrawal of the Offer

Our Company and the Selling Shareholders, in consultation with the BRLMs, reserve the right not to proceed with the Offer, after the Bid/ Offer Opening Date but before the Allotment. In such an event, our Company would issue a public notice in the newspapers in which the pre-Offer advertisements were published, within two days of the Bid/ Offer Closing Date or such other time as may be prescribed by SEBI, providing reasons for not proceeding with the Offer and inform the Stock Exchanges promptly on which the Equity Shares are proposed to be listed. The BRLMs, through the Registrar to the Offer, shall notify the SCSBs and the Sponsor Company, to unblock the bank accounts of the ASBA Bidders within one Working Day from the date of receipt of such notification and also inform the Bankers to the Offer to process refunds to the Anchor Investors, as the case may be.

If our Company and the Selling Shareholders, in consultation with the Book Running Lead Managers withdraws the Offer after the Bid/ Offer Closing Date and thereafter determines that it will proceed with an issue of the Equity Shares, our Company shall file a fresh draft red herring prospectus with SEBI. Notwithstanding the foregoing, this Offer is also subject to obtaining (i) the final listing and trading approvals of the Stock Exchanges, which our Company shall apply for after Allotment; and (ii) the final RoC approval of the Prospectus after it is filed with the RoC. If Allotment is not made within the prescribed time period under applicable law, the entire subscription amount received will be refunded/unblocked within the time prescribed under applicable law.

OFFER STRUCTURE

Initial public offer of up to $[\bullet]$ Equity Shares for cash at price of $[\bullet]$ per Equity Share aggregating up to $[\bullet]$ Equity Shareholders.

The face value of the Equity Shares is ₹10 each. The Offer is being made through the Book Building Process.

Particulars	QIBs ⁽¹⁾	Non-Institutional Bidders	Retail Individual Bidders
Number of Equity Shares available for Allotment or allocation*(2)	Not more than [●] Equity Shares	Shares available for	Not less than [•] Equity Shares available for allocation or Offer less allocation to QIB Bidders and Non-Institutional Bidders
size available for	Not more than 50% of the Offer being available for allocation to QIB Bidders. However, 5% of the Net QIB Portion will be available for allocation proportionately to Mutual Funds only. Mutual Funds participating in the Mutual Fund Portion will also be eligible for allocation in the remaining QIB Portion. The unsubscribed portion in the Mutual Fund Portion will be added to the Net QIB Portion	Offer or the Offer less allocation to QIB Bidders and	Not less than 35% of the Offer or the Offer less allocation to QIB Bidders and Non-Institutional Bidders
Basis of Allotment if respective category is oversubscribed*	Proportionate as follows: (a) up to [•] Equity Shares shall be available for allocation on a proportionate basis to Mutual Funds only; and (b) up to [•] Equity Shares shall be available for allocation on a proportionate basis to all QIBs, including Mutual Funds receiving allocation as per (a) above. Up to [•] Equity Shares may be allocated on a discretionary basis to Anchor Investors of which one-third shall be available for allocation to Mutual Funds only		The allotment to each Retail Individual Bidder shall not be less than the minimum Bid Lot, subject to availability of Equity Shares in the Retail Portion and the remaining available Equity Shares if any, shall be Allotted on a proportionate basis. For further details, see "Offer Procedure" on page 304.
Mode of Bid	Through ASBA Process only (except in case of Ar	chor Investors)	
Minimum Bid	Such number of Equity Shares in multiples of [●] Equity Shares such that the Bid Amount exceeds ₹ 200,000		[•] Equity Shares
Maximum Bid	Such number of Equity Shares in multiples of [•] Equity Shares not exceeding the size of the Offer, subject to applicable limits		Such number of Equity Shares in multiples of [●] Equity Shares so that the Bid Amount does not exceed ₹ 200,000
Mode of Allotment	Compulsorily in dematerialised form	<u> </u>	
Bid Lot	[•] Equity Shares and in multiples of [•] Equity Shares	hares thereafter	
Allotment Lot	[•] Equity Shares and in multiples of one Equity S	hare thereafter	
Trading Lot	One Equity Share		

Particulars	QIBs ⁽¹⁾	Non-Institutional Bidders	Retail Individual Bidders
Who can apply ⁽³⁾	Public financial institutions as specified in Section 2(72) of the Companies Act 2013, scheduled commercial banks, mutual funds registered with SEBI, FPIs (other than individuals, corporate bodies and family offices), VCFs, AIFs, FVCIs, state industrial development corporation, insurance company registered with IRDAI, provident fund with minimum corpus of ₹250 million, pension fund with minimum corpus of ₹250 million National Investment Fund set up by the Government, insurance funds set up and managed by army, navy or air force of the Union of India, insurance funds set up and managed by the Department of Posts, India and Systemically Important NBFCs.	Eligible NRIs on a non-repatriable basis, HUFs (in the name of Karta), companies, corporate bodies, scientific institutions, societies, trusts and FPIs who are individuals, corporate bodies and family offices	Eligible NRIs and HUFs (in the
Terms of Payment	In case of Anchor Investors: Full Bid Amount sh their Bids ⁽⁴⁾ In case of all other Bidders: Full Bid Amount s Bidder, or by the Sponsor Bank through the UPI submission of the ASBA Form	shall be blocked by the SCSBs	in the bank account of the ASBA

- * Assuming full subscription in the Offer
- Our Company and the Selling Shareholders in consultation with the BRLMs, may allocate up to 60% of the QIB Portion to Anchor Investors on a discretionary basis in accordance with the SEBI ICDR Regulations. One-third of the Anchor Investor Portion shall be reserved for domestic Mutual Funds, subject to valid Bids being received from domestic Mutual Funds at or above the Anchor Investor Allocation Price. In the event of undersubscription or non-Allotment in the Anchor Investor Portion, the balance Equity Shares in the Anchor Investor Portion shall be added to the Net QIB Portion. For details, see "Offer Structure" on page 304.
- (2) Subject to valid Bids being received at or above the Offer Price. This Offer is being made in accordance with Rule 19(2)(b) of the SCRR and Regulation 6(1) of the SEBI ICDR Regulations.
- (3) In case of joint Bids, the Bid cum Application Form should contain only the name of the first Bidder whose name should also appear as the first holder of the beneficiary account held in joint names. The signature of only such first Bidder would be required in the Bid cum Application Form and such first Bidder would be deemed to have signed on behalf of the joint holders.
- (4) Full Bid Amount shall be payable by the Anchor Investors at the time of submission of the Anchor Investor Application Forms provided that any difference between the Anchor Investor Allocation Price and the Anchor Investor Offer Price shall be payable by the Anchor Investor Pay-In Date as indicated in the CAN
- (5) The Bids by FPIs with certain structures as described under "Offer Procedure Bids by FPIs" on page 304 and having same PAN may be collated and identified as a single Bid in the Bidding process. The Equity Shares Allocated and Allotted to such successful Bidders (with same PAN) may be proportionately distributed. Bidders will be required to confirm and will be deemed to have represented to our Company, the Underwriters, their respective directors, officers, agents, affiliates and representatives that they are eligible under applicable law, rules, regulations, guidelines and approvals to acquire the Equity Shares.

Bidders will be required to confirm and will be deemed to have represented to our Company, the Selling Shareholder, the Underwriters, their respective directors, officers, agents, affiliates and representatives that they are eligible under applicable law, rules, regulations, guidelines and approvals to acquire the Equity Shares.

Subject to valid Bids being received at or above the Offer Price, under-subscription, if any, in any category except the QIB Portion, would be allowed to be met with spill over from any other category or combination of categories at the discretion of our Company and the Selling Shareholders, in consultation with the Book Running Lead Managers and the Designated Stock Exchange, on a proportionate basis.

OFFER PROCEDURE

All Bidders should read the General Information Document which highlights the key rules, processes and procedures applicable to public issues in general in accordance with the provisions of the Companies Act, the SCRA, the SCRA and the SEBI ICDR Regulations which is part of the abridged prospectus accompanying the Bid cum Application Form. The General Information Document is available on the websites of the Stock Exchanges and the BRLMs. Please refer to the relevant provisions of the General Information Document which are applicable to the Offer, including in relation to the process for Bids by Retail Individual Bidders through the UPI Mechanism.

Additionally, all Bidders may refer to the General Information Document for information in relation to (i) category of investors eligible to participate in the Offer; (ii) maximum and minimum Bid size; (iii) price discovery and allocation; (iv) payment instructions for ASBA Bidders/Applicants; (v) issuance of CAN and Allotment in the Offer; (vi) general instructions (limited to instructions for completing the Bid cum Application Form); (vii) submission of Bid cum Application Form; (viii) other instructions (limited to joint bids in cases of individual, multiple bids and instances when an application would be rejected on technical grounds); (ix) applicable provisions of the Companies Act, 2013 relating to punishment for fictitious applications; (x) mode of making refunds; (xi) Designated Date; (xii) disposal of applications; and (xiii) interest in case of delay in allotment or refund.

SEBI vide its circular no. SEBI/HO/CFD/DIL2/CIR/P/2018/138 dated November 1, 2018 read with its circular no. SEBI/HO/CFD/DIL2/CIR/P/2019/50 dated April 3, 2019, has introduced an alternate payment mechanism using Unified Payments Interface ("UPI") and consequent reduction in timelines for listing in a phased manner. From January 1, 2019, the UPI Mechanism for RIBs applying through Designated Intermediaries was made effective along with the existing process and existing timeline of T+6 days. ("UPI Phase I"). The UPI Phase I was effective until June 30, 2019.

With effect from July 1, 2019, SEBI vide its circular no. SEBI/HO/CFD/DIL2/CIR/P/2019/76 dated June 28, 2019, read with circular bearing number SEBI/HO/CFD/DIL2/CIR/P/2019/85 dated July 26, 2019 with respect to Bids by RIBs through Designated Intermediaries (other than SCSBs), the existing process of physical movement of forms from such Designated Intermediaries to SCSBs for blocking of funds has been discontinued and only the UPI Mechanism for such Bids with existing timeline of T+6 days was mandated for a period of three months or launch of five main board public issues, whichever is later ("UPI Phase II"). Subsequently, however, SEBI vide its circular no. SEBI/HO/CFD/DIL2/CIR/P/2020/50 dated March 30, 2020 extended the timeline for implementation of UPI Phase II until further notice. The final reduced timeline will be made effective using the UPI Mechanism for applications by RIBs ("UPI Phase III"), as may be prescribed by SEBI. The Offer will be undertaken pursuant to the processes and procedures under UPI Phase II, subject to any circulars, clarification or notification issued bv the SEBIfrom time to time. Further. **SEBI** vide its circular SEBI/HO/CFD/DIL2/CIR/P/2021/2480/1/M dated March 16, 2021, as amended pursuant to SEBI circular no. SEBI/HO/CFD/DIL2/P/CIR/2021/570 dated June 2, 2021, has introduced certain additional measures for streamlining the process of initial public offers and redressing investor grievances. This circular is effective for initial public offers opening on/or after May 1, 2021, except as amended pursuant to SEBI circular SEBI/HO/CFD/DIL2/P/CIR/2021/570 dated June 2, 2021, and the provisions of this circular, as amended, are deemed to form part of this Draft Red Herring Prospectus.

Our Company, the Selling Shareholders and the BRLMs do not accept any responsibility for the completeness and accuracy of the information stated in this section and are not liable for any amendment, modification or change in the applicable law which may occur after the date of this Draft Red Herring Prospectus. Bidders are advised to make their independent investigations and ensure that their Bids are submitted in accordance with applicable laws and do not exceed the investment limits or maximum number of the Equity Shares that can be held by them under applicable law or as specified in the Red Herring Prospectus and the Prospectus.

Further, our Company and the Members of the Syndicate are not liable for any adverse occurrences consequent to the implementation of the UPI Mechanism for application in the Offer.

Book Building Procedure

The Offer is being made in terms of Rule 19(2)(b) of the SCRR, through the Book Building Process in accordance with Regulation 6(1) of the SEBI ICDR Regulations wherein not more than 50% of the Offer shall be allocated on a proportionate basis to QIBs, provided that our Company and the Selling Shareholders in consultation with the BRLMs, allocate up to 60% of the QIB Portion to Anchor Investors on a discretionary basis in accordance with the SEBI ICDR Regulations, of which one-third shall be reserved for domestic Mutual Funds, subject to valid Bids being received from domestic Mutual Funds at or above the Anchor Investor Allocation Price. In the event of under-subscription, or non-allotment in the Anchor Investor Portion, the balance Equity Shares shall be added to the Net QIB Portion. Further, 5% of the Net QIB Portion shall be available for allocation on a proportionate basis only to Mutual Funds, and the remainder of the Net QIB Portion shall be available for allocation on a proportionate basis to all QIBs (other than Anchor Investors), including Mutual Funds, subject to valid Bids being received at or above the Offer Price. Further, not less than 15% of the Offer shall be available for allocation to Retail Individual Bidders in accordance with the SEBI ICDR Regulations, subject to valid Bids being received at or above the Offer Price.

Under-subscription, if any, in any category, except in the QIB Portion, would be allowed to be met with spill over from any other category or combination of categories of Bidders at the discretion of our Company and the Selling Shareholders in consultation with the BRLMs and the Designated Stock Exchange subject to receipt of valid Bids received at or above the Offer Price. Under-subscription, if any, in the QIB Portion, would not be allowed to be met with spill-over from any other category or a combination of categories.

The Equity Shares, on Allotment, shall be traded only in the dematerialised segment of the Stock Exchanges.

Investors should note that the Equity Shares will be Allotted to all successful Bidders only in dematerialised form. The Bid cum Application Forms which do not have the details of the Bidders' depository account, including DP ID, Client ID, PAN and UPI ID, for RIBs Bidding using the UPI Mechanism, shall be treated as incomplete and will be rejected. Bidders will not have the option of being Allotted Equity Shares in physical form. However, they may get the Equity Shares rematerialized subsequent to Allotment of the Equity Shares in the Offer, in compliance with Applicable Law.

Phased implementation of Unified Payments Interface

SEBI has issued the UPI Circulars in relation to streamlining the process of public issue of inter alia, equity shares. Pursuant to the UPI Circulars, the UPI Mechanism has been introduced in a phased manner as a payment mechanism (in addition to mechanism of blocking funds in the account maintained with SCSBs under ASBA) for applications by RIBs through Designated Intermediaries with the objective to reduce the time duration from public issue closure to listing from six Working Days to up to three Working Days. Considering the time required for making necessary changes to the systems and to ensure complete and smooth transition to the UPI payment mechanism, the UPI Circulars have introduced the UPI Mechanism in three phases in the following manner:

Phase I: This phase was applicable from January 1, 2019 until March 31, 2019 or floating of five main board public issues, whichever was later. Subsequently, the timeline for implementation of Phase I was extended until June 30, 2019. Under this phase, a RIB had the option to submit the ASBA Form with any of the Designated Intermediary and use his/her UPI ID for the purpose of blocking of funds. The time duration from public issue closure to listing continued to be six Working Days.

Phase II: This phase has become applicable from July 1, 2019 and was to initially continue for a period of three months or floating of five main board public issues, whichever is later. SEBI vide its circular no. SEBI/HO/CFD/DCR2/CIR/P/2019/133 dated November 8, 2019 has decided to extend the timeline for implementation of UPI Phase II until March 31, 2020. Subsequently, SEBI vide its circular no. SEBI/HO/CFD/DIL2/CIR/P/2020/50 dated March 30, 2020 extended the timeline for implementation of UPI Phase II until further notice. Under this phase, submission of the ASBA Form by RIBs through Designated Intermediaries (other than SCSBs) to SCSBs for blocking of funds has been discontinued and replaced by the UPI Mechanism. However, the time duration from public issue closure to listing continues to be six Working Days during this phase.

Phase III: The commencement period of Phase III is yet to be notified. In this phase, the time duration from public issue closure to listing would be reduced to three Working Days. Accordingly, upon commencement of Phase III, the reduced time duration shall be applicable for the Offer.

Pursuant to the UPI Circulars, SEBI has set out specific requirements for redressal of investor grievances for applications that have been made through the UPI Mechanism. The requirements of the UPI Circulars include, appointment of a nodal officer by the SCSB and submission of their details to SEBI, the requirement for SCSBs to send SMS alerts for the blocking and unblocking of UPI mandates, the requirement for the Registrar to submit details of cancelled, withdrawn or deleted applications, and the requirement for the bank accounts of unsuccessful Bidders to be unblocked no later than one day from the date on which the Basis of Allotment is finalised. Failure to unblock the accounts within the timeline would result in the SCSBs being penalised under the relevant securities law. Additionally, if there is any delay in the redressal of investors' complaints, the relevant SCSB as well as the post – Offer BRLM will be required to compensate the concerned investor.

For further details, refer to the "General Information Document" available on the websites of the Stock Exchanges and the BRLMs.

Bid cum Application Form

Copies of the Bid cum Application Form (other than for Anchor Investors) and the abridged prospectus will be available with the Designated Intermediaries at the Bidding Centres, and our Registered and Corporate Office. An electronic copy of the Bid cum Application Form will also be available for download on the websites of NSE (www.nseindia.com) and BSE (www.bseindia.com) at least one day prior to the Bid/ Offer Opening Date.

Copies of the Anchor Investor Application Form will be available at the office of the BRLMs.

All Bidders (other than Anchor Investors) shall mandatorily participate in the Offer only through the ASBA process. Anchor Investors are not permitted to participate in the Offer through the ASBA process. The RIBs can additionally Bid through the UPI Mechanism.

RIBs Bidding using the UPI Mechanism must provide the valid UPI ID in the relevant space provided in the Bid cum Application Form and the Bid cum Application Forms that do not contain the UPI ID are liable to be rejected.

ASBA Bidders (not using the UPI Mechanism) must provide bank account details and authorisation to block funds in their respective ASBA Accounts in the relevant space provided in the ASBA Form and the ASBA Forms that do not contain such details are liable to be rejected.

ASBA Bidders shall ensure that the Bids are made on ASBA Forms bearing the stamp of the Designated Intermediary, submitted at the Bidding Centres only (except in case of electronic ASBA Forms) and the ASBA Forms not bearing such specified stamp are liable to be rejected. RIBs using UPI Mechanism, may submit their ASBA Forms, including details of their UPI IDs, with the Syndicate, sub-Syndicate members, Registered Brokers, RTAs or CDPs. RIBs authorising an SCSB to block the Bid Amount in the ASBA Account may submit their ASBA Forms with the SCSBs (except RIBs using the UPI Mechanism). ASBA Bidders must ensure that the ASBA Account has sufficient credit balance such that an amount equivalent to the full Bid Amount can be blocked by the SCSB or the Sponsor Bank, as applicable at the time of submitting the Bid.

The prescribed colour of the Bid cum Application Form for the various categories is as follows:

Category	Colour of Bid cum Application
	Form*
Resident Indians, including resident QIBs, Non-Institutional Bidders, Retail Individual Bidders and	[•]
Eligible NRIs applying on a non-repatriation basis	
Eligible NRIs, FVCIs, FPIs and registered bilateral and multilateral institutions applying on a repatriation	[•]
basis	
Anchor Investors	[•]

^{*} Excluding electronic Bid cum Application Forms

Notes:

- (1) Electronic Bid cum Application forms and the abridged prospectus will also be available for download on the website of NSE (www.nseindia.com) and BSE (www.bseindia.com)
- (2) Bid cum Application Forms for Anchor Investors shall be available at the office of the BRLMs

In case of ASBA forms, the relevant Designated Intermediaries shall upload the relevant bid details in the electronic bidding system of the Stock Exchanges. For RIBs using UPI Mechanism, the Stock Exchanges shall share the Bid details (including UPI ID) with the Sponsor Bank on a continuous basis to enable the Sponsor Bank to initiate UPI Mandate Request to RIBs for blocking of funds. For ASBA Forms (other than RIBs using UPI Mechanism) Designated Intermediaries (other than SCSBs) shall submit/ deliver the ASBA Forms to the respective SCSB where the Bidder has an ASBA bank account and shall not submit it to any non-SCSB bank or any Escrow Collection Bank.

For ensuring timely information to investors, SCSBs shall send SMS alerts for mandate block and unblock including details specified in SEBI circular no. SEBI/HO/CFD/DIL2/CIR/P/2021/2480/1/M dated March 16, 2021, as amended pursuant to SEBI circular no. SEBI/HO/CFD/DIL2/P/CIR/2021/570 dated June 2, 2021.

The Sponsor Bank shall host a web portal for intermediaries (closed user group) from the date of Bid/ Offer Opening Date until the date of listing of the Equity Shares with details of statistics of mandate blocks/unblocks, performance of apps and UPI handles, down-time/network latency (if any) across intermediaries and any such processes having an impact/bearing on the Offer Bidding process.

Electronic registration of Bids

- a. The Designated Intermediary may register the Bids using the on-line facilities of the Stock Exchanges. The Designated Intermediaries can also set up facilities for off-line electronic registration of Bids, subject to the condition that they may subsequently upload the off-line data file into the on-line facilities for Book Building on a regular basis before the closure of the Offer.
- b. On the Bid/Offer Closing Date, the Designated Intermediaries may upload the Bids until such time as may be permitted by the Stock Exchanges and as disclosed in the Red Herring Prospectus.
- c. Only Bids that are uploaded on the Stock Exchanges Platform are considered for allocation/Allotment. The Designated Intermediaries are given until 1:00 pm on the next Working Day following the Bid/Offer Closing Date to modify select fields uploaded in the Stock Exchange Platform during the Bid/Offer Period after which the Stock Exchange(s) send the bid information to the Registrar to the Offer for further processing.

Participation by Promoters and members of the Promoter Group of our Company, the BRLMs and the Syndicate Members

The BRLMs and the Syndicate Members shall not be allowed to purchase Equity Shares in the Offer in any manner, except towards fulfilling their underwriting obligations. However, the associates and affiliates of the BRLMs and the Syndicate

Members may Bid for Equity Shares in the Offer, either in the QIB Portion or in the Non-Institutional Portion as may be applicable to such Bidders, where the allocation is on a proportionate basis and such subscription may be on their own account or on behalf of their clients. All categories of investors, including associates or affiliates of the BRLMs and Syndicate Members, shall be treated equally for the purpose of allocation to be made on a proportionate basis.

Neither (i) the BRLMs or any associates of the BRLMs (except Mutual Funds sponsored by entities which are associates of the BRLMs or insurance companies promoted by entities which are associate of BRLMs or AIFs sponsored by the entities which are associate of the BRLMs or FPIs (other than individuals, corporate bodies and family offices) sponsored by the entities which are associates of the BRLMs) nor (ii) any "person related to our Promoters/ Promoter Group" shall apply in the Offer under the Anchor Investor Portion.

For the purposes of this section, a QIB who has any of the following rights shall be deemed to be a "person related to our Promoters/ Promoter Group": (a) rights under a shareholders' agreement or voting agreement entered into with our Promoters or Promoter Group; (b) veto rights; or (c) right to appoint any nominee director on our Board.

Further, an Anchor Investor shall be deemed to be an associate of the BRLMs, if: (a) either of them controls, directly or indirectly through its subsidiary or holding company, not less than 15% of the voting rights in the other; or (b) either of them, directly or indirectly, by itself or in combination with other persons, exercises control over the other; or (c) there is a common director, excluding a nominee director, amongst the Anchor Investor and the BRLMs.

Our Promoters and members of our Promoter Group will not participate in the Offer, except in their capacity as Selling Shareholders tendering Equity Shares in the Offer for Sale.

Bids by Mutual Funds

With respect to Bids by Mutual Funds, a certified copy of their SEBI registration certificate must be lodged along with the Bid cum Application Form. Failing this, our Company and the Selling Shareholders in consultation with the BRLMs reserve the right to reject any Bid without assigning any reason thereof.

Bids made by asset management companies or custodians of Mutual Funds shall specifically state names of the concerned schemes for which such Bids are made.

In case of a Mutual Fund, a separate Bid can be made in respect of each scheme of the Mutual Fund registered with SEBI and such Bids in respect of more than one scheme of the Mutual Fund will not be treated as multiple Bids provided that the Bids clearly indicate the scheme concerned for which the Bid has been made.

No Mutual Fund scheme shall invest more than 10% of its NAV in equity shares or equity related instruments of any single company provided that the limit of 10% shall not be applicable for investments in case of index funds or sector or industry specific schemes. No Mutual Fund under all its schemes should own more than 10% of any company's paid-up share capital carrying voting rights.

Bids by Eligible NRIs

Eligible NRIs may obtain copies of Bid cum Application Form from the Designated Intermediaries. Only Bids accompanied by payment in Indian Rupees or freely convertible foreign exchange will be considered for Allotment. Eligible NRI Bidders bidding on a repatriation basis by using the Non-Resident Forms should authorise their respective SCSB (if they are Bidding directly through the SCSB) or confirm or accept the UPI Mandate Request (in case of Bidding through the UPI Mechanism) to block their Non- Resident External ("NRE") accounts, or Foreign Currency Non-Resident ("FCNR") Accounts, and eligible NRI Bidders bidding on a non-repatriation basis by using Resident Forms should authorise their respective SCSB (if they are Bidding directly through SCSB) or confirm or accept the UPI Mandate Request (in case of Bidding through the UPI Mechanism) to block their Non-Resident Ordinary ("NRO") accounts for the full Bid Amount, at the time of the submission of the Bid cum Application Form. NRIs applying in the Offer through the UPI Mechanism are advised to enquire with the relevant bank, whether their account is UPI linked, prior to submitting a Bid cum Application Form.

Eligible NRIs Bidding on non-repatriation basis are advised to use the Bid cum Application Form for residents ([•] in colour). Eligible NRIs Bidding on a repatriation basis are advised to use the Bid cum Application Form meant for Non-Residents ([•] in colour).

For details of investment by NRIs, see "Restrictions on Foreign Ownership of Indian Securities" on page 318. Participation of Eligible NRIs shall be subject to the FEMA Non-debt Instruments Rules.

Bids by HUFs

Bids by Hindu Undivided Families or HUFs, should be made in the individual name of the *Karta*. The Bidder/Applicant should specify that the Bid is being made in the name of the HUF in the Bid cum Application Form/Application Form as follows:

"Name of sole or first Bidder/Applicant: XYZ Hindu Undivided Family applying through XYZ, where XYZ is the name of the *Karta*". Bids/Applications by HUFs will be considered at par with Bids/Applications from individuals.

Bids by FPIs

In case of Bids made by FPIs, a certified copy of the certificate of registration issued under the SEBI FPI Regulations is required to be attached to the Bid cum Application Form, failing which our Company reserves the right to reject any Bid without assigning any reason.

To ensure compliance with the above requirement, SEBI, pursuant to its circular dated July 13, 2018, has directed that at the time of finalisation of the Basis of Allotment, the Registrar shall (i) use the PAN issued by the Income Tax Department of India for checking compliance for a single FPI; and (ii) obtain validation from Depositories for the FPIs who have invested in the Offer to ensure there is no breach of the investment limit, within the timelines for issue procedure, as prescribed by SEBI from time to time.

Bids by following FPIs, submitted with the same PAN but with different beneficiary account numbers, Client IDs and DP IDs shall not be treated as multiple Bids:

- FPIs which utilise the multi investment manager structure;
- Offshore derivative instruments which have obtained separate FPI registration for ODI and proprietary derivative investments;
- Sub funds or separate class of investors with segregated portfolio who obtain separate FPI registration;
- FPI registrations granted at investment strategy level/sub fund level where a collective investment scheme or fund has multiple investment strategies/sub-funds with identifiable differences and managed by a single investment manager;
- Multiple branches in different jurisdictions of foreign bank registered as FPIs;
- Government and Government related investors registered as Category 1 FPIs; and
- Entities registered as collective investment scheme having multiple share classes.

The Bids belonging to any of the above mentioned seven structures and having same PAN may be collated and identified as a single Bid in the Bidding process. The Equity Shares allotted in the Bid may be proportionately distributed to the applicant FPIs (with same PAN).

FPIs are permitted to participate in the Offer subject to compliance with conditions and restrictions which may be specified by the Government from time to time. In terms of the FEMA Non-debt Instruments Rules, for calculating the aggregate holding of FPIs in a company, holding of all registered FPIs shall be included.

Subject to compliance with all applicable Indian laws, rules, regulations, guidelines and approvals in terms of Regulation 21 of the SEBI FPI Regulations, an FPI, may issue, subscribe to or otherwise deal in offshore derivative instruments (as defined under the SEBI FPI Regulations as any instrument, by whatever name called, which is issued overseas by a FPI against securities held by it in India, as its underlying) directly or indirectly, only in the event (i) such offshore derivative instruments are issued only by persons registered as Category I FPIs; (ii) such offshore derivative instruments are issued only to persons eligible for registration as Category I FPIs; (iii) such offshore derivative instruments are issued after compliance with 'know your client' norms; and (iv) such other conditions as may be specified by SEBI from time to time.

An FPI issuing offshore derivate instruments is also required to ensure that any transfer of offshore derivative instruments issued by, or on behalf of it subject to, *inter alia*, the following conditions:

- (a) such offshore derivative instruments are transferred to persons subject to fulfilment of SEBI FPI Regulations; and
- (b) prior consent of the FPI is obtained for such transfer, except when the persons to whom the offshore derivative instruments are to be transferred are pre-approved by the FPI.

The FPIs who wish to participate in the Offer are advised to use the Bid cum Application Form for non-residents.

Further, Bids received from FPIs bearing the same PAN shall be treated as multiple Bids and are liable to be rejected, except for Bids from FPIs that utilize the multiple investment manager structure in accordance with the Operational Guidelines for FPIs and Designated Depository Participants issued to facilitate implementation of SEBI FPI Regulations (such structure referred to as "MIM Structure"), provided such Bids have been made with different beneficiary account numbers, Client IDs and DP IDs. Accordingly, it should be noted that multiple Bids received from FPIs, who do not utilize the MIM Structure, and bear the same PAN, are liable to be rejected. In order to ensure valid Bids, FPIs making multiple Bids using the same PAN,

and with different beneficiary account numbers, Client IDs and DP IDs, are required to provide a confirmation in the Bid cum Application Forms that the relevant FPIs making multiple Bids utilize the MIM Structure and indicate the names of their respective investment managers in such confirmations. In the absence of such confirmation from the relevant FPIs, such multiple Bids shall be rejected.

Please note that in terms of the General Information Document, the maximum Bid by any Bidder including QIB Bidder should not exceed the investment limits prescribed for them under applicable laws. Further, MIM Bids by an FPI Bidder utilising the MIM Structure shall be aggregated for determining the permissible maximum Bid. Further, please note that as disclosed in this Draft Red Herring Prospectus read with the General Information Document, Bid Cum Application Forms are liable to be rejected in the event that the Bid in the Bid cum Application Form "exceeds the Offer size and/or investment limit or maximum number of the Equity Shares that can be held under applicable laws or regulations or maximum amount permissible under applicable laws or regulations, or under the terms of the Red Herring Prospectus."

For example, an FPI must ensure that any Bid by a single FPI and/ or an investor group (which means the same multiple entities having common ownership directly or indirectly of more than 50% or common control) (collective, the "FPI Group") shall be below 10% of the total paid-up Equity Share capital of our Company on a fully diluted basis. Any Bids by FPIs and/ or the FPI Group (including but not limited to (a) FPIs Bidding through the MIM Structure; or (b) FPIs with separate registrations for offshore derivative instruments and proprietary derivative instruments) for 10% or more of our total paid-up post Offer Equity Share capital shall be liable to be rejected.

For details of investment by FPIs, see "Restrictions on Foreign Ownership of Indian Securities" on page 318. Participation of FPIs shall be subject to the FEMA Non-debt Instruments Rules.

All non-resident investors should note that refunds (in case of Anchor Investors), dividends and other distributions, if any, will be payable in Indian Rupees only and net of bank charges and commission.

Bids by SEBI registered VCFs, AIFs and FVCIs

The SEBI VCF Regulations and the SEBI FVCI Regulations prescribe, among other things, the investment restrictions on VCFs and FVCIs registered with SEBI. While the SEBI VCF Regulations have since been repealed, the funds registered as VCFs under the SEBI VCF Regulations continue to be regulated by such regulations until the existing fund or scheme managed by the fund is wound up. The holding in any company by any individual VCF or FVCIs registered with SEBI should not exceed 25% of the corpus of the VCF of FVCI. Further, VCFs and FVCIs can invest only up to 33.33% of the investible funds in various prescribed instruments, including in public offering.

Further, the SEBI AIF Regulations prescribe, among other things, the investment restrictions on AIFs. Category I and II AIFs cannot invest more than 25% of the investible funds in one investee company directly or through investment in the units of other AIFs. A Category III AIF cannot invest more than 10% of the investible funds in one investee company directly or through investment in the units of other AIFs. AIFs which are authorised under the fund documents to invest in units of AIFs are prohibited from offering their units for subscription to other AIFs. A VCF registered as a Category I AIF, as defined in the SEBI AIF Regulations, cannot invest more than one-third of its investible funds by way of subscription to an initial public offering of a venture capital undertaking. Additionally, the VCFs which have not re-registered as an AIF under the SEBI AIF Regulations shall continue to be regulated by the SEBI VCF Regulations until the existing fund or scheme managed by the fund is wound up.

All non-resident investors should note that refunds (in case of Anchor Investors), dividends and other distributions, if any, will be payable in Indian Rupees only and net of bank charges and commission.

Our Company or the BRLMs will not be responsible for loss, if any, incurred by the Bidder on account of conversion of foreign currency.

Bids by limited liability partnerships

In case of Bids made by limited liability partnerships registered under the Limited Liability Partnership Act, 2008, a certified copy of certificate of registration issued under the Limited Liability Partnership Act, 2008, must be attached to the Bid cum Application Form. Failing this, our Company and the Selling Shareholders in consultation with the BRLMs reserve the right to reject any Bid without assigning any reason thereof.

Bids by banking companies

In case of Bids made by banking companies registered with RBI, certified copies of: (i) the certificate of registration issued by RBI, and (ii) the approval of such banking company's investment committee are required to be attached to the Bid cum Application Form, failing which our Company and the Selling Shareholders in consultation with the BRLMs reserve the right to reject any Bid without assigning any reason.

Bids by SCSBs

SCSBs participating in the Offer are required to comply with applicable law, including the terms of the SEBI circulars (Nos. CIR/CFD/DIL/12/2012 and CIR/CFD/DIL/1/2013) dated September 13, 2012 and January 2, 2013. Such SCSBs are required to ensure that for making applications on their own account using ASBA, they should have a separate account in their own name with any other SEBI registered SCSBs. Further, such account shall be used solely for the purpose of making application in public issues and clear demarcated funds should be available in such account for such applications.

Bids by insurance companies

In case of Bids made by insurance companies registered with the IRDAI, a certified copy of certificate of registration issued by IRDAI must be attached to the Bid cum Application Form. Failing this, our Company and the Selling Shareholders in consultation with the BRLMs reserve the right to reject any Bid without assigning any reason thereof.

The exposure norms for insurers, prescribed under the Insurance Regulatory and Development Authority of India (Investment) Regulations, 2016, as amended, are broadly set forth below:

- equity shares of a company: the lower of 10%* of the outstanding equity shares (face value) or 10% of the respective fund in case of life insurer or 10% of investment assets in case of general insurer or reinsurer or health insurer;
- (b) the entire group of the investee company: not more than 15% of the respective fund in case of a life insurer or 15% of investment assets in case of a general insurer or reinsurer or health insurer or 15% of the investment assets in all companies belonging to the group, whichever is lower; and
- (c) the industry sector in which the investee company operates: not more than 15% of the fund of a life insurer or a general insurer or a reinsurer or health insurer or 15% of the investment asset, whichever is lower.

The maximum exposure limit, in the case of an investment in equity shares, cannot exceed the lower of an amount of 10% of the investment assets of a life insurer or general insurer and the amount calculated under (a), (b) and (c) above, as the case may be.

*The above limit of 10% shall stand substituted as 15% of outstanding equity shares (face value) for insurance companies with investment assets of $\angle 500,000$ million or more and 12% of outstanding equity shares (face value) for insurers with investment assets of $\angle 500,000$ million or more but less than $\angle 2,500,000$ million.

Insurance companies participating in the Offer shall comply with all applicable regulations, guidelines and circulars issued by IRDAI from time to time.

Bids by provident funds/pension funds

In case of Bids made by provident funds/pension funds, subject to applicable laws, with minimum corpus of ₹250 million, a certified copy of a certificate from a chartered accountant certifying the corpus of the provident fund/pension fund must be attached to the Bid cum Application Form. Failing this, our Company and the Selling Shareholders in consultation with the BRLMs reserve the right to reject any Bid, without assigning any reason thereof.

Bids under Power of Attorney

In case of Bids made pursuant to a power of attorney or by limited companies, corporate bodies, registered societies, Eligible FPIs, Mutual Funds, insurance companies, insurance funds set up by the army, navy or air force of the India, insurance funds set up by the Department of Posts, India or the National Investment Fund and provident funds with a minimum corpus of ₹250 million (subject to applicable law) and pension funds with a minimum corpus of ₹250 million, a certified copy of the power of attorney or the relevant resolution or authority, as the case may be, along with a certified copy of the memorandum of association and articles of association and/or bye laws must be lodged along with the Bid cum Application Form. Failing this, our Company and the Selling Shareholders in consultation with the BRLMs reserve the right to accept or reject any Bid in whole or in part, in either case, without assigning any reason thereof.

Our Company and the Selling Shareholders in consultation with the BRLMs in their absolute discretion, reserve the right to relax the above condition of simultaneous lodging of the power of attorney along with the Bid cum Application Form subject to the terms and conditions that our Company and the Selling Shareholders in consultation with the BRLMs may deem fit.

Bids by Systemically Important Non-Banking Financial Companies

In case of Bids made by Systemically Important NBFCs registered with RBI, certified copies of: (i) the certificate of registration issued by RBI, (ii) certified copy of its last audited financial statements on a standalone basis and a net worth certificate from its statutory auditor, and (iii) such other approval as may be required by the Systemically Important NBFCs, are required to be attached to the Bid cum Application Form. Failing this, our Company and the Selling Shareholders in consultation with the

BRLMs, reserve the right to reject any Bid without assigning any reason thereof. Systemically Important NBFCs participating in the Offer shall comply with all applicable regulations, guidelines and circulars issued by RBI from time to time.

The investment limit for Systemically Important NBFCs shall be as prescribed by RBI from time to time.

In accordance with existing regulations issued by the RBI, OCBs cannot participate in the Offer.

The above information is given for the benefit of the Bidders. Our Company, the Selling Shareholders and the BRLMs are not liable for any amendments or modification or changes in applicable laws or regulations, which may occur after the date of this Draft Red Herring Prospectus. Bidders are advised to make their independent investigations and ensure that any single Bid from them does not exceed the applicable investment limits or maximum number of the Equity Shares that can be held by them under applicable law or regulation or as specified in the Red Herring Prospectus and the Prospectus.

General Instructions

Do's:

- 1. Check if you are eligible to apply as per the terms of the Red Herring Prospectus and under applicable law, rules, regulations, guidelines and approvals. All Bidders (other than Anchor Investors) should submit their Bids through the ASBA process only;
- 2. Ensure that you have Bid within the Price Band;
- 3. Read all the instructions carefully and complete the Bid cum Application Form, as the case may be, in the prescribed form;
- 4. Ensure that you (other than in the case of Anchor Investors) have mentioned the correct ASBA Account number if you are not an RIB using the UPI Mechanism in the Bid cum Application Form and if you are an RIB using the UPI Mechanism ensure that you have mentioned the correct UPI ID (with maximum length of 45 characters including the handle), in the Bid cum Application Form;
- 5. RIBs using UPI Mechanism through the SCSBs and mobile applications shall ensure that the name of the bank appears in the list of SCSBs which are live on UPI, as displayed on the SEBI website. RIBs shall ensure that the name of the app and the UPI handle which is used for making the application appears in Annexure 'A' to the SEBI circular no. SEBI/HO/CFD/DIL2/COR/P/2019/85 dated July 26, 2019;
- 6. Ensure that your Bid cum Application Form bearing the stamp of a Designated Intermediary is submitted to the Designated Intermediary at the Bidding Centre (except in case of electronic Bids) within the prescribed time. Bidders (other than Anchor Investors) shall submit the Bid cum Application Form in the manner set out in the General Information Document;
- 7. Ensure that you have funds equal to the Bid Amount in the ASBA Account maintained with the SCSB, before submitting the ASBA Form to any of the Designated Intermediaries;
- 8. RIBs using UPI Mechanism, may submit their ASBA Forms with the Syndicate Members, Registered Brokers, RTAs or CDPs and should ensure that the ASBA Form contains the stamp of such Designated Intermediary;
- 9. Ensure that the signature of the First Bidder in case of joint Bids, is included in the Bid cum Application Forms. If the first Bidder is not the ASBA Account holder, ensure that the Bid cum Application Form is signed by the ASBA Account holder. Ensure that you have mentioned the correct bank account number in the Bid cum Application Form;
- 10. Ensure that you request for and receive a stamped acknowledgement counterfoil of the Bid cum Application Form for all your Bid options from the concerned Designated Intermediary, if applicable;
- 11. Ensure that the name(s) given in the Bid cum Application Form is/are exactly the same as the name(s) in which the beneficiary account is held with the Depository Participant. In case of joint Bids, the Bid cum Application Form should contain only the name of the First Bidder whose name should also appear as the first holder of the beneficiary account held in joint names. Ensure that the signature of the First Bidder is included in the Bid cum Application Forms;
- 12. RIBs Bidding in the Offer to ensure that they shall use only their own ASBA Account or only their own bank account linked UPI ID which is UPI 2.0 certified by NPCI (only for RIBs using the UPI Mechanism) to make an application in the Offer and not ASBA Account or bank account linked UPI ID of any third party;
- 13. Ensure that you submit the revised Bids to the same Designated Intermediary, through whom the original Bid was placed and obtain a revised acknowledgment;

- 14. Retail Individual Bidders not using the UPI Mechanism, should submit their Bid cum Application Form directly with SCSBs and/or the designated branches of SCSBs;
- 15. Ensure that you have correctly signed the authorisation/undertaking box in the Bid cum Application Form, or have otherwise provided an authorisation to the SCSB or Sponsor Bank, as applicable, via the electronic mode, for blocking funds in the ASBA Account equivalent to the Bid Amount mentioned in the Bid cum Application Form, as the case may be, at the time of submission of the Bid. In case of RIBs submitting their Bids and participating in the Offer through the UPI Mechanism, ensure that you authorise the UPI Mandate Request raised by the Sponsor Bank for blocking of funds equivalent to Bid Amount and subsequent debit of funds in case of Allotment;
- Except for Bids (i) on behalf of the Central or State Governments and the officials appointed by the courts, who, in terms of the SEBI circular no. MRD/DoP/Cir-20/2008 dated June 30, 2008, may be exempt from specifying their PAN for transacting in the securities market, (ii) submitted by investors who are exempt from the requirement of obtaining/specifying their PAN for transacting in the securities market, and (iii) Bids by persons resident in the state of Sikkim, who, in terms of a SEBI circular dated July 20, 2006, may be exempted from specifying their PAN for transacting in the securities market, all Bidders should mention their PAN allotted under the IT Act. The exemption for the Central or the State Government and officials appointed by the courts and for investors residing in the State of Sikkim is subject to (a) the Demographic Details received from the respective depositories confirming the exemption granted to the beneficiary owner by a suitable description in the PAN field and the beneficiary account remaining in "active status"; and (b) in the case of residents of Sikkim, the address as per the Demographic Details evidencing the same. All other applications in which PAN is not mentioned will be rejected:
- 17. Ensure that the Demographic Details are updated, true and correct in all respects;
- 18. Ensure that thumb impressions and signatures other than in the languages specified in the Eighth Schedule to the Constitution of India are attested by a Magistrate or a Notary Public or a Special Executive Magistrate under official seal:
- 19. Ensure that the category and the investor status is indicated in the Bid cum Application Form;
- 20. Ensure that in case of Bids under power of attorney or by limited companies, corporates, trust, etc., relevant documents are submitted;
- 21. Ensure that Bids submitted by any person resident outside India is in compliance with applicable foreign and Indian laws:
- 22. Since the Allotment will be in demat form only, ensure that the Bidder's depository account is active, the correct DP ID, Client ID, the PAN, UPI ID, if applicable, are mentioned in their Bid cum Application Form and that the name of the Bidder, the DP ID, Client ID, the PAN and UPI ID, if applicable, entered into the online IPO system of the Stock Exchanges by the relevant Designated Intermediary, as applicable, matches with the name, DP ID, Client ID, PAN and UPI ID, if applicable, available in the depository database;
- 23. Ensure that when applying in the Offer using UPI, the name of your SCSB appears in the list of SCSBs displayed on the SEBI website which are live on UPI. Further, also ensure that the name of the app and the UPI handle being used for making the application is also appearing in Annexure 'A' to the SEBI circular no. SEBI/HO/CFD/DIL2/CIR/P/2019/85 dated July 26, 2019;
- 24. RIBs who wish to revise their Bids using the UPI Mechanism, should submit the revised Bid with the Designated Intermediaries, pursuant to which RIBs should ensure acceptance of the UPI Mandate Request received from the Sponsor Bank to authorise blocking of funds equivalent to the revised Bid Amount in the RIB's ASBA Account;
- 25. Anchor Investors should submit the Anchor Investor Application Forms to the BRLMs;
- 26. Ensure that you have accepted the UPI Mandate Request received from the Sponsor Bank prior to 12:00 p.m. of the Working Day immediately after the Bid/ Offer Closing Date;
- 27. FPIs making MIM Bids using the same PAN, and different beneficiary account numbers, Client IDs and DP IDs, are required to submit a confirmation that their Bids are under the MIM structure and indicate the name of their investment managers in such confirmation which shall be submitted along with each of their Bid cum Application Forms. In the absence of such confirmation from the relevant FPIs, such MIM Bids shall be rejected;
- 28. RIBs shall ensure that details of the Bid are reviewed and verified by opening the attachment in the UPI Mandate Request and then proceed to authorise the UPI Mandate Request using his/her UPI PIN. Upon the authorisation of the mandate using his/her UPI PIN, an RIB may be deemed to have verified the attachment containing the application

- details of the RIB in the UPI Mandate Request and have agreed to block the entire Bid Amount and authorised the Sponsor Bank to block the Bid Amount mentioned in the Bid Cum Application Form; and
- 29. Ensure that while Bidding through a Designated Intermediary, the Bid cum Application Form (other than for Anchor Investors and RIBs bidding using the UPI Mechanism) is submitted to a Designated Intermediary in a Bidding Centre and that the SCSB where the ASBA Account, as specified in the ASBA Form, is maintained has named at least one branch at that location for the Designated Intermediary to deposit ASBA Forms (a list of such branches is available on the website of SEBI at www.sebi.gov.in).

The Bid cum Application Form is liable to be rejected if the above instructions, as applicable, are not complied with. Application made using incorrect UPI handle or using a bank account of an SCSB or SCSBs which is not mentioned in the Annexure 'A' to the SEBI circular no. SEBI/HO/CFD/DIL2/CIR/P/2019/85 dated July 26, 2019 is liable to be rejected.

Don'ts:

- 1. Do not Bid for lower than the minimum Bid size;
- 2. Do not Bid for a Bid Amount exceeding ₹200,000 (for Bids by Retail Individual Bidders);
- 3. Do not pay the Bid Amount in cheques, demand drafts or by cash, money order, postal order or by stock invest;
- 4. Do not send Bid cum Application Forms by post; instead submit the same to the Designated Intermediary only;
- 5. Do not Bid at Cut-off Price (for Bids by QIBs and Non-Institutional Bidders);
- 6. Do not instruct your respective banks to release the funds blocked in the ASBA Account under the ASBA process;
- 7. Do not submit the Bid for an amount more than funds available in your ASBA account.
- 8. Do not submit Bids on plain paper or on incomplete or illegible Bid cum Application Forms or on Bid cum Application Forms in a colour prescribed for another category of a Bidder;
- 9. In case of ASBA Bidders, do not submit more than one ASBA Forms per ASBA Account;
- 10. If you are a RIB and are using UPI mechanism, do not submit more than one ASBA Form for each UPI ID;
- 11. Anchor Investors should not Bid through the ASBA process;
- 12. Do not submit the ASBA Forms to any Designated Intermediary that is not authorised to collect the relevant ASBA Forms or to our Company;
- 13. Do not Bid on a Bid cum Application Form that does not have the stamp of the relevant Designated Intermediary;
- 14. Do not submit the General Index Register (GIR) number instead of the PAN;
- 15. Do not submit incorrect details of the DP ID, Client ID, PAN and UPI ID, if applicable, or provide details for a beneficiary account which is suspended or for which details cannot be verified by the Registrar to the Offer;
- 16. Do not submit a Bid in case you are not eligible to acquire Equity Shares under applicable law or your relevant constitutional documents or otherwise:
- 17. Do not Bid if you are not competent to contract under the Indian Contract Act, 1872 (other than minors having valid depository accounts as per Demographic Details provided by the depository);
- 18. Do not submit a Bid/revise a Bid Amount, with a price less than the Floor Price or higher than the Cap Price;
- 19. Do not submit a Bid using UPI ID, if you are not a RIB;
- 20. Do not Bid on another ASBA Form or the Anchor Investor Application Form, as the case may be, after you have submitted a Bid to any of the Designated Intermediaries;
- 21. Do not Bid for Equity Shares in excess of what is specified for each category;
- 22. Do not fill up the Bid cum Application Form such that the Equity Shares Bid for, exceeds the Offer size and/or investment limit or maximum number of the Equity Shares that can be held under applicable laws or regulations or maximum amount permissible under applicable laws or regulations, or under the terms of the Red Herring Prospectus;

- 23. Do not withdraw your Bid or lower the size of your Bid (in terms of quantity of the Equity Shares or the Bid Amount) at any stage, if you are a QIB or a Non-Institutional Bidder. Retail Individual Bidders can revise or withdraw their Bids on or before the Bid/Offer Closing Date;
- 24. Do not submit Bids to a Designated Intermediary at a location other than the Bidding Centres;
- 25. If you are an RIB which is submitting the ASBA Form with any of the Designated Intermediaries and using your UPI ID for the purpose of blocking of funds, do not use any third party bank account or third party linked bank account UPI ID;
- 26. Do not link the UPI ID with a bank account maintained with a bank that is not UPI 2.0 certified by the NPCI in case of Bids submitted by RIBs using the UPI Mechanism;
- 27. Do not submit more than one Bid cum Application Form for each UPI ID in case of RIBs Bidding using the UPI Mechanism;
- 28. Do not submit a Bid cum Application Form with a third-party UPI ID or using a third party bank account (in case of Bids submitted by Retail Individual Bidders using the UPI Mechanism);
- 29. RIBs Bidding through the UPI Mechanism using the incorrect UPI handle or using a bank account of an SCSB or bank which is not mentioned in the list provided on the SEBI website is liable to be rejected; and
- 30. Do not Bid if you are an OCB.

The Bid cum Application Form is liable to be rejected if the above instructions, as applicable, are not complied with.

Further, in case of any pre-Offer or post Offer related issues regarding share certificates/demat credit/refund orders/unblocking etc., investors can reach out to our Company Secretary and Compliance Officer. For details of our Company Secretary and Compliance Officer, see "General Information" on page 65.

For helpline details of the BRLMs pursuant to the SEBI/HO.CFD.DIL2/CIR/P/2021/2480/1/M dated March 16, 2021, see "General Information - Book Running Lead Managers" on page 66.

Further, in case of any pre-issue or post issue related issues regarding share certificates/demat credit/refund orders/unblocking etc., investors shall reach out the Company Secretary and Compliance Officer. For details of the Company Secretary and Compliance Officer, see "General Information" on page 65.

In case of any delay in unblocking of amounts in the ASBA Accounts (including amounts blocked through the UPI Mechanism) for cancelled / withdrawn / deleted ASBA Forms, the Bidder shall be compensated at a uniform rate of ₹ 100 per day or 15% per annum of the Bid Amount, whichever is higher from the date on which the request for cancellation/ withdrawal/ deletion is placed in the Stock Exchanges bidding platform until the date on which the amounts are unblocked (ii) any blocking of multiple amounts for the same ASBA Form (for amounts blocked through the UPI Mechanism), the Bidder shall be compensated at a uniform rate ₹ 100 per day or 15% per annum of the total cumulative blocked amount except the original application amount, whichever is higher from the date on which such multiple amounts were blocked till the date of actual unblock; (iii) any blocking of amounts more than the Bid Amount, the Bidder shall be compensated at a uniform rate of ₹ 100 per day or 15% per annum of the difference in amount, whichever is higher from the date on which such excess amounts were blocked till the date of actual unblock; (iv) any delay in unblocking of non-allotted/ partially allotted Bids, exceeding four Working Days from the Bid/Offer Closing Date, the Bidder shall be compensated at a uniform rate of ₹ 100 per day or 15% per annum of the Bid Amount, whichever is higher for the entire duration of delay exceeding four Working Days from the Bid/Offer Closing Date by the SCSB responsible for causing such delay in unblocking. The BRLMs shall, in their sole discretion, identify and fix the liability on such intermediary or entity responsible for such delay in unblocking. The post Offer BRLMs shall be liable for compensating the Bidder at a uniform rate of ₹100 per day or 15% per annum of the Bid Amount, whichever is higher from the date of receipt of the investor grievance until the date on which the blocked amounts are unblocked. The Bidder shall be compensated in the manner specified in the SEBI circular no. SEBI/HO/CFD/DIL1/CIR/P/2021/47 dated March 31, 2021 and SEBI circular no. SEBI/HO/CFD/DIL2/CIR/P/2021/2480/1/M dated March 16, 2021, as amended pursuant to SEBI circular no. SEBI/HO/CFD/DIL2/P/CIR/2021/570 dated June 2, 2021, which for the avoidance of doubt, shall be deemed to be incorporated in the deemed agreement of the Company with the SCSBs, to the extent applicable.

Further, Investors shall be entitled to compensation in the manner specified in the SEBI circular no. SEBI/HO/CFD/DIL2/CIR/P/2021/2480/1/M dated March 16, 2021 read with SEBI circular no. SEBI/HO/CFD/DIL1/CIR/P/2021/47 dated March 31, 2021 in case of delays in resolving investor grievances in relation to blocking/unblocking of funds.

Names of entities responsible for finalising the basis of allotment in a fair and proper manner

The authorised employees of the Designated Stock Exchange, along with the BRLMs and the Registrar, shall ensure that the Basis of Allotment is finalised in a fair and proper manner in accordance with the procedure specified in SEBI ICDR Regulations.

Method of allotment as may be prescribed by SEBI from time to time

Our Company will not make any allotment in excess of the Equity Shares through the Red Herring Prospectus and the Prospectus except in case of oversubscription for the purpose of rounding off to make allotment, in consultation with the Designated Stock Exchange.

The allotment of Equity Shares to applicants other than to the Retail Individual Bidders and Anchor Investors shall be on a proportionate basis within the respective investor categories and the number of securities allotted shall be rounded off to the nearest integer, subject to minimum allotment being equal to the minimum application size as determined and disclosed.

The allotment of Equity Shares to each Retail Individual Bidders shall not be less than the minimum bid lot, subject to the availability of shares in Retail Individual Bidders Portion, and the remaining available Equity Shares, if any, shall be allotted on a proportionate basis.

Payment into Escrow Account(s) for Anchor Investors

Our Company and the Selling Shareholders in consultation with the BRLMs, in their absolute discretion, will decide the list of Anchor Investors to whom the CAN will be sent, pursuant to which the details of the Equity Shares allocated to them in their respective names will be notified to such Anchor Investors. For Anchor Investors, the payment instruments for payment into the Escrow Account(s) should be drawn in favour of:

- (a) In case of resident Anchor Investors: "[●]"
- (b) In case of Non-Resident Anchor Investors: "[•]"

Anchor Investors should note that the escrow mechanism is not prescribed by SEBI and has been established as an arrangement between our Company, the Selling Shareholders and the Syndicate, the Escrow Collection Bank and the Registrar to the Offer to facilitate collections of Bid amounts from Anchor Investors.

Pre-Offer Advertisement

Subject to Section 30 of the Companies Act, 2013, our Company shall, after filing the Red Herring Prospectus with the RoC, publish a pre- Offer advertisement, in the form prescribed by the SEBI ICDR Regulations, in: (i) [●] editions of [●], an English national daily newspaper, [●] editions of [●], a Hindi national daily newspaper and regional edition of [●] a Kannada national daily newspaper, Kannada being the regional language of Karnataka, where our Registered and Corporate Office is located, each with wide circulation.

In the pre-Offer advertisement, we shall state the Bid/ Offer Opening Date and the Bid/ Offer Closing Date. This advertisement, subject to the provisions of Section 30 of the Companies Act, 2013, shall be in the format prescribed in Part A of Schedule X of the SEBI ICDR Regulations.

The above information is given for the benefit of the Bidders/applicants. Our Company, the Selling Shareholders and the members of the Syndicate are not liable for any amendments or modification or changes in applicable laws or regulations, which may occur after the date of this Draft Red Herring Prospectus. Bidders/applicants are advised to make their independent investigations and ensure that the number of Equity Shares Bid for do not exceed the prescribed limits under applicable laws or regulations.

Signing of the Underwriting Agreement and the RoC Filing

- (a) Our Company, the Selling Shareholders and the Underwriters intend to enter into an Underwriting Agreement on or immediately after the finalisation of the Offer Price but prior to the filing of Prospectus.
- (b) After signing the Underwriting Agreement, an updated Red Herring Prospectus will be filed with the RoC in accordance with applicable law, which then would be termed as the 'Prospectus'. The Prospectus will contain details of the Offer Price, the Anchor Investor Offer Price, Offer size, and underwriting arrangements and will be complete in all material respects.

Impersonation

Attention of the applicants is specifically drawn to the provisions of sub-section (1) of Section 38 of the Companies Act, which is reproduced below:

"Any person who:

- (a) makes or abets making of an application in a fictitious name to a company for acquiring, or subscribing for, its securities: or
- (b) makes or abets making of multiple applications to a company in different names or in different combinations of his name or surname for acquiring or subscribing for its securities; or
- (c) otherwise induces directly or indirectly a company to allot, or register any transfer of, securities to him, or to any other person in a fictitious name,

shall be liable for action under Section 447."

The liability prescribed under Section 447 of the Companies Act, for fraud involving an amount of at least ₹ 1 million or 1% of the turnover of our Company, whichever is lower, includes imprisonment for a term which shall not be less than six months extending up to 10 years and fine of an amount not less than the amount involved in the fraud, extending up to three times such amount (provided that where the fraud involves public interest, such term shall not be less than three years.) Further, where the fraud involves an amount less than ₹1 million or one per cent of the turnover of the company, whichever is lower, and does not involve public interest, any person guilty of such fraud shall be punishable with imprisonment for a term which may extend to five years or with fine which may extend to ₹5 million or with both.

Undertakings by our Company

Our Company undertakes the following:

- adequate arrangements shall be made to collect all Bid cum Application Forms submitted by Bidders (including Anchor Investor Application Form from Anchor Investors);
- the complaints received in respect of the Offer shall be attended to by our Company expeditiously and satisfactorily;
- all steps for completion of the necessary formalities for listing and commencement of trading at all the Stock Exchanges where the Equity Shares are proposed to be listed shall be taken within six Working Days of the Bid/Offer Closing Date or such other period as may be prescribed by the SEBI;
- if Allotment is not made within the prescribed time period under applicable law, the entire subscription amount received will be refunded/unblocked within the time prescribed under applicable law. If there is delay beyond the prescribed time, our Company shall pay interest prescribed under the Companies Act, 2013, the SEBI ICDR Regulations and applicable law for the delayed period;
- the funds required for making refunds (to the extent applicable) as per the mode(s) disclosed shall be made available to the Registrar to the Offer by our Company;
- where refunds (to the extent applicable) are made through electronic transfer of funds, a suitable communication shall be sent to the applicant within the time prescribed under applicable law, giving details of the bank where refunds shall be credited along with amount and expected date of electronic credit of refund;
- except for Equity Shares that may be allotted pursuant to the exercise of employee stock options granted under the ESOP 2021, no further issue of the Equity Shares shall be made until the Equity Shares offered through the Red Herring Prospectus are listed or until the Bid monies are unblocked in ASBA Account/refunded on account of non-listing, under-subscription, etc.;
- Our Company and the Selling Shareholders in consultation with the BRLMs, reserve the right not to proceed with the Offer, in whole or in part thereof, to the extent of the Offered Shares, after the Bid/ Offer Opening Date but before the Allotment. In such an event, our Company would issue a public notice in the newspapers in which the pre-Offer advertisements were published, within two days of the Bid/ Offer Closing Date or such other time as may be prescribed by SEBI, providing reasons for not proceeding with the Offer and inform the Stock Exchanges promptly on which the Equity Shares are proposed to be listed; and
- If our Company and the Selling Shareholders in consultation with the BRLMs withdraw the Offer after the Bid/ Offer Closing Date and thereafter determines that it will proceed with an issue of the Equity Shares, our Company shall file a fresh draft red herring prospectus with SEBI.

Undertakings by each of the Selling Shareholders

Each of the Selling Shareholders confirm and undertakes in respect of itself as a 'selling shareholder' and its respective portion of the Equity Shares offered by it in the Offer for Sale that:

- they are the legal and beneficial owner of the Offered Shares, and hold clear and marketable title to their respective portions of the Offered Shares, except for the Pledged Shares held by Evergraph. For details, see "Capital Structure Notes to the Capital Structure History of the Equity Share capital held by our Promoters Details of Promoter's contribution and lock-in" on page 75;
- the Equity Shares offered for sale by each of the Selling Shareholders in the Offer are eligible for being offered in the Offer for Sale in terms of Regulation 8 of the SEBI ICDR Regulations;
- except as set out in "Capital Structure" on page 72, the Equity Shares being offered for sale by the Selling Shareholders pursuant to the Offer are free and clear of any pre-emptive rights, liens, mortgages, charges, pledges or any other encumbrances and shall be in dematerialised form at the time of transfer, except for the Pledged Shares held by Evergraph. For details, see "Capital Structure Notes to the Capital Structure History of the Equity Share capital held by our Promoters Details of Promoter's contribution and lock-in" on page 75;
- it shall deposit its Equity Shares offered for sale in the Offer in an escrow demat in accordance with the share escrow agreement to be executed between the parties to such share escrow agreement;
- that it shall provide such reasonable assistance to our Company and the BRLMs in redressal of such investor grievances that pertain to the Equity Shares held by it and being offered pursuant to the Offer;
- it shall provide such reasonable cooperation to our Company in relation to the Equity Shares offered by it in the Offer for Sale for the completion of the necessary formalities for listing and commencement of trading at the Stock Exchanges; and
- it shall not have recourse to the proceeds of the Offer until final approval for trading of the Equity Shares from the Stock Exchanges has been received.

The decisions with respect to the Price Band, Offer Size, Offer Price (including the Anchor Investor Offer Price), allocation to Anchor Investors and the Bid/Offer Period will be taken by our Company and the Selling Shareholders in consultation with the BRLMs.

Utilisation of Offer Proceeds

Our Board of Directors certifies and declares that all monies received out of the Offer shall be credited/transferred to a separate bank account other than the bank account referred to in sub-section 3 of Section 40 of the Companies Act, 2013. Each of the Selling Shareholders, severally and not jointly, specifically undertake that all monies received out of the Offer shall be credited/transferred to a separate bank account other than the bank account referred to in sub-section (3) of Section 40 of the Companies Act.

RESTRICTIONS ON FOREIGN OWNERSHIP OF INDIAN SECURITIES

Foreign investment in Indian securities is regulated through the Industrial Policy, 1991 of the Government of India and FEMA. While the Industrial Policy, 1991 prescribes the limits and the conditions subject to which foreign investment can be made in different sectors of the Indian economy, FEMA regulates the precise manner in which such investment may be made. Under the Industrial Policy, unless specifically restricted, foreign investment is freely permitted in all sectors of the Indian economy up to any extent and without any prior approvals, but the foreign investor is required to follow certain prescribed procedures for making such investment. The RBI and the concerned ministries/departments are responsible for granting approval for foreign investment. The Government has from time to time made policy pronouncements on foreign direct investment ("FDI") through press notes and press releases. The DPIIT, issued the Consolidated FDI Policy Circular of 2020 ("FDI Policy"), which, with effect from October 15, 2020 consolidated and superseded all previous press notes, press releases, circulars and clarifications on FDI issued by DPIIT that were in force and effect as on October 15, 2020. The FDI Policy will be valid until the DPIIT issues an updated circular.

The transfer of shares between an Indian resident and a non-resident does not require the prior approval of the RBI, provided that (i) the activities of the investee company are under the automatic route under the FDI Policy and transfer does not attract the provisions of the Takeover Regulations; (ii) the non-resident shareholding is within the sectoral limits under the FDI policy; and (iii) the pricing is in accordance with the guidelines prescribed by the SEBI/RBI.

As per the existing policy of the Government of India, OCBs cannot participate in the Offer.

Foreign Exchange Laws

The foreign investment in our Company is governed by *inter alia* the FEMA, as amended, the FEMA Non-debt Instruments Rules, the FDI Policy issued and amended by way of press notes.

Our Company is engaged in the manufacturing of premium aesthetic products. Currently, foreign direct investment in the manufacturing sector is up to 100% under the automatic route. In terms of the FEMA Non-debt Instruments Rules, a person resident outside India may make investments into India, subject to certain terms and conditions, and provided that an entity of a country, which shares land border with India or the beneficial owner of an investment into India who is situated in or is a citizen of any such country, shall invest only with government approval.

Further, in accordance with Press Note No. 3 (2020 Series), dated April 17, 2020 issued by the DPIIT and the the Foreign Exchange Management (Non-debt Instruments) Amendment Rules, 2020 which came into effect from April 22, 2020, any investment, subscription, purchase or sale of equity instruments by entities of a country which shares land border with India or where the beneficial owner of an investment into India is situated in or is a citizen of any such country ("Restricted Investors"), will require prior approval of the Government of India, as prescribed in the FDI Policy and the FEMA Non-Debt Instruments Rules. Further, in the event of transfer of ownership of any existing or future foreign direct investment in an entity in India, directly or indirectly, resulting in the beneficial ownership falling within the aforesaid restriction/ purview, such subsequent change in the beneficial ownership will also require approval of the Government of India. Furthermore, on April 22, 2020, the Ministry of Finance, Government of India has also made a similar amendment to the FEMA Rules. Pursuant to the Foreign Exchange Management (Non-debt Instruments) (Fourth Amendment) Rules, 2020 issued on December 8, 2020, a multilateral bank or fund, of which India is a member, shall not be treated as an entity of a particular country nor shall any country be treated as the beneficial owner of the investments of such bank of fund in India. Each Bidder should seek independent legal advice about its ability to participate in the Offer. In the event such prior approval of the Government of India is required, and such approval has been obtained, the Bidder shall intimate our Company and the Registrar in writing about such approval along with a copy thereof within the Offer Period.

Investment by Eligible NRIs

In accordance with the FEMA Non-Debt Instruments Rules, the total holding by any individual NRI, on a repatriation basis, shall not exceed 5% of the total paid-up equity capital on a fully diluted basis or shall not exceed 5% of the paid-up value of each series of debentures or preference shares or share warrants issued by an Indian company and the total holdings of all NRIs and OCIs put together, on a repatriation or non-repatriation basis, shall not exceed 10% of the total paid-up equity capital on a fully diluted basis or shall not exceed 10% of the paid-up value of each series of debentures or preference shares or share warrant. Provided that the aggregate ceiling of 10% may be raised to 24% if a special resolution to that effect is passed by the general body of the Indian company.

Our Company has, pursuant to a Board resolution dated July 19, 2021 and Shareholders resolution dated July 22, 2021, increased the limit of investment of NRIs on a repatriation basis under Schedule III of the FEMA Non-Debt Instruments Rules to up to 24% of the paid-up equity share capital of our Company, provided that the shareholding of each NRI in our Company shall not exceed 5% of the equity share capital or such other limit as may be stipulated by the RBI.

Investment by FPIs

In terms of the SEBI FPI Regulations, the investment in Equity Shares by a single FPI or an investor group (which means multiple entities registered as FPIs and directly or indirectly having common ownership of more than 50% or common control) must be below 10% of our post-Offer equity share capital. Further, in terms of the FEMA Non-debt Instruments Rules, the total holding by each FPI or an investor group shall be below 10% of the total paid-up equity share capital of our Company and the total holdings of all FPIs put together can be up to the sectoral cap applicable to the sector in which our Company operates (i.e., up to 100%), as prescribed under the FEMA Non-debt Instruments Rules.

In case the total holding of an FPI increases beyond 10% of the total paid-up equity share capital, on a fully diluted basis or 10% or more of the paid-up value of any series of debentures or preference shares or share warrants issued that may be issued by our Company, the total investment made by the FPI will be re-classified as FDI subject to the conditions as specified by SEBI and the RBI in this regard and our Company and the investor will be required to comply with applicable reporting requirements.

The Equity Shares offered in the Offer have not been and will not be registered under the Securities Act or any state securities laws in the United States, and unless so registered, may not be offered or sold within the United States, except pursuant to an exemption from, or in a transaction not subject to, the registration requirements of the Securities Act and in accordance with any applicable U.S. state securities laws. Accordingly, the Equity Shares are being offered and sold outside the United States in 'offshore transactions' in reliance on Regulation S under the Securities Act and the applicable laws of the jurisdictions where such offers and sales are made.

The Equity Shares have not been and will not be registered, listed or otherwise qualified in any other jurisdiction outside India and may not be offered or sold, and Bids may not be made by persons in any such jurisdiction, except in compliance with the applicable laws of such jurisdiction.

The above information is given for the benefit of the Bidders. Our Company and the BRLMs are not liable for any amendments or modification or changes in applicable laws or regulations, which may occur after the date of this Draft Red Herring Prospectus. Bidders are advised to make their independent investigations and ensure that the number of Equity Shares Bid for do not exceed the applicable limits under laws or regulations.

SECTION IX: DESCRIPTION OF EQUITY SHARES AND TERMS OF ARTICLES OF ASSOCIATION

Capitalized terms used in this section have the meanings that have been given to such terms in the Articles of Association of our Company. Pursuant to Schedule I of the Companies Act, 2013 and the SEBI ICDR Regulations, the main provisions of the Articles of Association of our Company are detailed below.

The Articles of Association of our Company comprise of three parts, Part A, Part B and Part C which parts shall, unless the context otherwise requires, co-exist with each other. In case of any inconsistency, contradiction, conflict or overlap between Part A, Part B and Part C, the provisions of Part C shall, subject to applicable law, prevail and be applicable. In case of any inconsistency, contradiction, conflict or overlap between Part A and Part B, the provisions of Part B shall, subject to applicable law, prevail and be applicable. However, Part B and Part C shall automatically terminate and cease to have any force and effect from the date of listing of Equity Shares of our Company on a recognized stock exchange in India pursuant to an initial public offering of the Equity Shares of our Company without any further action, including any corporate action, by our Company or by the Shareholders. The Articles of Association have been approved by the Board and our Shareholders pursuant to their resolutions dated June 30, 2021 and July 1, 2021, respectively.

PART A

Authorised Share Capital

The authorised share capital of our Company shall be such amount, divided into such class(es), denomination(s) and number of Shares in our Company as stated in Clause V of the Memorandum of Association, with power to increase or reduce such capital from time to time and power to divide the Equity Shares in the capital for the time being into other classes and to attach thereto respectively such preferential, convertible, deferred, qualified, or other special rights, privileges, conditions or restrictions and to vary, modify or abrogate the same in such manner as may be determined by or in accordance with the Articles of Association of our Company, subject to the provisions of applicable law for the time being in force.

Alteration of Capital

Our Company may, by ordinary resolution, from time to time, alter the conditions of MoA as follows:

- Issue share warrants;
- b. Convert Equity Shares into stock;
- c. Reduce its Equity Share capital, its capital redemption reserve account, and any share premium account; and
- d. Buy back its Equity Shares

Further Issue of Shares

Subject to the provisions of the Companies Act, 2013, and these Articles, the shares in the capital of our Company for the time being shall be under the control of the Board who may issue, allot or otherwise dispose of the same or any of them to such persons, in such proportion and on such terms and conditions and either at a premium or at par or at a discount and at such time as they may from time to time think fit and with the sanction of our Company in the general meeting to give to any person the option or right to call for any shares either at par or premium during such time and for such consideration as the Board think fit.

Forfeiture and Lien

Our Company shall subject to applicable law have a first and paramount lien on every share / debenture (not being a fully paid share / debenture) registered in the name of each member (whether solely or jointly with others) and upon the proceeds of sale thereof for all moneys (whether presently payable or not) called, or payable at a fixed time, in respect of that share / debenture and no equitable interest in any share shall be created upon the footing and condition that this article will have full effect. Our Company may sell, in such manner as the Board thinks fit, any shares on which our Company has a lien: provided that no sale shall be made unless a sum in respect of which the lien exists in payable or until the expiration of 14 days' after a notice in writing stating and demanding payment of such part of the amount in respect of which the lien exists as is presently payable, has been given to the registered holder of the share or the person entitled thereto by reason of his death or insolvency.

Share Certificates

Every member of our Company shall be entitled, without payment to one or more certificates in marketable lots, for all the shares of each class or denomination registered in his name, or if the Directors approve, to several certificates, each for one or more of such shares and our Company shall complete and have ready for delivery such certificates, unless prohibited by any provision of law or any order of court, tribunal or other authority having jurisdiction, within two (2) months from the date of allotment, or within one (1) month of the receipt of application of registration of transfer, transmission, sub division,

consolidation or renewal of any of its shares as the case maybe. The provisions of the Companies Act, 2013, shall be complied with in the issue, reissue, renewal of share certificates and the format, sealing and signing of the certificates and records of the certificates issued shall be maintained in accordance with the said Companies Act, 2013.

Every certificate of shares shall be under the Seal of our Company and shall specify the shares to which it relates and the amount paid-up thereon.

If any certificate be worn out, defaced, mutilated or torn or if there be no further space on the back thereof for endorsement of transfer, then upon production and surrender thereof to our Company, a new certificate may be issued in lieu thereof, and if any certificate is lost or destroyed then upon proof thereof to the satisfaction of our Company and on execution of such indemnity as our Company deem adequate, being given, a new certificate in lieu thereof shall be given to the party entitled to such lost or destroyed certificate.

No fee shall be charged for sub-division and consolidation of share / debenture certificates and for sub-division of letters of allotment, split and consolidation.

Transfer of Shares

The instrument of transfer of any share shall be in writing and all the provisions of the Companies Act, 2013, shall be duly complied with in respect of all transfer of shares and registration thereof. Our Company shall use the form of transfer, as prescribed under the Companies Act, 2013, in all cases. In case of transfer of shares, where our Company has not issued any certificates and where the shares are held in dematerialized form, the provisions of the Depositories Act, 1996 shall apply. The Board may decline to recognize any instrument of transfer unless the instrument of transfer is in the form prescribed under the Companies Act, 2013, is in respect of only one class of shares and is accompanied by the certificate of shares to which it relates, and such other evidence as the Board may reasonably require to show the right of the transferor to make the transfer.

Transmission of shares

The executors or administrators or the holders of a succession certificate issued in respect of the shares of a deceased Member and not being one of several joint holders shall be the only person whom our Company shall recognize as having any title to the shares registered in the name of such Members and in case of the death of one or more of the joint holders of any registered share, the survivor or survivors shall be entitled to the title or interest in such shares but nothing herein contained shall be taken to release the estate of a deceased joint holder from any liability on shares held by him jointly with any other person. Before recognizing any legal representative or heir or a person otherwise claiming title to the shares our Company may require him to obtain a grant of probate or letters of administration or succession certificate or other legal representation as the case may be from a competent court, provided nevertheless that in any case where the Board in its absolute discretion think fit, it shall be lawful for the Board to dispense with production of the probate or letter of administration or a secession certificate or such other legal representation upon such terms as to indemnity or otherwise as the Board may consider desirable.

Any person becoming entitled to shares in consequence of the death, lunacy, bankruptcy or insolvency of any Members, or by any lawful means other than by a transfer in accordance with these Articles, may with the consent of the Board (which it shall not be under any obligation to give), upon producing such evidence as the Board thinks sufficient, that he sustains the character in respect of which he proposes to act under this Article, or of his title, elect to either be registered himself as holder of the shares or elect to have some person nominated by him and approved by the Board, registered as such holder or to make such transfer of the share as the deceased or insolvent member could have made. If the person so becoming entitled shall elect to be registered as holder of the share himself, he shall deliver or send to our Company a notice in writing signed by him stating that he so elects. Provided, nevertheless, if such person shall elect to have his nominee registered, he shall testify that election by executing in favour of his nominee an instrument of transfer in accordance with the provision herein contained and until he does so he shall not be freed from any liability in respect of the shares.

Borrowing Powers

The Board may, from time to time and at its discretion, raise or borrow or secure the payment of any sums or sum of money for the purposes of our Company in such manner and upon such terms and conditions in all respects as it thinks fit.

General Meetings

All General Meetings of our Company other than the Annual General Meeting shall be called an Extra-ordinary General Meeting. The notice of a General Meeting shall be given to the Members of our Company, legal representative of any deceased Shareholder or the assignee of an insolvent member of our Company the Directors of our Company and the auditors for the time being of our Company.

Meetings of Directors

The Board of Directors shall meet at least once in every three months with a maximum gap of 120 days between two meetings of the Board for the dispatch of business, adjourn and otherwise regulate its meetings and proceedings as it thinks fit in accordance with the Companies Act, 2013, provided that at least four such meetings shall be held in every year. Notice of at least seven days, in writing of every meeting of the Board shall be given to every Director and every alternate Director at his usual address whether in India or abroad.

The quorum for a meeting of the Board shall be one third of its total strength (any fraction contained in that one-third being rounded off as one) or two Directors whichever is higher and the participation of the Directors by video conferencing or by other audio visual means shall also be counted for the purposes of quorum. If within half an hour from the time appointed for a meeting of the Board, a quorum is not present, the meeting, shall stand adjourned to the same day in the next week at the same time and place or to such other day and at such other time and place as the Directors may determine.

Managing Directors

Subject to the provisions of Section 196, 197 and 203 of the Companies Act, 2013 and of the Articles of Association, the Board shall have the power to appoint from time to time any full time employee of our Company as managing director/ whole time director or executive director or manager of our Company.

Appointment of Directors

Subject to the applicable provisions of the Companies Act, 2013, the number of Directors of our Company shall not be less than 3 (three) and not more than 15 (fifteen). Our Company shall also comply with the provisions of the Companies (Appointment and Qualification of Directors) Rules, 2014 and the provisions of the Listing Regulations. The Board shall have an optimum combination of executive and Independent Directors with at least 1 (one) woman Director, as may be prescribed by law from time to time.

Votes of Members

On a show of hands every Member present in person and being a holder of Equity Shares shall have one vote and every person present either as a Proxy on behalf of a holder of Equity Shares or as a duly authorized representative of a body corporate being a holder of Equity Shares, if he is not entitled to vote in his own right, shall have one vote.

On a poll, the voting rights of holder of Equity Shares shall be in proportion to his share in the paid-up Equity Share capital of our Company. A Member may exercise his vote at a meeting by electronic means in accordance with the Companies Act, 2013, and shall vote only once.

A person becoming entitled to a share shall not before being registered as Member in respect of the share be entitled to exercise in respect thereof any right conferred by membership in relation to meeting of our Company.

No Member shall be entitled to exercise any voting rights either personally or by Proxy at any meeting of our Company in respect of any shares registered in his name on which any calls or other sums presently payable by him have not been paid or in regard to which our Company has exercised any right or lien.

Dividend

Our Company in General Meeting may declare the dividends, but no dividend shall exceed the amount recommended by the Board. The Board may from time to time pay to the Members such interim dividends of such amount on such class of shares and at such times as it may think fit.

All dividends shall be apportioned and paid proportionately to the amounts paid or credited as paid on the shares during any portion or portions of the period in respect of which the dividend is paid; but if any share is issued on terms providing that it shall rank for dividend as from a particular date such share shall rank for dividend accordingly.

No dividend shall bear interest against our Company.

Unpaid or Unclaimed Dividend

Any dividend remaining unpaid or unclaimed after having been declared shall be dealt in accordance with the provisions of the applicable law.

Where our Company has declared a dividend but which has not been paid or claimed within 30 days from the date of declaration to any shareholder entitled to the payment of the dividend, our Company shall within seven days from the date of expiry of the said period of 30 days, open a special account in that behalf in any scheduled bank and transfer to such account, the total amount of the dividend which remains unpaid or in relation to which no divided warrant has been posted.

Any money transferred to the said special account of our Company which remains unpaid or unclaimed for a period of seven years from the date of such transfer, shall be transferred by our Company to the fund known as "Investors Education and Protection Fund" established under the Companies Act, 2013.

No unclaimed or unpaid dividend shall be forfeited by the Board before the claim becomes barred by law and our Company shall comply with the provisions of the applicable laws in respect of such dividend.

Winding Up

Subject to the provisions of applicable law, the assets of our Company shall, on its winding up, be applied in satisfaction of its liabilities *pari passu* and, subject to such application, such assets shall be distributed among the Members according to their rights and interests in our Company.

Indemnity

Subject to the provisions the Companies Act, 2013, our Company shall indemnify every Director and Officer of our Company against any liability incurred by them in defending any proceedings, whether civil or criminal, in which judgment is given in their favour or in which they are acquitted or in which relief is granted to them by the court or the tribunal. However, such indemnification shall not apply in respect of any cost or loss or expenses to the extent it is finally judicially determined to have resulted from the negligence, willful misconduct or bad faith acts or omissions of such Director.

PART B

Part B of the AoA of our Company provides for the rights and obligations of the parties to the S.J.S. Shareholders' Agreement, as amended by the Waiver and Termination Agreement.

In case of inconsistency or contradiction, conflict or overlap between Part A and Part B, the provisions of Part B shall, subject to applicable law, prevail and be applicable. However, Part B shall automatically terminate and cease to have any force and effect from the date of listing of Equity Shares of our Company on a recognized stock exchange in India pursuant to the Offer and the provisions of Part A shall continue to be in effect and be in force, without any further corporate or other action, by our Company or by its Shareholders.

Part C

Part C of the AoA of our Company provides for certain actions in relation to the restricted account maintained by our Company with Kotak Mahindra Bank Limited in relation to the borrowing facility availed by Evergraph and the Pledged Shares held by Evergraph.

SECTION X: OTHER INFORMATION

MATERIAL CONTRACTS AND DOCUMENTS FOR INSPECTION

The copies of the following contracts which have been entered or are to be entered into by our Company (not being contracts entered into in the ordinary course of business carried on by our Company or contracts entered into more than two years before the date of this Draft Red Herring Prospectus) which are or may be deemed material will be attached to the copy of the Red Herring Prospectus which will be delivered to the RoC for filing. Copies of the contracts and also the documents for inspection referred to hereunder, may be inspected at the Registered and Corporate Office between 10 a.m. and 5 p.m. on all Working Days from date of the Red Herring Prospectus until the Bid/ Offer Closing Date.

a) Material Contracts for the Issue

- a) Offer Agreement dated July 27, 2021 between our Company, Selling Shareholders and the Book Running Lead Managers.
- b) Registrar Agreement dated July 23, 2021 between our Company, Selling Shareholders and the Registrar to the Offer.
- c) Cash Escrow and Sponsor Bank Agreement dated [●] between our Company, Selling Shareholders, the Registrar to the Offer, the Book Running Lead Managers, the Syndicate Members and the Bankers to the Offer.
- d) Syndicate Agreement dated [●] between our Company, Selling Shareholders, the Book Running Lead Managers, Syndicate Members and the Registrar to the Offer.
- e) Share Escrow Agreement dated [●] between our Company, Selling Shareholders and the Share Escrow Agent.
- f) Underwriting Agreement dated [•] between our Company, Selling Shareholders and the Underwriters.

b) Material Documents

- a) Deed of partnership dated June 10, 1987 executed between Sumathi Sivakumar, K.A. Joseph and V. Srinivasan, read with, *inter alia*, the deed of partnership dated April 1, 1992 executed between Sumathi Sivakumar, V. Srinivasan and K.A. Joseph, the deed of partnership dated April 1, 1993 executed between Sumathi Sivakumar, V. Srinivasan and K.A. Joseph, the deed of partnership dated November 10, 1993 executed between Sumathi Sivakumar, K.A. Joseph and V. Srinivasan, the revised deed of partnership dated February 1, 2005 executed between Sumathi Sivakumar, V. Srinivasan, K.A. Joseph, S. Sivakumar, Vishnu Sivakumar, Sharada Srinivasan and Daisy Joseph, and deed of co-partnery dated March 25, 2005 executed between Sumathi Sivakumar, V. Srinivasan, K.A. Joseph, S. Sivakumar, Vishnu Sivakumar, Sharada Srinivasan and Daisy Joseph.
- b) Certified copies of the updated Memorandum and Articles of Association of our Company as amended from time to time.
- c) Certificate of incorporation dated June 21, 2005 upon incorporation and a fresh certificate of incorporation dated June 4, 2021 consequent upon conversion to a public limited company.
- d) Resolution of the Board dated June 30, 2021, authorising the Offer and other related matters.
- e) Board resolution dated July 27, 2021 approving this Draft Red Herring Prospectus.
- f) Resolution of the board of directors of Evergraph dated July 2, 2021 approving the Offer and related matters.
- g) Consent letters of the Selling Shareholders, consenting to participate in the Offer for Sale.
- h) Copies of the annual reports of our Company for the Fiscals 2021, 2020 and 2019.
- i) Consent letter dated July 27, 2021 from our Statutory Auditors namely B S R & Co. LLP, Chartered Accountants, to include their name in this Draft Red Herring Prospectus as an "expert" as defined under Section 2(38) of the Companies Act, 2013, in respect of the examination report dated July 19, 2021 issued by it on our Restated Financial Information, assurance report dated July 19, 2021 on our Proforma Condensed Consolidated Financial Information and the statement of possible special tax benefits dated July 27, 2021 included in this Draft Red Herring Prospectus.
- j) The examination report of the Statutory Auditor dated July 19, 2021 on the Restated Financial Information.

- k) The assurance report of the Statutory Auditor dated July 19, 2021 on the Proforma Condensed Consolidated Financial Information.
- 1) The statement of possible special tax benefits dated July 27, 2021 from the Statutory Auditors.
- m) Consent letters of the Selling Shareholders, our Directors, our Company Secretary and Compliance Officer, the Book Running Lead Managers, the Syndicate Members, Legal Counsel to our Company as to Indian Law, Legal Counsel to the Selling Shareholders as to Indian Law, Legal Counsel to the Book Running Lead Managers as to Indian Law, Registrar to the Offer, Independent Chartered Accountant and Independent Chartered Engineer, Bankers to our Company, Escrow Collection Banks, Public Offer Banks, Refund Banks, Sponsor Bank, to act in their respective capacities.
- n) Report titled "Assessment of Select Aesthetic Components" issued in June 2021, issued by CRISIL Research.
- o) Consent letter dated July 8, 2021 of CRISIL Research in respect of the CRISIL Report.
- p) Consent letter dated July 20, 2021 from G. Shankar Rao, as chartered engineer to include his name as an "expert" as defined under Section 2(38) and other applicable provisions of the Companies Act, 2013 in his capacity as a 'chartered engineer', in respect of the certificate dated July 20, 2021 received from him.
- q) Shareholders' agreement dated July 2, 2015 executed between our Company, Evergraph and K.A. Joseph, as amended on September 21, 2015 and September 14, 2020.
- r) Waiver and Termination Agreement dated July 1, 2021, executed between our Company, Evergraph and K.A. Joseph.
- s) Letter agreement dated July 2, 2015 to record the mutual understanding between V. Srinivasan, S. Sivakumar, Daisy Joseph, K.A. Joseph, our Company and Evergraph, as amended by the waiver and termination letter dated July 6, 2021 entered into between Daisy Joseph, K.A. Joseph, Evergraph and our Company.
- t) Share purchase agreement dated March 11, 2021 and as amended on April 1, 2021 entered into among our Company, our Subsidiary, Rajiv Kothari, Umesh Kothari and Exotech Exports and Investments Private Limited.
- u) SJS Enterprises Employee Stock Option Plan 2021.
- v) Due diligence certificate dated July 27, 2021 addressed to SEBI from the Book Running Lead Managers.
- w) In principle listing approvals dated [●] and [●], issued by BSE and NSE, respectively.
- x) SEBI observation letter dated $[\bullet]$.
- y) Tripartite agreement between our Company, CDSL and the Registrar to the Offer dated March 16, 2021.
- z) Tripartite agreement between our Company, NSDL and the Registrar to the Offer dated April 19, 2021.

Any of the contracts or documents mentioned in this Draft Red Herring Prospectus may be amended or modified at any time if so required in the interest of our Company or if required by the other parties, without reference to our Shareholders, subject to compliance with the provisions contained in the Companies Act and other relevant statutes.

We hereby certify and declare that all relevant provisions of the Companies Act and the rules, guidelines/regulations issued by the Government of India or the guidelines/regulations issued by the SEBI, established under Section 3 of the SEBI Act, as the case may be, have been complied with and no statement made in this Draft Red Herring Prospectus is contrary to the provisions of the Companies Act, the SCRA, the SCRR, the SEBI Act or rules made or guidelines or regulations issued thereunder, as the case may be. We further certify that all statements in this Draft Red Herring Prospectus are true and correct.

SIGNED BY THE DIRECTOR OF OUR COMPANY

Ramesh Chandra Jain

Chairman and Non-Executive Independent Director

Date: July 27, 2021

Place: Gurugram

We hereby certify and declare that all relevant provisions of the Companies Act and the rules, guidelines/regulations issued by the Government of India or the guidelines/regulations issued by the SEBI, established under Section 3 of the SEBI Act, as the case may be, have been complied with and no statement made in this Draft Red Herring Prospectus is contrary to the provisions of the Companies Act, the SCRA, the SCRR, the SEBI Act or rules made or guidelines or regulations issued thereunder, as the case may be. We further certify that all statements in this Draft Red Herring Prospectus are true and correct.

SIGNED BY THE DIRECTOR OF OUR COMPANY

·____

K.A. Joseph *Managing Director*

Date: July 27, 2021

Place: Bengaluru

We hereby certify and declare that all relevant provisions of the Companies Act and the rules, guidelines/regulations issued by the Government of India or the guidelines/regulations issued by the SEBI, established under Section 3 of the SEBI Act, as the case may be, have been complied with and no statement made in this Draft Red Herring Prospectus is contrary to the provisions of the Companies Act, the SCRA, the SCRR, the SEBI Act or rules made or guidelines or regulations issued thereunder, as the case may be. We further certify that all statements in this Draft Red Herring Prospectus are true and correct.

SIGNED BY THE DIRECTOR OF OUR COMPANY

Sanjay Thapar Executive Director

Date: July 27, 2021

Place: Pune

We hereby certify and declare that all relevant provisions of the Companies Act and the rules, guidelines/regulations issued by the Government of India or the guidelines/regulations issued by the SEBI, established under Section 3 of the SEBI Act, as the case may be, have been complied with and no statement made in this Draft Red Herring Prospectus is contrary to the provisions of the Companies Act, the SCRA, the SCRR, the SEBI Act or rules made or guidelines or regulations issued thereunder, as the case may be. We further certify that all statements in this Draft Red Herring Prospectus are true and correct.

SIGNED BY THE DIRECTOR OF OUR COMPANY

Kevin K. Joseph *Executive Director*

Date: July 27, 2021

Place: Bengaluru

We hereby certify and declare that all relevant provisions of the Companies Act and the rules, guidelines/regulations issued by the Government of India or the guidelines/regulations issued by the SEBI, established under Section 3 of the SEBI Act, as the case may be, have been complied with and no statement made in this Draft Red Herring Prospectus is contrary to the provisions of the Companies Act, the SCRA, the SCRR, the SEBI Act or rules made or guidelines or regulations issued thereunder, as the case may be. We further certify that all statements in this Draft Red Herring Prospectus are true and correct.

SIGNED BY THE DIRECTOR OF OUR COMPANY

Kazi Arif Uz Zaman Nominee Director

Date: July 27, 2021

Place: Bengaluru

We hereby certify and declare that all relevant provisions of the Companies Act and the rules, guidelines/regulations issued by the Government of India or the guidelines/regulations issued by the SEBI, established under Section 3 of the SEBI Act, as the case may be, have been complied with and no statement made in this Draft Red Herring Prospectus is contrary to the provisions of the Companies Act, the SCRA, the SCRR, the SEBI Act or rules made or guidelines or regulations issued thereunder, as the case may be. We further certify that all statements in this Draft Red Herring Prospectus are true and correct.

SIGNED BY THE DIRECTOR OF OUR COMPANY

Vishal Sharma Nominee Director

Date: July 27, 2021

Place: Gurugram

We hereby certify and declare that all relevant provisions of the Companies Act and the rules, guidelines/regulations issued by the Government of India or the guidelines/regulations issued by the SEBI, established under Section 3 of the SEBI Act, as the case may be, have been complied with and no statement made in this Draft Red Herring Prospectus is contrary to the provisions of the Companies Act, the SCRA, the SCRR, the SEBI Act or rules made or guidelines or regulations issued thereunder, as the case may be. We further certify that all statements in this Draft Red Herring Prospectus are true and correct.

SIGNED BY THE DIRECTOR OF OUR COMPANY

Veni Thapar

Non-Executive Independent Director

Date: July 27, 2021

Place: New Delhi

We hereby certify and declare that all relevant provisions of the Companies Act and the rules, guidelines/regulations issued by the Government of India or the guidelines/regulations issued by the SEBI, established under Section 3 of the SEBI Act, as the case may be, have been complied with and no statement made in this Draft Red Herring Prospectus is contrary to the provisions of the Companies Act, the SCRA, the SCRR, the SEBI Act or rules made or guidelines or regulations issued thereunder, as the case may be. We further certify that all statements in this Draft Red Herring Prospectus are true and correct.

SIGNED BY THE DIRECTOR OF OUR COMPANY

Matthias Frenzel

Non-Executive Independent Director

Date: July 27, 2021

Place: Kode - Sweden

We hereby certify and declare that all relevant provisions of the Companies Act and the rules, guidelines/regulations issued by the Government of India or the guidelines/regulations issued by the SEBI, established under Section 3 of the SEBI Act, as the case may be, have been complied with and no statement made in this Draft Red Herring Prospectus is contrary to the provisions of the Companies Act, the SCRA, the SCRR, the SEBI Act or rules made or guidelines or regulations issued thereunder, as the case may be. We further certify that all statements in this Draft Red Herring Prospectus are true and correct.

SIGNED BY THE CHIEF FINANCIAL OFFICER OF OUR COMPANY

Amit Kuman Cana

Amit Kumar Garg Chief Financial Officer

Date: July 27, 2021

Place: New Delhi

K.A. Joseph, confirms and certifies that all statements and undertakings specifically made or confirmed by him in this Draft Red Herring Prospectus about or in relation to himself, as a Selling Shareholder and his portion of the Offered Shares, are true and correct. K.A. Joseph assumes no responsibility as a Selling Shareholder, for any other statements, including, any of the statements made or confirmed by or relating to the Company or any other person(s) in this Draft Red Herring Prospectus.

N Y A Y 1

Name: K.A. Joseph

Place: Bengaluru

Date: July 27, 2021

Evergraph Holdings Pte. Ltd., acting through the undersigned, confirms and certifies that all statements and undertakings specifically made or confirmed by it in this Draft Red Herring Prospectus about or in relation to itself, as a Selling Shareholder and its portion of the Offered Shares, are true and correct. Evergraph Holdings assumes no responsibility as a Selling Shareholder, for any other statements, including, any of the statements made or confirmed by or relating to the Company or any other person(s) in this Draft Red Herring Prospectus.

Name: Amit Manocha

Designation: Director

Place: Singapore

Date: July 27, 2021